DICOM

Conformance Statement

BV Family software R1.7 - system R1.2 with integrated VF Surgical Workstation R6.3









Issued by:

Philips Medical Systems Nederland B.V. HI_PII_Interoperability Competence Center

Building QV-248 P.O. Box 10.000 5680 DA Best The Netherlands

email: mailto:dicom@philips.com
Internet: http://www.medical.philips.com/

Document Number: XPB 031-080349.02

Date: 5 June 2008

1. DICOM CONFORMANCE STATEMENT OVERVIEW

The BV Family software R1.7 - system R1.2 with integrated VF Surgical Workstation R6.3, later referred to as BV Family, is a mobile surgical X-ray image generating system. Members of the BV family product line are: BV Endura, BV Libra, and BV Pulsera.

The BV Family implements a worklist management function to communicate with a RIS/HIS, an export function to transfer image data from the local system to a remote system, and a print function to print image data from the local system.

The integrated surgical workstation offers an additional viewing function for images from the local system, images retrieved from remote systems, and images read from CD, DVD or USB media.

Viewed images can be written to CD, DVD or media.

Thus the BV Family provides the following DICOM data exchange features:

- Print images from the local database on a DICOM printer (Standard DICOM package).
- Export images from the local database to a remote database (Standard DICOM package).
- Automatically send a storage commitment request (Advanced DICOM package).
- Query an information system for a modality worklist (Advanced DICOM package).
- Send Modality Performed Procedure Step details to an information system (Advanced DICOM package).
- Query and Retrieve images from a remote database (Surgical Workstation).
- Read and Write DICOM media (VF Surgical Workstation).

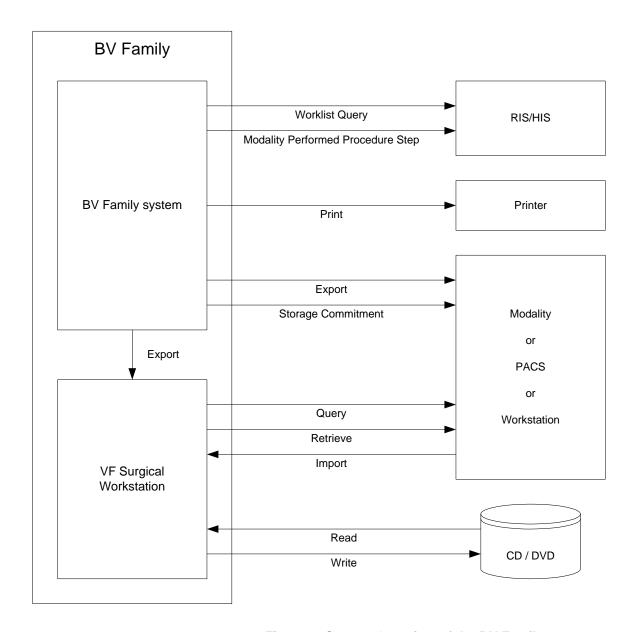


Figure 1: System Overview of the BV Family

Table 1 provides an overview of all network services as provided by the BV Family.

Table 1: Network Services

SOP Class		User of Service	Provider of Service
Name	UID	(SCU)	(SCP)
	Transfer		
Computed Radiography Image Storage	1.2.840.10008.5.1.4.1.1.1	No	Yes
Digital Mammography X-Ray Image Storage - Presentation SOP	1.2.840.10008.5.1.4.1.1.1.2	No	Yes
Digital Mammography X-Ray Image Storage - Processing SOP	1.2.840.10008.5.1.4.1.1.2.1	No	Yes
Digital X-Ray Image Storage – for Presentation	1.2.840.10008.5.1.4.1.1.1.1	No	Yes
CT Image Storage	1.2.840.10008.5.1.4.1.1.2	No	Yes

SOP Class			Provider	
Name	UID	of Service (SCU)	of Service (SCP)	
Ultrasound Multi-frame Image Storage	1.2.840.10008.5.1.4.1.1.3.1	No	Yes	
MR Image Storage	1.2.840.10008.5.1.4.1.1.4	No	Yes	
Ultrasound Image Storage	1.2.840.10008.5.1.4.1.1.6.1	No	Yes	
Secondary Capture Image Storage	1.2.840.10008.5.1.4.1.1.7	Yes	Yes	
Grayscale Softcopy Presentation State Storage	1.2.840.10008.5.1.4.1.1.11.1	No	Yes	
X-Ray Angiographic Image Storage	1.2.840.10008.5.1.4.1.1.12.1	Yes	Yes	
X-Ray Radiofluoroscopic Image Storage	1.2.840.10008.5.1.4.1.1.12.2	No	Yes	
X-Ray Specialization	1.3.46.670589.2.3.1.1	No	Yes	
Stack of X-Ray	1.3.46.670589.2.4.1.1	No	Yes	
Volume	1.3.46.670589.5.0.1.1	No	Yes	
3D Volume Object	1.3.46.670589.5.0.2.1	No	Yes	
Surface	1.3.46.670589.5.0.3.1	No	Yes	
Cardio	1.3.46.670589.5.0.8.1	No	Yes	
CT Synthetic Image	1.3.46.670589.5.0.9	No	Yes	
MR Synthetic Image	1.3.46.670589.5.0.10	No	Yes	
MR Cardio Analysis	1.3.46.670589.5.0.11.1	No	Yes	
CX Synthetic Image	1.3.46.670589.5.0.12	No	Yes	
Perfusion	1.3.46.670589.5.0.13	No	Yes	
Perfusion Analysis	1.3.46.670589.5.0.14	No	Yes	
Query/Retrieve				
Patient Root Query/Retrieve Information Model – FIND	1.2.840.10008.5.1.4.1.2.1.1	Yes	No	
Patient Root Query/Retrieve Information Model – MOVE	1.2.840.10008.5.1.4.1.2.1.2	Yes	No	
Study Root Query/Retrieve Information Model – FIND	1.2.840.10008.5.1.4.1.2.2.1	Yes	No	
Study Root Query/Retrieve Information Model – MOVE	1.2.840.10008.5.1.4.1.2.2.2	Yes	No	
Patient/Study Only Query/Retrieve Information Model – FIND	1.2.840.10008.5.1.4.1.2.3.1	Yes	No	
Patient/Study Only Query/Retrieve Information Model – MOVE	1.2.840.10008.5.1.4.1.2.3.2	Yes	No	
Workflow Management				
Storage Commitment Push Model	1.2.840.10008.1.20.1	Option	No	
Modality Performed Procedure Step	1.2.840.10008.3.1.2.3.3	Option	No	
Modality Worklist Information Model – FIND	1.2.840.10008.5.1.4.31	Option	No	
Print Management				
Basic Grayscale Print Management (Meta)	1.2.840.10008.5.1.1.9	Yes	No	
> Basic Film Session	1.2.840.10008.5.1.1.1	Yes	No	
> Basic Film Box	1.2.840.10008.5.1.1.2	Yes	No	
> Basic Grayscale Image Box	1.2.840.10008.5.1.1.4	Yes	No	
> Printer	1.2.840.10008.5.1.1.16	Yes	No	

The Transfer SCU and Print Management SCU services are part of the Standard DICOM package. (Note that this package is optional though required for DICOM functionality.)

The optional Workflow Management SCU services are part of the Advanced DICOM package.

The Transfer SCP and Query/Retrieve SCU services are part of the integrated VF Surgery Workstation.

Table 2 provides an overview of all media services as provided by the BV Family Release 1.

Table 2: Media Services

Media Storage Application Profile	Write Files		Read Files	
	(FSC)	(FSU)	(FSR)	
DVD Disk				
General Purpose DVD Interchange with JPEG	Yes	No	Yes	
CD – R Disk				
General Purpose CD-R	Yes	Yes	Yes	
USB media				
General Purpose USB Media Interchange with JPEG	Yes	Yes	Yes	

Note: After data is written to DVD, the DVD is finalized; the finalized DVD can now be read on mostly every DVD reader.

Currently the BV Family Release 1 supports the FSC service for CD-R(W), DVD + R(W) and USB media; and the FSR service accepts for DVD both DVD + R(W), DVD – R(W), CD-R(W) media and USB media. Not supported the Media DVD –R / -RW.

2. TABLE OF CONTENTS

1. DICOM CONFORMANCE STATEMENT OVERVIEW	
2. TABLE OF CONTENTS	
3. INTRODUCTION	
3.1. REVISION HISTORY	
3.2. AUDIENCE	
3.3. REMARKS	11
3.4. DEFINITIONS, TERMS AND ABBREVIATIONS	
3.5. REFERENCES	
4. NETWORKING	
4.1. IMPLEMENTATION MODEL	
4.1.1. Application Data Flow	
4.1.2. Functional Definition of AE's	
4.1.2.1. Functional Definition of the BV Family AE	
4.1.2.2. Functional Definition of the VF Surgical Workstation AE	
4.1.3. Sequencing of Real-World Activities	
4.2. AE SPECIFICATIONS	
4.2.1. BV Family AE	
4.2.1.2. Association Policies	
4.2.1.2.1 General	
4.2.1.2.1. Serieral 4.2.1.2.2. Number of Associations	
4.2.1.2.3. Asynchronous Nature	
4.2.1.2.4. Implementation Identifying Information	
4.2.1.2.5. Communication Failure Handling	
4.2.1.3. Association Initiation Policy	
4.2.1.3.1. Check	
4.2.1.3.2. Get Worklist	
4.2.1.3.3. Export	
4.2.1.4. Association Acceptance Policy	
4.2.1.4.1. Export	
4.2.2. VF Surgical Workstation AE	
4.2.2.1. SOP Classes	39
4.2.2.2. Association Policies	39
4.2.2.2.1. General	39
4.2.2.2.2. Number of Associations	40
4.2.2.2.3. Asynchronous Nature	40
4.2.2.2.4. Implementation Identifying Information	
4.2.2.2.5. Communication Failure Handling	
4.2.2.3. Association Initiation Policy	
4.2.2.3.1. Query/Retrieve Image	
4.2.2.4. Association Acceptance Policy	
4.2.2.4.1. Query/Retrieve Image	
4.3. NETWORK INTERFACES	
4.3.1. Physical Network Interface	
4.3.2. Additional Protocols	
4.4. CONFIGURATION	
4.4.1. AE Title/Presentation Address Mapping	
4.4.1.1. Local AE Titles	
4.4.1.2. Remote AE Title/Presentation Address Mapping	
4.4.1.2.1. Remote Association Initiators	
4.4.1.2.2. Remote Association Acceptors	
5 MFDIA INTERCHANGE	47 51

5.1.	IMPLEMENTATION MODEL	
5.1.1.	Application Data Flow Diagram	51
5.1.2.	Functional Definitions of AE's	53
5.1.3.	Sequencing of Real World Activities	53
5.1.4.	File Meta Information for Implementation Class and Version	54
5.2.	AE SPECIFICATIONS	54
5.2.1.	VF Surgical Workstation AE	54
5.2.1.1.	File Meta Information for the VF Surgical Workstation AE	56
5.2.1.2.	Real-World Activities	56
5.2.1.2.	1. Display Directory	56
5.2.1.2.	2. Read Image	56
5.2.1.2.		
5.3.	AUGMENTED AND PRIVATE APPLICATION PROFILES	
5.3.1.	Augmented Application Profiles	58
5.3.1.1.	0 11	58
5.3.1.1.	SOP Class Augmentations	58
5.3.1.1.	2. Directory Augmentations	58
5.3.1.1.	3. Other Augmentations	58
5.3.2.	Private Application Profiles	
5.4.	MEDIA CONFIGURATION	
	JPPORT OF CHARACTER SETS	
7. SE	ECURITY	
7.1.	SECURITY PROFILES	
7.1.1.	Attribute Confidentiality Profiles	
7.1.1.1.		60
7.1.1.2.		
7.2.	ASSOCIATION LEVEL SECURITY	
7.3.	APPLICATION LEVEL SECURITY	
	NNEXES BV FAMILY AE	
8.1.	IOD CONTENTS	
8.1.1.	Created SOP Instances for BV Family AE	
8.1.1.1.		
8.1.1.2.	, , , , , , , , , , , , , , , , , , , ,	
8.1.1.3.	, , , , , , , , , , , , , , , , , , , ,	
8.1.2.	Usage of Attributes from Received IOD's	
8.1.3.	Attribute Mapping	
8.1.4.	Coerced/Modified fields	
8.2.	DATA DICTIONARY OF PRIVATE ATTRIBUTES	
8.3.	CODED TERMINOLOGY AND TEMPLATES	
8.4.	GRAYSCALE IMAGE CONSISTENCY	
8.5.	STANDARD EXTENDED/SPECIALIZED/PRIVATE SOPS	
8.5.1.	Standard Extended X-Ray Angiographic Image Storage SOP Class	
8.6.	PRIVATE TRANSFER SYNTAXES	70
	NNEXES VF SURGICAL WORKSTATION AE	
-	IOD CONTENTS	
9.1.1.	Created SOP Instances	
9.1.1.1.		
9.1.1.2.	, , , , , , , , , , , , , , , , , , , ,	
9.1.1.3.		
9.1.1.4.		
9.1.2.	Usage of Attributes from Received IOD's	
9.1.3.	Attribute Mapping	
914	Coerced/Modified fields	25

9.2.	DATA DICTIONARY OF PRIVATE ATTRIBUTES	89
	CODED TERMINOLOGY AND TEMPLATES	
9.4.	GRAYSCALE IMAGE CONSISTENCY	89
	STANDARD EXTENDED/SPECIALIZED/PRIVATE SOPS	
9.6.	PRIVATE TRANSFER SYNTAXES	89

3. Introduction

3.1. Revision History

Table 3: Revision History

Document Version	Date of Issue	Author	Description
2.0	05 June 2008	HI-PII- IC2	Approved DICOM Conformance Statement for BV Family software R1.7 - system R1.2 with integrated VF Surgical Workstation R6.3.

3.2. Audience

This Conformance Statement is intended for:

- (potential) customers
- system integrators of medical equipment
- marketing staff interested in system functionality
- software designers implementing DICOM interfaces

It is assumed that the reader is familiar with the DICOM standard.

3.3. Remarks

The DICOM Conformance Statement is contained in chapter 4 through 8 and follows the contents and structuring requirements of [DICOM] PS 3.2.

This DICOM Conformance Statement by itself does not guarantee successful interoperability of Philips equipment with non-Philips equipment. The user (or user's agent) should be aware of the following issues:

Interoperability

Interoperability refers to the ability of application functions, distributed over two or more systems, to work successfully together. The integration of medical devices into an IT environment may require application functions that are not specified within the scope of DICOM. Consequently, using only the information provided by this Conformance Statement does not guarantee interoperability of Philips equipment with non-Philips equipment.

It is the user's responsibility to analyze thoroughly the application requirements and to specify a solution that integrates Philips equipment with non-Philips equipment.

Validation

Philips equipment has been carefully tested to assure that the actual implementation of the DICOM interface corresponds with this Conformance Statement.

Where Philips equipment is linked to non-Philips equipment, the first step is to compare the relevant Conformance Statements. If the Conformance Statements indicate that successful information exchange should be possible, additional validation tests will be necessary to ensure the functionality, performance, accuracy and stability of image and image related data. It is the responsibility of the user (or user's agent) to specify the appropriate test suite and to carry out the additional validation tests.

• New versions of the DICOM Standard

The DICOM Standard will evolve in future to meet the user's growing requirements and to incorporate new features and technologies. Philips is actively involved in this evolution and plans to adapt its equipment to future versions of the DICOM Standard. In order to do so, Philips reserves the right to make changes to its products or to discontinue its delivery.

The user should ensure that any non-Philips provider linking to Philips equipment also adapts to future versions of the DICOM Standard. If not, the incorporation of DICOM enhancements into Philips equipment may lead to loss of connectivity (in case of networking) and incompatibility (in case of media).

3.4. Definitions, Terms and Abbreviations

DICOM definitions, terms and abbreviations are used throughout this Conformance Statement. For a description of these, see [DICOM] PS 3.3 and PS 3.4. The word Philips in this document refers to Philips Medical Systems.

The following acronyms and abbreviations are used in this document.

ACC American College of Cardiology ACR American College of Radiology

AE Application Entity
AET Application Entity Title

ANSI American National Standard Institute

AP Application Profile

BV Family BV Family software R1.7 - system R1.2 with integrated VF Surgical

Workstation R6.3

BWLM Basic Worklist Management (service)

DFI Digital Fluoroscopy Imaging

DICOM Digital Imaging and Communications in Medicine

DIMSE DICOM Message Service Element

DVD Digital Versatile Disc

EBE DICOM Explicit VR Big Endian ELE DICOM Explicit VR Little Endian

FSC File-set Creator File-set Reader **FSR FSU** File-set Updater GUI Graphic User Interface HIS **Hospital Information System** IC2 Interoperability Competence Center **DICOM Implicit VR Little Endian** ILE IOD Information Object Definition **MPPS** Modality Performed Procedure Step

NEMA National Electrical Manufacturers Association

PDU Protocol Data Unit

PHI Protected Health Information
RIS Radiology Information System

RWA Real-World Activity
SC Secondary Capture
SCP Service Class Provider
SCU Service Class User
SOP Service Object Pair

TCP/IP Transmission Control Protocol/Internet Protocol

UID Unique Identifier
WLM Worklist Management
XA X-Ray Angiographic

3.5. References

[DICOM] Digital Imaging and Communications in Medicine (DICOM), Part 1 – 18

(NEMA PS 3.1 - PS 3.18),

National Electrical Manufacturers Association (NEMA) Publication Sales 1300 N. 17th Street, Suite 1847 Rosslyn, Virginia. 22209, United States of America

[IHE] Integrating the Healthcare Enterprise

Technical Framework Revision 5.4

Radiological Society of North America (RSNA), Inc.

820 Jorie Boulevard, Oak Brook, IL, United States of America

[SYSLOG] Syslog Protocol

RFC 3164: The BSD Syslog Protocol

[TLS] Transport Layer Security protocol

RFC 2246: Transport Layer Security protocol (TLS) v1.0

[VFRB] Release Bulletin ViewForum R 6.3, 4522 170 10781, PMSN

4. NETWORKING

4.1. Implementation model

4.1.1. Application Data Flow

The BV Family consists of two application entities: the BV Family AE and the VF Surgical Workstation AE.

 The BV Family AE is responsible for all networking functionality concerning acquisitions by the BV Family. It consists of two packages (ref. Section 1): the (optional) Standard DICOM package, and the Advanced DICOM package as an optional extension to the Standard DICOM package. Using both packages the BV Family AE offers the following functionality.

The operator can send a worklist query. (Get Worklist)

The operator can select and perform an examination (may be scheduled per worklist), resulting in an MPPS record. Then the operator can export the acquisition images; the images in the examination may be transmitted as separate Secondary Capture images, as XA images, or as print job. If applicable, the BV Family AE automatically sends a Storage Commitment request for those images. The operator can also send a selection of images to a DICOM printer. (Export)

In service mode the service operator can verify application level communication. (Check)

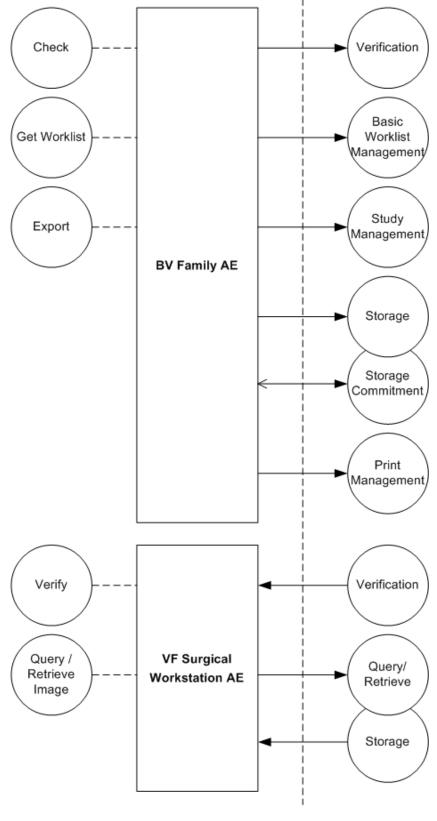
- The VF Surgical Workstation AE is included to view images. Those images may be imported from the BV Family AE, or from a foreign storage SCU. (Query/Retrieve Image)
- The VF Surgical Workstation AE can also be used to store images on DICOM media. (VF Surgical Workstation AE)

The BV Family can work both on-line and off-line. Therefore MPPS data and acquired images that have to be transferred by the BV Family AE are put in a queue (so only for RWA Export).

If the BV Family is connected to the network, then all queued jobs will be executed immediately.

If the BV Family is disconnected from the network, then Query/Retrieve and Worklist Queries are disabled. MPPS, storage, and print jobs will stay in the queue. When the system is connected to the network again, the user can resume the queued jobs. Then the jobs in the queue will be executed (FIFO).

The networking application data flow is shown in Figure 2.



DICOM Standard Interface

Figure 2: Application Data Flow Diagram

4.1.2. Functional Definition of AE's

4.1.2.1. Functional Definition of the BV Family AE

The BV Family AE has no SCP implementation, and will act as SCU for Verification (Check), for Basic Worklist Management (Get Worklist), and for Study Management, Storage and Storage Commitment, and Print Management (Export).

Initiated by the operator the BV Family AE will propose the required presentation contexts for an association with the peer SCP.

For Storage Commitment the BV Family AE may accept associations for asynchronous event reports.

4.1.2.2. Functional Definition of the VF Surgical Workstation AE

The VF Surgical Workstation AE can retrieve and view images from a foreign storage SCU (Query/Retrieve Image).

The operator initiates a query request and selects examinations from the query response. The operator initiates a retrieve request for the selected images. The VF Surgical Workstation AE as storage SCP waits for an association to import the requested images.

4.1.3. Sequencing of Real-World Activities

The following illustration describes the sequencing constraints of a typical acquisition of a scheduled procedure step.

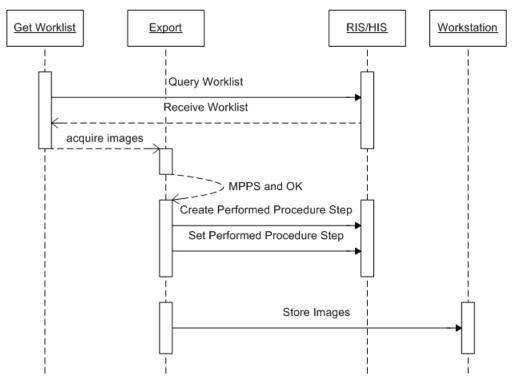


Figure 3: Typical Acquisition Workstation Storage Sequencing Constraint

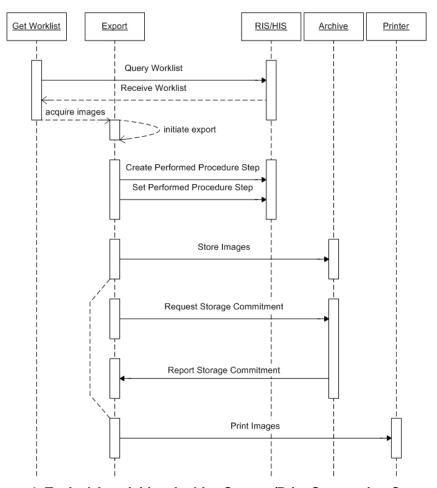


Figure 4: Typical Acquisition Archive Storage/Print Sequencing Constraint

Note that an acquisition may also be started manually, i.e. without using a worklist. And the acquired images may be exported and printed manually too.

The following illustration describes the sequencing constraints of a typical Query/Retrieve action.

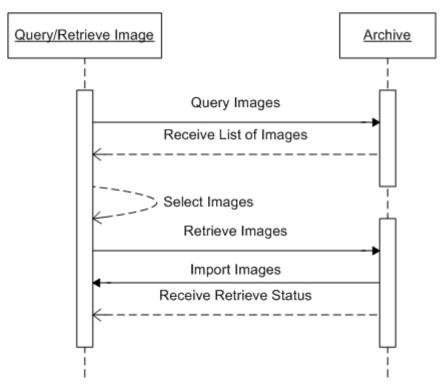


Figure 5: Typical Query/Retrieve Sequencing Constraint

Note that Import Images will be using a separate association.

4.2. AE Specifications

4.2.1. BV Family AE

4.2.1.1. SOP Classes

This application entity provides standard conformance to the following SOP classes.

Table 4: SOP Classes for BV Family AE

SOP Class Name	SOP Class UID	scu	SCP
Verification	1.2.840.10008.1.1	Yes	No
Storage Commitment Push Model	1.2.840.10008.1.20.1	Yes	No
Modality Performed Procedure Step	1.2.840.10008.3.1.2.3.3	Yes	No
Basic Grayscale Print Management (Meta)	1.2.840.10008.5.1.1.9	Yes	No
> Basic Film Session	1.2.840.10008.5.1.1.1	Yes	No
> Basic Film Box	1.2.840.10008.5.1.1.2	Yes	No
> Basic Grayscale Image Box	1.2.840.10008.5.1.1.4	Yes	No
> Printer	1.2.840.10008.5.1.1.16	Yes	No
Secondary Capture Image Storage	1.2.840.10008.5.1.4.1.1.7	Yes	No
X-Ray Angiographic Image Storage	1.2.840.10008.5.1.4.1.1.12.1	Yes	No
Modality Worklist Information Model - FIND	1.2.840.10008.5.1.4.31	Yes	No

4.2.1.2. Association Policies

4.2.1.2.1. General

The DICOM standard application context name for DICOM 3.0 is always proposed.

Table 5: DICOM Application Context

4.2.1.2.2. Number of Associations

The BV Family AE may initiate and accept one association simultaneously.

Table 6: Number of Associations as an Association Initiator for BV Family AE

Maximum number of simultaneous associations	1
---	---

Table 7: Number of Associations as an Association Acceptor for BV Family AE

Maximum number of simultaneous associations	1
---	---

4.2.1.2.3. Asynchronous Nature

The BV Family AE only supports asynchronous operations for Storage Commitment report. It will not perform asynchronous window negotiation.

4.2.1.2.4. Implementation Identifying Information

For identification of the BV Family AE the following Implementation Class UID and Implementation Version Name are supplied.

Table 8: DICOM Implementation Class and Version for BV Family AE

Implementation Class UID	1.3.46.670589.8.15.1.7
Implementation Version Name	BV Family R1.7

4.2.1.2.5. Communication Failure Handling

The behavior of the AE during communication failure is summarized in Table 9.

Table 9: Communication Failure Behavior

Exception	Behavior
General	In the DFI the error is logged including a description of the problem. Those are the standard notifications when an association cannot be established.
Not connected	MC_NETWORK_SHUTDOWN is logged, e.g. ARTIM Timeout.

4.2.1.3. Association Initiation Policy

This section describes the conditions under which the AE will initiate an association.

The behavior of the AE during DICOM communication failure is summarized in Table 10.

Table 10: DICOM Command Communication Failure Behavior

Exception	Behavior
Association setup failure	The association is aborted and the command marked as failed. The reason is logged and reported in the log file.
Network timeout behavior	See section 4.4.1.2.1 for corresponding configurable time to wait parameters.

4.2.1.3.1. Check

4.2.1.3.1.1. Description and Sequencing of Activities

In service mode the BV Family AE can send a verification request (C-ECHO) to verify application level communication. This verification is initiated on a separate service system by using the "Check" function of the BV Scope program.

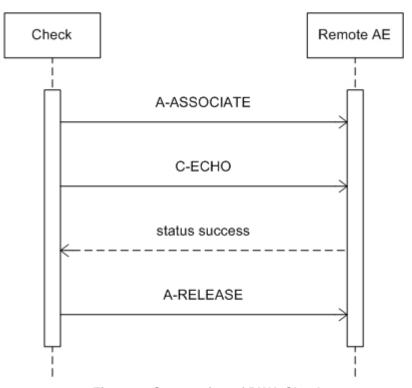


Figure 6: Sequencing of RWA Check

4.2.1.3.1.2. Proposed Presentation Contexts

For Check the BV Family AE will propose the following presentation contexts.

Table 11: Proposed Presentation Contexts for Check

Presentation Context Table						
Abs	stract Syntax	Transfer Syntax			Extended	
Name	UID	Name List	UID List	Role	Negotiation	
Verification	1.2.840.10008.1.1	ELE EBE ILE	1.2.840.10008.1.2.1 1.2.840.10008.1.2.2 1.2.840.10008.1.2	SCU	None	

4.2.1.3.1.3. SOP Specific Conformance for SOP Classes

4.2.1.3.1.3.1. Verification

The BV Family AE provides standard conformance to the Verification service class.

All details regarding the specific conformance, including response behavior to all status codes, both from an application level and communication errors are provided in Table 12.

Table 12: C-ECHO Command Response Status Handling Behavior

Service Status	Code	Further Meaning	Behavior
Success	0000	Confirmation	The SCP has successfully returned a verification response.

4.2.1.3.2. Get Worklist

4.2.1.3.2.1. Description and Sequencing of Activities

The BV Family AE can send a modality worklist query (C-FIND) to update the BV Family worklist.

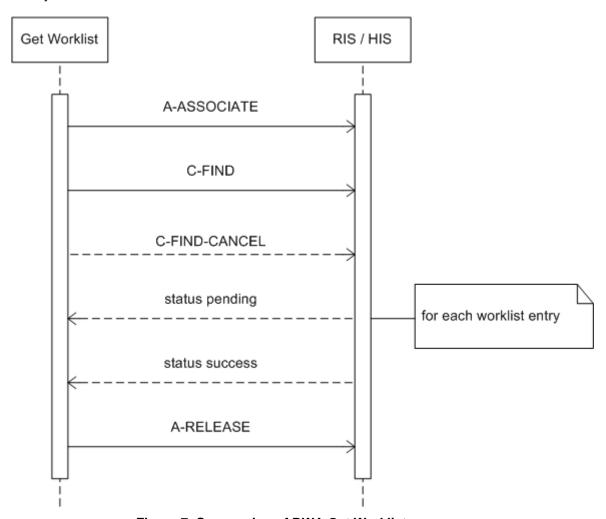


Figure 7: Sequencing of RWA Get Worklist

The worklist query is initiated by selecting "Get Worklist". Then the BV Family AE opens an association and sends a modality worklist query. The BWLM SCP (RIS/HIS) returns the applicable worklist; a response with status Pending is received for each new entry, the final response has status Success. After the final response the BV Family AE releases the association.

The contents of the received worklist are compared with the contents of the previous worklist. In case there are any changes, the BV Family patient file is updated. A unique match of the following attributes identifies a worklist entry.

Table 13: Matching Criteria for Identifying Worklist Entries

Attribute						
Name Tag Comment						
Scheduled Procedure Step ID	(0040,0009)					
Accession Number	(0008,0050)					
Requested Procedure ID	(0040,1001)					

If none of these identification attributes is present then the received worklist entry is ignored.

4.2.1.3.2.2. Proposed Presentation Contexts

For Get Worklist the BV Family AE will propose the following presentation contexts.

Table 14: Proposed Presentation Contexts for Get Worklist

Presentation Context Table							
Abs	Abstract Syntax Transfer Syntax			Role	Extended		
Name	UID	Name List	UID List	Kole	Negotiation		
Modality Worklist Information Model – FIND	1.2.840.10008.5.1.4.31	ILE ELE EBE	1.2.840.10008.1.2 1.2.840.10008.1.2.1 1.2.840.10008.1.2.2	SCU	None		
Modality Performed Procedure Step	1.2.840.10008.3.1.2.3.3	ILE ELE EBE	1.2.840.10008.1.2 1.2.840.10008.1.2.1 1.2.840.10008.1.2.2	SCU	None		

4.2.1.3.2.3. SOP Specific Conformance for SOP Classes

4.2.1.3.2.3.1. Modality Worklist Information Model – FIND

The BV Family AE provides standard conformance to the Modality Worklist SOP class.

Table 15 provides a description of the BV Family AE Worklist Request Identifier.

Table 15: Worklist Request Identifier

Attribute Name	Tag	VR	M	R	DW	DP	IOD	
Patient Identification Module								
Patient's Name	0010,0010	PN		Х	Х	Х	Х	
Patient ID	0010,0020	LO		Х	Х	Х	X	
Patie	ent Demogra	phic N	lodule					
Patient's Birth Date	0010,0030	DA		X	Χ	X	X	
Patient's Birth Time	0010,0032	TM		Х			X	
Patient's Sex	0010,0040	CS		X	Х	Х	X	
Other Patient IDs	0010,1000	LO		X			Х	
Other Patient Names	0010,1001	PN		X	Х		X	
Patient's Weight	0010,1030	DS		X	Х		X	
Pa	atient Medica	al Mod	lule					
Medical Alerts	0010,2000	LO		Х	X			
Contrast Allergies	0010,2110	LO		Х	Х			
Special Needs	0038,0050	LO		X	Χ			

Attribute Name	Tag	VR	М	R	DW	DP	IOD
Vis	it Relationsh	nip Mo	dule				
Referenced Patient Sequence	0008,1120	SQ		Х			Х
>Referenced SOP Class UID	0008,1150	UI		х			х
>Referenced SOP Instance UID	0008,1155	UI		х			х
Schedu	led Procedu	re Ste	o Module				
Scheduled Procedure Step Sequence	0040,0100	SQ		х			
>Modality	0008,0060	CS	S		X		х
>Scheduled Station AE Title	0040,0001	AE	S				
>Scheduled Procedure Step Start Date	0040,0002	DA	R				
>Scheduled Procedure Step Start Time	0040,0003	TM		Х			
>Scheduled Performing Physician's Name	0040,0006	PN		Х			
>Scheduled Procedure Step Description	0040,0007	LO		Х	X		X
>Scheduled Action Item Code Sequence	0040,0008	SQ		Х			
>>Code Value	0008,0100	SH		Х			
>>Coding Scheme Designator	0008,0102	SH		Х			
>>Coding Scheme Version	0008,0103	LO		Х			
>>Code Meaning	0008,0104	LO		Х			
>Scheduled Procedure Step ID	0040,0009	SH		Х			Х
>Scheduled Station Name	0040,0010	SH	S				
>Scheduled Procedure Step Location	0040,0011	SH		Х	X		
>Requested Contrast Agent	0032,1070	LO		Х	X		
>Pre-Medication	0040,0012	LO		Х	Х		
Requ	ested Proce	dure N	lodule				
Study Instance UID	0020,000D	UI		Х			Х
Referenced Study Sequence	0008,1110	SQ		Х			X
>Referenced SOP Class UID	0008,1150	UI		Х			Х
>Referenced SOP Instance UID	0008,1155	UI		Х			Х
Requested Procedure Description	0032,1060	LO		Х	X		X
Requested Procedure Code Sequence	0032,1064	SQ		Х			
>Code Value	0008,0100	SH		Х			
>Coding Scheme Designator	0008,0102	SH		Х			
>Coding Scheme Version	0008,0103	LO		Х			
>Code Meaning	0008,0104	LO		Х			
Requested Procedure ID	0040,1001	SH		Х	X		Х
Imagin	g Service Re	equest	Module				
Accession Number	0008,0050	SH		Х	Х	Х	Х
Referring Physician's Name	0008,0090	PN		х	Х		Х
S	OP Commor	n Modu	ıle				
Specific Character Set	0008,0005	CS					

The following abbreviations are used in the table:

Tag: DICOM tag for this attribute.

VR: DICOM VR for this attribute.

- M: Matching keys for Worklist Update. An "S" will indicate that BV Family AE will supply an attribute value for Single Value Matching; an "R" will indicate Range Matching. The matching Keys must be configured.
- R: Return keys. An "x" will indicate that BV Family AE will supply this attribute as Return Key with zero length for Universal Matching.
- DP: Displayed keys on the Patient Administration screen. An "x" indicates that this worklist attribute is displayed to the user in the main patient administration panel. For example, Patient's Name will be displayed when registering the patient prior to an examination.

DW: Displayed keys on the Worklist Administration screen. An "x" indicates that this worklist attribute is displayed to the user in the worklist review panel.

IOD: An "x" indicates that this Worklist attribute is included into other Object Instances created during performance of the related Procedure Step.

The default Query Configuration is set to Modality (OT) and Date (today +/- 1 day). Optionally, additional matching for the own AET is configurable.

The BV Family AE can contain a number of 100 worklist entries. If the sum of current and new worklist entries exceeds 100 then the BV Family AE will release the association immediately. The BV Family AE will show a message stating that the maximum number of examinations was reached.

All details regarding the specific conformance, including response behavior to all status codes, both from an application level and communication errors are provided in Table 16.

Service Status Code **Further Meaning Behavior** Success 0000 The association is released and the matches Matching is complete No final identifier is supplied are stored. Processing of the matches and the Failure A700 Refused - Out of resources association is terminated. A message appears in the GUI. A900 Failed The association is terminated and the status - Identifier does not match SOP is logged into the system error log. A class message appears in the GUI. Failed Processing of the matches and the Cxxx Unable to process association is terminated. A message appears in the GUI. FF00 Matches are continuing Processing of the matches continues. Pending - Current match is supplied and any optional keys were supported in the same manner as required keys FF01 Matches are continuing Processing of the matches continues without - Warning that one or more optional any warnings or errors. keys were not supported for existence for this identifier

Table 16: C-FIND Command Response Status Handling Behavior

4.2.1.3.3. Export

4.2.1.3.3.1. Description and Sequencing of Activities

After an acquisition the BV Family AE sends related MPPS data to a Study Management SCP (RIS/HIS). Then the acquired image is stored and printed according the settings as specified by the operator.

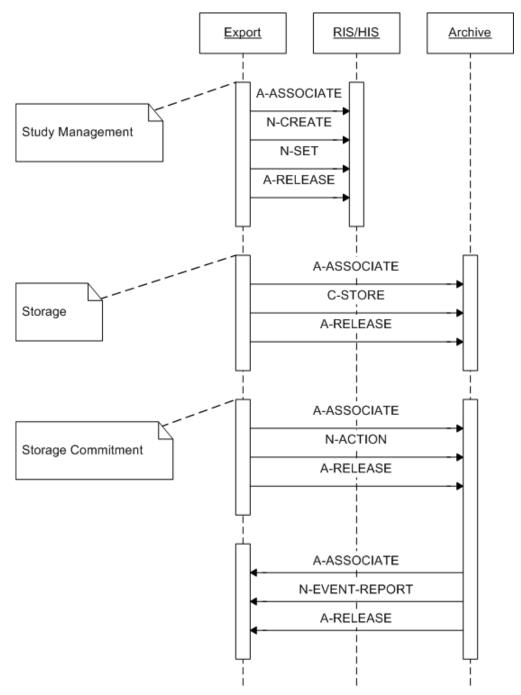


Figure 8: Sequencing of RWA Export (Store)

The acquisition is initiated by selecting an examination for export. After selecting "MPPS & OK" the protocol name and study status have to be selected. Then the BV Family AE opens an association and sends an N-CREATE service request, followed by an N-SET service request, and then releases the association.

If the operator specified export to a storage SCP then the BV Family AE opens a new association and sends a C-STORE service request, and then releases the association. If Storage Commitment is enabled then the BV Family AE opens another association to send an N-ACTION service request, and then releases the association. When the Storage Commitment SCP requests an association, the BV Family AE will

Export RIS/HIS Printer A-ASSOCIATE N-CREATE Study Management N-SET A-RELEASE A-ASSOCIATE N-GET (Printer) Print Management N-CREATE (Film Session) N-CREATE (Film Box) N-SET (Basic Grayscale Image Box) N-ACTION (Film Session) N-DELETE (Film Session) A-RELEASE

accept an association for the N-EVENT-REPORT service request (ref. section 4.2.1.4.1).

Figure 9: Sequencing of RWA Export (print)

The acquisition is initiated by selecting an examination for export. After selecting "MPPS & OK" the protocol name and study status have to be selected. Then the Export opens an association and sends an N-CREATE service request, followed by an N-SET service request, and on final response releases the association. If the operator specified export to a print SCP then the Export opens a new association to send the printer service requests, and on final response releases the association.

The Export may handle asynchronous status updates (N-EVENT-REPORT) from the printer.

4.2.1.3.3.2. Proposed Presentation Contexts

For Export the BV Family AE will propose the following presentation contexts.

Table 17: Proposed Presentation Contexts for Study Management

Presentation Context Table							
Abs	stract Syntax	Trai	nsfer Syntax	Role	Extended		
Name	UID	Name List	UID List	Kole	Negotiation		
Modality Worklist Information Model – FIND	1.2.840.10008.5.1.4.31	ELE ILE EBE	1.2.840.10008.1.2.1 1.2.840.10008.1.2 1.2.840.10008.1.2.2	SCU	None		
Modality Performed Procedure Step	1.2.840.10008.3.1.2.3.3	ELE ILE EBE	1.2.840.10008.1.2.1 1.2.840.10008.1.2 1.2.840.10008.1.2.2	SCU	None		

Table 18: Proposed Presentation Contexts for Storage

Presentation Context Table						
Abs	Abstract Syntax Transfer Syntax					
Name	UID	Name List	UID List	Role	Negotiation	
Secondary Capture Image Storage	1.2.840.10008.5.1.4.1.1	ELE EBE ILE	1.2.840.10008.1.2.1 1.2.840.10008.1.2.2 1.2.840.10008.1.2	SCU	None	
XA Image Storage	1.2.840.10008.5.1.4.1.1 .12.1	ELE EBE ILE	1.2.840.10008.1.2.1 1.2.840.10008.1.2.2 1.2.840.10008.1.2	SCU	None	

Table 19: Proposed Presentation Contexts for Storage Commitment

Presentation Context Table						
Abs	tract Syntax	Transfer Syntax			Extended	
Name	UID	Name List	UID List	Role	Negotiation	
Storage Commitment Push Model	1.2.840.10008.1.20.1	ELE ILE EBE	1.2.840.10008.1.2.1 1.2.840.10008.1.2 1.2.840.10008.1.2.2	SCU	None	

Table 20: Proposed Presentation Contexts for Print Management

Presentation Context Table							
Abs	stract Syntax	Transfer Syntax		Role	Extended		
Name	UID	Name List	UID List	Role	Negotiation		
Printer	1.2.840.10008.5.1.1.16	ILE ELE EBE	1.2.840.10008.1.2 1.2.840.10008.1.2.1 1.2.840.10008.1.2.2	SCU	None		
Basic Film Session	1.2.840.10008.5.1.1.1	ILE ELE EBE	1.2.840.10008.1.2 1.2.840.10008.1.2.1 1.2.840.10008.1.2.2	SCU	None		
Basic Film Box	1.2.840.10008.5.1.1.2	ILE ELE EBE	1.2.840.10008.1.2 1.2.840.10008.1.2.1 1.2.840.10008.1.2.2	SCU	None		

Presentation Context Table						
Abstract Syntax Transfer Syntax				Role	Extended	
Name	UID	Name List	UID List	Kole	Negotiation	
Basic Grayscale Image Box	1.2.840.10008.5.1.1.4	ILE ELE EBE	1.2.840.10008.1.2 1.2.840.10008.1.2.1 1.2.840.10008.1.2.2	SCU	None	
Basic Grayscale Print Management (Meta)	1.2.840.10008.5.1.1.9	ILE ELE EBE	1.2.840.10008.1.2 1.2.840.10008.1.2.1 1.2.840.10008.1.2.2	SCU	None	

4.2.1.3.3.3. SOP Specific Conformance for SOP Classes

4.2.1.3.3.3.1. Modality Performed Procedure Step

The BV Family AE provides standard conformance to the Modality Performed Procedure Step SOP class. Table 21 provides a description of the BV Family AE MPPS request identifier for N-CREATE and N-SET services.

Table 21: MPPS Request Identifiers

Attribute Name	Tag	VR	N-CREATE	N-SET
	SOP Cor	mmor	Module	
Specific Character Set	0008,0005	CS	ISO_IR 100	ISO_IR 100
lr	nage Acquisi	tion R	esults Module	
Modality	0008,0060	CS	From WLM (XA)	-
Study ID	0020,0010	SH	EMPTY	-
Performed Protocol Code Sequence	0040,0260	SQ	EMPTY	-
Performed Series Sequence	0040,0340	SQ	EMPTY	X
>Retrieve AE Title	0008,0054	AE	-	EMPTY
>Series Description	0008,103E	LO	-	EMPTY
>Performing Physician's Name	0008,1050	PN	-	Copied from scheduled performing physician's name if this provided by MWL or can be entered by Operator.
>Operator's Name	0008,1070	PN	-	User selectable in MPPS panel equal Performing Technologist
>Referenced Image Sequence	0008,1140	SQ	-	Reference to all sent images
>>Referenced SOP Class UID	0008,1150	UI	-	Reference to all sent images
>>Referenced SOP Instance UID	0008,1155	UI	-	Reference to all sent images
>Protocol Name	0018,1030	LO	-	User selectable in MPPS panel equal Protocol Name
>Series Instance UID	0020,000E	UI	-	Reference to series
>Referenced Standalone SOP Instance Sequence	0040,0220	SQ	-	EMPTY
Perform	ed Procedure	e Step	Information Module	
Procedure Code Sequence	0008,1032	SQ	EMPTY	-
Performed Station AE Title	0040,0241	AE	System AE Title	-
Performed Station Name	0040,0242	SH	Station Name	-

Attribute Name	Tag	VR	N-CREATE	N-SET
Performed Location	0040,0243	SH	EMPTY	-
Performed Procedure Step Start Date	0040,0244	DA	Exam date	-
Performed Procedure Step Start Time	0040,0245	TM	Exam time (format: hhmm)	-
Performed Procedure Step End Date	0040,0250	DA	EMPTY	X
Performed Procedure Step End Time	0040,0251	TM	EMPTY	X (format: hhmm)
Performed Procedure Step Status	0040,0252	CS	Value: IN PROGRESS	Value: COMPLETED or DISCONTINUED
Performed Procedure Step ID	0040,0253	SH	Running Counter	=
Performed Procedure Step Description	0040,0254	LO	EMPTY	EMPTY
Performed Procedure Type Description	0040,0255	LO	EMPTY	EMPTY
Performe	ed Procedure	Step	Relationship Module	
Referenced Patient Sequence	0008,1120	SQ	EMPTY or from WLM	-
>Referenced SOP Class UID	0008,1150	UI	From WLM	-
>Referenced SOP Instance UID	0008,1155	UI	From WLM	-
Patient's Name	0010,0010	PN	Patient Name	-
Patient ID	0010,0020	LO	Registration number	-
Patient's Birth Date	0010,0030	DA	Date of Birth	-
Patient's Sex	0010,0040	CS	Value: F, M, or O	-
Scheduled Step Attribute Sequence	0040,0270	SQ	X	-
>Accession Number	0008,0050	SH	From WLM or entered by the user.	-
>Referenced Study Sequence	0008,1110	SQ	EMPTY or from WLM	-
>>Referenced SOP Class UID	0008,1150	UI	From WLM	=
>>Referenced SOP Instance UID	0008,1155	UI	From WLM	-
>Study Instance UID	0020,000D	UI	Newly generated or from WLM	-
>Requested Procedure Description	0032,1060	LO	EMPTY or from WLM	-
>Scheduled Procedure Step Description	0040,0007	LO	EMPTY or from WLM	-
>Scheduled Protocol Code Sequence	0040,0008	SQ	EMPTY or from WLM	-
>>Code Value	0008,0100	SH	From WLM	-
>>Coding Scheme Designator	0008,0102	SH	From WLM	-
>>Coding Scheme Version	0008,0103	SH	From WLM	-
>>Code Meaning	0008,0104	LO	From WLM	-
>Scheduled Procedure Step ID	0040,0009	SH	EMPTY or from WLM	-
>Requested Procedure ID	0040,1001	SH	EMPTY or from WLM	-

Note:

All details regarding the specific conformance, including response behavior to all status codes, both from an application level and communication errors are provided in Table 22 and Table 23.

Table 22: N-CREATE Response Status Handling Behavior

Service Status	Code	Further Meaning	Behavior
Success	0000	Success	The SCP has completed the MPPS service request successfully.
Failure	0105	No such attribute	The association is aborted and the MPPS service request is marked as failed in the export queue.
	0110	Processing failure - Performed procedure step object may no longer be updated	The association is aborted and the MPPS service request is marked as failed in the export queue.

[&]quot;-" indicates that the attribute is not sent;

[&]quot;EMPTY" indicates that the attribute is sent with zero length;

[&]quot;X" or an explicit value indicate that the attribute is sent with an appropriate value.

Service Status	Code	Further Meaning	Behavior
Warning	0107	Attribute list error	The MPPS service request is considered successful.
	0116	Attribute value out of range	The MPPS service request is considered successful.

Table 23: N-SET Response Status Handling Behavior

Service Status	Code	Further Meaning	Behavior
Success	0000	Success	The SCP has completed the MPPS service request successfully.
Failure	0105	No such attribute	The association is aborted and the MPPS service request is marked as failed in the export queue.
	0110	Processing failure - Performed procedure step object may no longer be updated	The association is aborted and the MPPS service request is marked as failed in the export queue.
Warning	0107	Attribute list error	The MPPS service request is considered successful.
	0116	Attribute value out of range	The MPPS service request is considered successful.

4.2.1.3.3.3.2. Storage

The BV Family AE provides standard conformance to the Storage SOP classes.

The BV Family Release 1 administration is based on Examinations, where each Examination is mapped to one Study (for one Patient). An Examination consists of one or more Runs, where each Run is mapped to one Series.

Note that a Secondary Capture Series can contain one or more Secondary Capture images, where an XA Series can contain only one multi-frame XA image of one or more frames.

Upon receiving a C-STORE response with status Error or Refused, the BV Family AE will release the association. The transfer of all of the selected images of the examination will be considered failed. The operator may retry export jobs manually.

All details regarding the specific conformance, including response behavior to all status codes, both from an application level and communication errors are provided in Table 24.

Table 24: C-STORE Response Status Handling Behavior

Service Status	Code	Further Meaning	Behavior
Success	0000	Success	The SCP has completed the Storage service request successfully.
Failure	A7xx	Refused – Out of resources	Image transfer is considered failed. Images remain in queue. User can initiate retry. Status is logged in system file.
	A9xx	Error – Data set does not match SOP class	Image transfer is considered failed. Images remain in queue. User can initiate retry. Status is logged in system file.
	C000	Error – Cannot understand	Image transfer is considered failed. Images remain in queue. User can initiate retry. Status is logged in system file.
Warning	B000	Coercion of data elements	Image transfer is considered successful. Status is logged in system file.

Service Status	Code	Further Meaning	Behavior
	B006	Elements discarded	Image transfer is considered successful. Status is logged in system file.
	B007	Data set does not match SOP class	Image transfer is considered successful. Status is logged in system file.

4.2.1.3.3.3.3. Storage Commitment

The BV Family AE provides standard conformance to the Storage Commitment Push Model SOP class for asynchronous storage commitment.

All details regarding the specific conformance, including response behavior to all status codes, both from an application level and communication errors are provided in Table 25.

Table 25: N-ACTION Response Status Handling Behavior

Service Status	Code	Further Meaning	Behavior
Success	0000	Success	The SCP has completed the Storage Commitment service request successfully.
	xxxx	Any other status code	The association is aborted and the storage commitment is marked as failed.

The following table lists the contents of the N-ACTION request.

Table 26: Storage Commitment N-ACTION Request Identifiers

Attribute Name	Tag	Note
Transaction UID	0008,1195	Generated Unique UID
Referenced SOP Sequence	0008,1199	References to all images sent
>Referenced SOP Class UID	0008,1150	References to all images sent
>Referenced SOP Instance UID	0008,1155	References to all images sent

4.2.1.3.3.3.4. Basic Grayscale Print Management

Based on the selected layout, the BV Family AE will create a Film Session containing a single Film Box. The content of the Image Box will be filled for the print request (Film Box level). Once the print session has completed the Film Session will be deleted. A new Film Box is created for each successive film within the Film Session.

The BV Family AE is implemented to acquire greyscale images and thus to negotiate for Basic Grayscale Print Management. The processing of a print job can be cancelled at any time; then the BV Family AE will abort the processing immediately.

Before a queued print job is actually started, the system will retrieve the printer status. Upon receiving a normalised service response (N-GET) containing a Failure or Warning status, the BV Family AE does not start the export job.

Upon receiving a print command response with failure status, the BV Family AE will release the association. The transfer of all of the selected images of the examination will be considered failed. The operator may retry export jobs manually.

The following DIMSE services have been implemented.

Table 27: Basic Grayscale Print Management DIMSE Services

SOP Class	Supported DIMSE Service Element
Printer SOP Class	N-GET, N-EVENT-REPORT

SOP Class	Supported DIMSE Service Element
Basic Film Session SOP Class	N-CREATE, N-ACTION, N-DELETE
Basic Film Box SOP Class	N-CREATE
Basic Greyscale Image Box SOP Class	N-SET

The implemented attributes can be found sorted per IOD module in next the tables.

Defined abbreviations for the presence of module attributes in the tables are:

ALWAYS	the attribute is always present with a value
FIXED	the attribute value is hard-coded in the application
USER	the attribute value source is explicit User input
AUTO	the attribute value is generated automatically
CONFIG	the attribute value source is a configurable parameter

Table 28: Printer SOP Class - N-GET-RQ - Printer Module

Attribute Name	Tag	VR	Note	Presence of Value	Source	
				oi vaiue		
Printer Status	2110,0010	CS	Printer Status provided by printer	ALWAYS	PRINTER	
Printer Status Info	2110,0020	CS	Printer Status Info provided by printer	ALWAYS	PRINTER	
Note: Printer Status (Info) only in case that the printer responds with a Printer status of "NORMAL" or "WARNING" the BV Family AE continues printing of the images.						

Table 29: Basic Film Session SOP Class - N-CREATE-RQ - Basic Film Session Presentation Module

Attribute Name	Tag	VR	Note	Presence of Value	Source
Number of Copies*	2000,0010	IS	Integer (1-99)	ALWAYS	CONFIG
Print Priority*	2000,0020	CS	LOW, MED, HIGH	ALWAYS	CONFIG
Medium Type*	2000,0030	CS	CURRENT, BLUE FILM, CLEAR FILM, PAPER, TRANSPARENCY	ALWAYS	CONFIG
Film Destination*	2000,0040	CS	CURRENT, PROCESSOR, MAGAZINE, BIN (integer)	ALWAYS	CONFIG
Film Session Label	2000,0050	LO	Equal to Exam Type	ALWAYS	AUTO
Note: The Value Range	e and DEFAU	LT val	ues are printer type dependent.		

Table 30: Basic Film Box SOP Class - N-CREATE-RQ - Basic Film Box Presentation Module

Attribute Name	Tag	VR	Note	Presence of Value	Source
Image Display Format	2010,0010	ST	STANDARD\1,1, STANDARD\1,2, STANDARD\2,2, STANDARD\2,3	ALWAYS	USER
Film Orientation	2010,0040	CS	LANDSCAPE, PORTRAIT	ALWAYS	CONFIG
Film Size ID*	2010,0050	CS	8INX10IN, 8_5INX11IN, 10INX12IN, 10INX14IN, 11INX11IN, 11INX14IN, 11INX17IN, 14INX14IN, 14INX17IN, 24CMX24CM, 24CMX30CM, A3, A4, CURRENT	ALWAYS	CONFIG
Magnification Type*	2010,0060	CS	BILINEAR, CUBIC, NONE, REPLICATE	ALWAYS	CONFIG
Smoothing Type	2010,0080	CS	0, 1, 2, 3, 4, 5, 6, 7, 8, 9, 10, 11, 12, 13, 14, 15, 140, ENHANCED, ENHANCED1, MEDIUM, NORMAL, SHARP, SMOOTH	ALWAYS	CONFIG
Border Density*	2010,0100	CS	BLACK, OD (Integer), WHITE	ALWAYS	CONFIG

Attribute Name	Tag	VR	Note	Presence of Value	Source
Empty Image Density*	2010,0110	CS	BLACK, WHITE	ALWAYS	CONFIG
Min Density*	2010,0120	US	01000	ALWAYS	CONFIG
Max Density*	2010,0130	US	01000	ALWAYS	CONFIG
Trim*	2010,0140	CS	NO, YES	ALWAYS	CONFIG
Configuration Information*	2010,0150	ST	Printer configurable character string (max. 1024 char)	ALWAYS	CONFIG

Note: The Value Range and DEFAULT values are printer type dependent

Table 31: Basic Film Box SOP Class - N-CREATE-RQ - Basic Film Box Relationship Module

Attribute Name	Tag	VR	Note	Presence of Value	Source
Referenced Film Session Sequence	2010,0500	SQ		ALWAYS	AUTO
>Referenced SOP Class UID	0008,1150	UI	Applied Value: 1.2.840.10008.5.1.1.1	ALWAYS	FIXED
>Referenced SOP Instance UID	0008,1155	UI		ALWAYS	PRINTER

Table 32: Basic Grayscale Image Box SOP Class - N-SET-RQ - Image Box Pixel Presentation Module

Attribute Name	Tag	VR	Note	Presence of Value	Source
Image Position	2020,0010	US	Generated	ALWAYS	AUTO
Polarity	2020,0020	CS	NORMAL, REVERSE, DEFAULT	ALWAYS	CONFIG
Preformatted Grayscale Image Sequence	2020,0110	SQ		ALWAYS	AUTO
>Samples per Pixel	0028,0002	US	Applied Value: 1	ALWAYS	FIXED
>Photometric Interpretation	0028,0004	CS	CS Applied Value: MONOCHROME2		FIXED
>Rows	0028,0010	US	US See Table 33		AUTO
>Columns	0028,0011	US	US See Table 33		AUTO
>Pixel Aspect Ratio	0028,0034	IS	IS See Table 33		AUTO
>Bits Allocated	0028,0100	US	Applied Value: 8	ALWAYS	FIXED
>Bits Stored	0028,0101	US	US Applied Value: 8		FIXED
>High Bit	0028,0102	US	Applied Value: 7	ALWAYS	FIXED
>Pixel Representation	0028,0103	US	Applied Value: 0x0000	ALWAYS	FIXED
>Pixel Data	7FE0,0010	OW		ALWAYS	AUTO

Note: The Value Range and DEFAULT values are printer type dependent

Table 33: Applied values for Rows, Columns and Aspect Ratio

Interpolation On - Off	Rows	Columns	Pixel Aspect Ratio
On	768	1008	Not sent
Off	560	1008	753\549

All details regarding the specific conformance, including response behavior to all status codes, both from an application level and communication errors are provided in Table 34 to Table 37.

Table 34: Basic Film Session N-CREATE Response Status Handling Behavior

Service Status	Further Meaning	Error Code	Behavior
Success	Film Session successfully created	0000	Normal Completion.
Warning		B6XX	Print Film Session considered successful. Status logged in system file.
Failure			Print Film Session considered failed. Status logged in system file.

Table 35: Basic Film Box N-CREATE Response Status Handling Behavior

Service Status	Further Meaning	Error Code	Behavior
Success	Film Box successfully created	0000	Normal Completion.
Warning		B6XX	Print Film Session considered successful. Status logged in system file.
Failure		C6XX	Print Film Session considered failed. Status logged in system file.

Table 36: Basic Grayscale Image Box N-SET Response Status Handling Behavior

Service Status	Further Meaning	Error Code	Behavior
Success	Image successfully stored in Image Box	0000	Normal Completion.
Warning		B6XX	Print Film Session considered successful. Status logged in system file.
Failure		C6XX	Print Film Session considered failed. Status logged in system file.

Table 37: Basic Film Session N-ACTION Response Status Handling Behavior

Service Status	Further Meaning	Error Code	Behavior
Success	Film accepted for printing	0000	Normal Completion.
Warning		B6XX	Print Film Session considered successful. Status logged in system file.
Failure		C6XX	Print Film Session considered failed. Status logged in system file.

4.2.1.4. Association Acceptance Policy

The AE association rejection policies are summarized in Table 38.

Table 38: DICOM Association Rejection Policies

Result	Source	Reason/Diagnosis	Explanation
1 – rejected- permanent	1 – DICOM UL service-user	1 – no-reason-given 2 – application-	- The association request
		context-name-not- supported	contained an unsupported Application Context Name. An association request with the same parameters will not succeed at a later time.

Result	Source	Reason/Diagnosis	Explanation
		3 – calling-AE-title- not-recognized	The association request contained an unrecognized Calling AE Title. This rejection reason normally occurs when the association acceptor has not been configured to recognize the AE Title of the association initiator.
		7 – called-AE-title- not-recognized	The association request contained an unrecognized Called AE Title. This rejection reason normally occurs when the association initiator is incorrectly configured and attempts to address the association acceptor using the wrong AE Title.
	2 – DICOM UL service-provider (ACSE related function)	1 – no-reason-given	The association request could not be parsed. An association request with the same format will not succeed at a later time.
		2 – protocol-version- not-supported	•
	3 – DICOM UL service-provider (presentation related function)	1 – temporary- congestion	-
		2 – local-limit- exceeded	-
2 –	1 – DICOM UL service-user	1 – no-reason-given	-
rejected- transient		2 – application- context-name-not- supported	7
		3 – calling-AE-title- not-recognized	-
		7 – called-AE-title- not-recognized	
	2 – DICOM UL service-provider (ACSE related function)	1 – no-reason-given	No associations can be accepted at this time. An association request with the same parameters may succeed at a later time.
		2 – protocol-version- not-supported	The maximum number of simultaneous associations has been reached. An association request with the same parameters may succeed at a later time.
	3 – DICOM UL service-provider (presentation related function)	1 – temporary- congestion	
		2 – local-limit- exceeded	-

4.2.1.4.1. Export

4.2.1.4.1.1. Description and Sequencing of Activities

After requesting storage commitment the BV Family AE will accept an association for the storage commitment report.

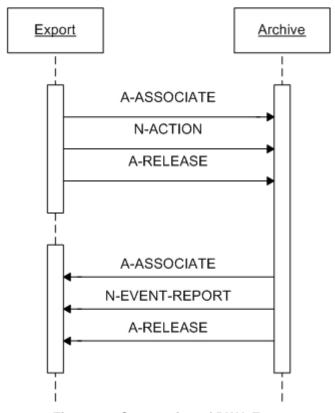


Figure 10: Sequencing of RWA Export

4.2.1.4.1.2. Accepted Presentation Contexts

The BV Family AE will accept presentation contexts as shown in Table 39.

Table 39: Acceptable Presentation Contexts for Export

Presentation Context Table					
Abstra	ct Syntax	Transf	fer Syntax	Role	Extended
Name	UID	Name List	UID List	Role	Negotiation
Storage	1.2.840.10008.	ELE	1.2.840.10008.1.2.1	SCU	None
Commitment	1.20.1	ILE	1.2.840.10008.1.2		
Push Model		EBE	1.2.840.10008.1.2.2		

The BV Family AE will only accept the SCU role (which must be proposed via SCP/SCU Role Selection Negotiation) within a Presentation Context for the Storage Commitment Push Model SOP Class.

4.2.1.4.1.3. SOP Specific Conformance for SOP Classes

4.2.1.4.1.3.1. Storage Commitment Push Model

The behavior of the BV Family AE when receiving Event Types within the N-EVENT-REPORT is summarized in Table 40.

Table 40: Storage Commitment - N-EVENT-REPORT Behavior

Event Type Name	Event Type ID	Behavior
Storage Commitment Request Successful	1	The Referenced SOP Instances under Referenced SOP Sequence (0008,1199) are marked within the database as "Stored & Committed (SC)" to the value of Retrieve AE Title (0008,0054).
Storage Commitment Request Complete – Failures Exist	2	In case of a "Failure Exist" situation (Referenced SOP Instances under Failed SOP Sequence (0008,1198)), all of the stored SOP Instances for that examination are considered as failed for storage commitment. A send job that failed storage commitment will not be automatically restarted but can be resumed by the user.

The status response behavior of the BV Family AE is as summarized in Table 41.

Table 41: Storage Commitment - N-EVENT-REPORT Status Response

Service Status	Code	Further Meaning	Description
Success	0000	Success	The BV Family AE has completed the operation successfully.
Failure	*	Any other Failure status code	The association is aborted and the storage commit N- EVENT-REPORT is marked as failed.

4.2.2. VF Surgical Workstation AE

4.2.2.1. SOP Classes

This Application Entity provides Standard Conformance to the following SOP Classes.

Table 42: SOP Classes for VF Surgical Workstation AE

SOP Class Name	SOP Class UID	SCU	SCP
Verification	1.2.840.10008.1.1	No	Yes
Computed Radiography Image Storage	1.2.840.10008.5.1.4.1.1.1	No	Yes
Digital X-Ray Image Storage – for Presentation	1.2.840.10008.5.1.4.1.1.1.1	No	Yes
Digital Mammography X-Ray Image Storage - Pres. SOP	1.2.840.10008.5.1.4.1.1.1.2	No	Yes
Digital Mammography X-Ray Image Storage - Proc. SOP	1.2.840.10008.5.1.4.1.1.1.2.1	No	Yes
CT Image Storage	1.2.840.10008.5.1.4.1.1.2	No	Yes
Ultrasound Multi-frame Image Storage	1.2.840.10008.5.1.4.1.1.3.1	No	Yes
MR Image Storage	1.2.840.10008.5.1.4.1.1.4	No	Yes
Ultrasound Image Storage	1.2.840.10008.5.1.4.1.1.6.1	No	Yes
Secondary Capture Image Storage	1.2.840.10008.5.1.4.1.1.7	No	Yes
Grayscale Softcopy Presentation State Storage	1.2.840.10008.5.1.4.1.1.11.1	No	Yes
X-Ray Angiographic Image Storage	1.2.840.10008.5.1.4.1.1.12.1	No	Yes
X-Ray Radiofluoroscopic Image Storage	1.2.840.10008.5.1.4.1.1.12.2	No	Yes
Specialized X-Ray	1.3.46.670589.2.3.1.1	No	Yes
Stack of X-Ray	1.3.46.670589.2.4.1.1	No	Yes
Volume	1.3.46.670589.5.0.1.1	No	Yes
3D Volume Object	1.3.46.670589.5.0.2.1	No	Yes
Surface	1.3.46.670589.5.0.3.1	No	Yes
MR Cardio	1.3.46.670589.5.0.8.1	No	Yes
CT Synthetic Image	1.3.46.670589.5.0.9	No	Yes
MR Synthetic Image	1.3.46.670589.5.0.10	No	Yes
MR Cardio Analysis	1.3.46.670589.5.0.11.1	No	Yes
CX Synthetic Image	1.3.46.670589.5.0.12	No	Yes
Perfusion	1.3.46.670589.5.0.13	No	Yes
Perfusion Analysis	1.3.46.670589.5.0.14	No	Yes
Patient Root Query/Retrieve Information Model – FIND	1.2.840.10008.5.1.4.1.2.1.1	Yes	No
Patient Root Query/Retrieve Information Model – MOVE	1.2.840.10008.5.1.4.1.2.1.2	Yes	No
Study Root Query/Retrieve Information Model – FIND	1.2.840.10008.5.1.4.1.2.2.1	Yes	No
Study Root Query/Retrieve Information Model – MOVE	1.2.840.10008.5.1.4.1.2.2.2	Yes	No
Patient/Study Only Query/Retrieve Information Model – FIND	1.2.840.10008.5.1.4.1.2.3.1	Yes	No
Patient/Study Only Query/Retrieve Information Model – MOVE	1.2.840.10008.5.1.4.1.2.3.2	Yes	No

4.2.2.2. Association Policies

4.2.2.2.1. General

The DICOM standard application context shall be specified.

Table 43: DICOM Application Context

Application Context Name	1.2.840.10008.3.1.1.1

4.2.2.2.2. Number of Associations

The VF Surgical Workstation AE may initiate and accept one association simultaneously.

Table 44: Number of Associations as an Association Initiator for VF Surgical Workstation AE

Table 45: Number of Associations as an Association Acceptor for VF Surgical Workstation AE

Maximum number of simultaneous associations	configurable
---	--------------

4.2.2.2.3. Asynchronous Nature

The VF Surgical Workstation AE does not support asynchronous operations and will not perform asynchronous window negotiation.

4.2.2.2.4. Implementation Identifying Information

For identification of the VF Surgical Workstation AE the following Implementation Class UID and Implementation Version Name are supplied.

Table 46: DICOM Implementation Class and Version for VF Surgical Workstation AE

Implementation Class UID	1.3.46.670589.5.2.23
Implementation Version Name	ViewForum R6.3

4.2.2.2.5. Communication Failure Handling

The behavior of the AE during communication failure is summarized in Table 47.

Table 47: Communication Failure Behavior

Exception	Behavior
ARTIM Timeout	The job fails in case of association setup. The reason is logged and reported to the operator.
Reply Timeout	The job fails and the association is aborted. The reason is logged and reported to the operator.
Association Timeout	The association is released.
Association Aborted	The job fails. The reason is logged and reported to the operator.

4.2.2.3. Association Initiation Policy

This describes the conditions under which the AE will initiate an association.

4.2.2.3.1. Query/Retrieve Image

4.2.2.3.1.1. Description and Sequencing of Activities

For viewing images, the operator can use the VF Surgical Workstation AE to query a remote archive and select the images to retrieve. The VF Surgical Workstation AE then sends a retrieve request and accepts the related images.

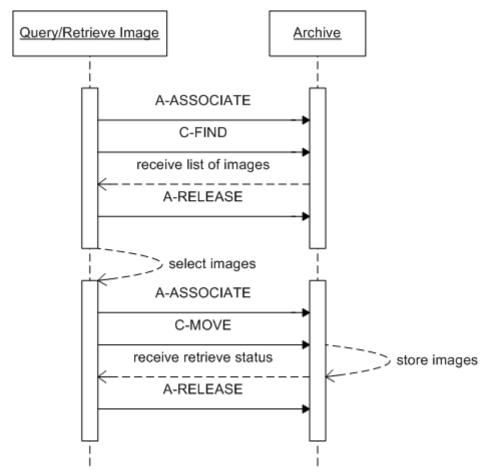


Figure 11: Sequencing of RWA Query/Retrieve Image

The operator queries a remote archive, using the query tool in the data handling facility. The VF Surgical Workstation AE initiates an association to the selected peer entity (Archive) and uses it to send Query (C-FIND) requests and receive subsequent responses. The association is released when the execution of the query completes and the Query/Retrieve dialog on the GUI is closed. The matching images are then displayed in a patient folder for the remote archive.

The required images can now be selected for copying to the BV Family, using the copy tool in the data handling facility. For each copy request the VF Surgical Workstation AE initiates an association to the selected peer entity (Archive) and uses it to send Retrieve (C-MOVE) requests and receive subsequent responses; an examination may contain both images and presentation states. The association is released after the final Retrieve (C-MOVE) response for the related request has been received (no more pending).

4.2.2.3.1.2. Proposed Presentation Contexts

For Query/Retrieve Image the VF Surgical Workstation AE will propose the following presentation contexts.

Table 48: Proposed Presentation Contexts for Query/Retrieve Image

	Presentation Context Table						
Abstract Syntax		Transfer Syntax			Extended		
Name	UID	Name List UID List		Role	Negotiation		
Patient Root Query/Retrieve Information Model – FIND	1.2.840.10008.5.1.4.1.2	ELE ILE EBE	1.2.840.10008.1.2.1 1.2.840.10008.1.2 1.2.840.10008.1.2.2	SCU	None		
Study Root Query/Retrieve Information Model – FIND	1.2.840.10008.5.1.4.1.2	ELE EBE ILE	1.2.840.10008.1.2.1 1.2.840.10008.1.2.2 1.2.840.10008.1.2	SCU	None		
Patient/Study Only Query/Retrieve Information Model – FIND	1.2.840.10008.5.1.4.1.2	ELE ILE EBE	1.2.840.10008.1.2.1 1.2.840.10008.1.2 1.2.840.10008.1.2.2	SCU	None		
Patient Root Query/Retrieve Information Model – MOVE	1.2.840.10008.5.1.4.1.2	ELE ILE EBE	1.2.840.10008.1.2.1 1.2.840.10008.1.2 1.2.840.10008.1.2.2	SCU	None		
Study Root Query/Retrieve Information Model – MOVE	1.2.840.10008.5.1.4.1.2	ELE ILE EBE	1.2.840.10008.1.2.1 1.2.840.10008.1.2 1.2.840.10008.1.2.2	SCU	None		
Patient/Study Only Query/Retrieve Information Model – MOVE	1.2.840.10008.5.1.4.1.2	ELE ILE EBE	1.2.840.10008.1.2.1 1.2.840.10008.1.2 1.2.840.10008.1.2.2	SCU	None		
Any other defined SOP class		ELE ILE EBE	1.2.840.10008.1.2.1 1.2.840.10008.1.2 1.2.840.10008.1.2.2	SCU	None		

Note: For performance reasons the ELE transfer syntax is preferred.

4.2.2.3.1.3. SOP Specific Conformance for SOP Classes

This section includes the SOP specific behavior, i.e. error codes, error and exception handling, time-outs, etc. The information shall be as described in the SOP specific Conformance Statement section of [DICOM] PS 3.4 (or relevant private SOP definition). It shall include the content of any extended negotiation. Keys shall be specified including how they are used (matching, return keys, interactive query, whether they are displayed to the user, universal and/or list matching, etc.).

4.2.2.3.1.3.1. Query/Retrieve Information Model – FIND

The VF Surgical Workstation AE will not generate queries containing optional keys. The VF Surgical Workstation AE will not generate relational queries.

In the following table the supported query keys for each query level are described. Universal matching shall be supported as default.

Table 49: Supported Query Keys

Query Level	Query Key	Type of Matching	
Query Level	Name	Tag	Type of Matching
Patient	Patient's Name	0010,0010	Wild Card/ Universal
	Patient ID	0010,0020	Wild Card/ Universal
	Patient's Birth Date	0010,0030	-
	Patient's Sex	0010,0040	-
Study	Study Date	0008,0020	-
	Study Time	0008,0030	-
	Accession Number	0008,0050	-
	Modalities in Study	0008,0061	-
	Referring Physician's Name	0008,0090	-
	Study Description	0008,1030	-
	Study Instance UID	0020,000D	-
	Study ID	0020,0010	-
Series	Modality	0008,0060	-
	Station Name	0008,1010	-
	Performing Physician's Name	0008,1050	-
	Body Part Examined	0018,0015	-
	Protocol Name	0018,1030	-
	Series Instance UID	0020,000E	-
	Series Number	0020,0011	-
	Performed Procedure Step Start Date	0040,0244	-
	Performed Procedure Step ID	0040,0253	-
Image	SOP Class UID	0008,0016	-
	SOP Instance UID	0008,0018	-
	Content Date	0008,0023	-
	Content Time	0008,0033	-
	Instance Number	0020,0013	-

Do note that the query results screen will display all patients that have an EMPTY Patient ID as one patient entry.

All details regarding the specific conformance, including response behavior to all status codes, both from an application level and communication errors are provided in Table 50.

Table 50: C-FIND Command Response Status Handling Behavior

Service Status	Code	Further Meaning	Behavior
Success	0000	Matching is complete	The find results are displayed.
Failure	A700	Refused – Out of resources	No find results are displayed. The reason is logged.
	A900	Failed - Identifier does not match SOP class	No find results are displayed. The reason is logged.
	Cxxx	Failed – Unable to process	No find results are displayed. The reason is logged.

Service Status	Code	Further Meaning	Behavior
Cancel	FE00	Matching terminated due to Cancel Request	No find results are displayed. The reason is logged.
Pending	FF00	Matches are continuing – Current match is supplied and any optional keys were supported in the same manner as required keys	The find command continues.
	FF01	Matches are continuing – Warning that one or more optional keys were not supported for existence and/or matching for this identifier	The find command continues.

4.2.2.3.1.3.2. Query/Retrieve Information Model – MOVE

The VF Surgical Workstation AE provides standard conformance.

All details regarding the specific conformance, including response behavior to all status codes, both from an application level and communication errors are provided in Table 51.

Table 51: C-MOVE Command Response Status Handling Behavior

Service Status	Code	Further Meaning	Behavior
Success	0000	Sub-operations complete – No Failures	The move job is marked as completed. The association is released.
Failure	A701	Refused – Out of Resources – Unable to calculate number of matches	The move job is marked as failed. The association is released. The reason is logged and reported to the user.
	A702	Refused – Out of Resources – Unable to perform Sub- operations	The move job is marked as failed. The association is released. The reason is logged and reported to the user.
	A801	Refused – Move Destination unknown	The move job is marked as failed. The association is released. The reason is logged and reported to the user.
	A900	Failed - Identifier does not match SOP class	The move job is marked as failed. The association is released. The reason is logged and reported to the user.
	Cxxx	Failed – Unable to process	The move job is marked as failed. The association is released. The reason is logged and reported to the user.
Cancel	FE00	Sub-operations terminated due to Cancel Indication	The move job is marked as failed. The association is released. The reason is logged and reported to the user.
Warning	B000	Sub-operations complete – One or more Failures	The move job is marked as completed. The association is released.
Pending	FF00	Sub-operations are continuing	The move job continues.

4.2.2.4. Association Acceptance Policy

4.2.2.4.1. Query/Retrieve Image

4.2.2.4.1.1. Description and Sequencing of Activities

For viewing images, the VF Surgical Workstation AE accepts the retrieved images.

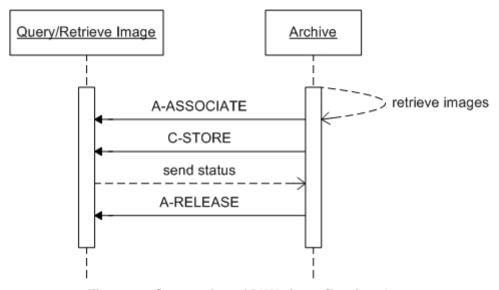


Figure 12: Sequencing of RWA Query/Retrieve Image

For each retrieve request (selected from query results) the VF Surgical Workstation AE accepts an association from the selected peer entity (Archive) and uses it to receive image Storage (C-STORE) requests and send subsequent responses. On request of the Storage SCU (Archive) the association is released.

4.2.2.4.1.2. Accepted Presentation Contexts

The VF Surgical Workstation AE will accept Presentation Contexts as shown in Table 52.

Table 52: Acceptable Presentation Contexts for Query/Retrieve Image

Presentation Context Table					
Abstrac	t Syntax	Role	Extended		
Name	UID	Name List	UID List	Kole	Negotiation
Any defined	SOP class	ELE	1.2.840.10008.1.2.1	SCP	None
		EBE	1.2.840.10008.1.2.2		
		ILE	1.2.840.10008.1.2		

Note: For performance reasons the ELE transfer syntax is preferred and shall be chosen in case multiple transfer syntaxes are proposed in the association negotiation.

The VF Surgical Workstation AE shall accept aal contexts in the intersection of the proposed and acceptable presentation contexts. This means that the VF Surgical Workstation AE accepts multiple proposed presentation contexts with the same SOP class but different transfer syntaxes.

There is no check for duplicate contexts, and these will therefore be accepted.

4.2.2.4.1.3. SOP Specific Conformance for SOP Classes

4.2.2.4.1.3.1. Verification

The VF Surgical Workstation AE provides standard conformance to the Verification service class.

The behavior of an Application Entity SOP class shall be summarized as shown in Table 53. The standard as well as the manufacturer specific status codes and their corresponding behavior shall be specified.

Table 53: C-ECHO Status Response

Service Status	Code	Further Meaning	Description
Success	0000	Confirmation	Standard verification response.

4.2.2.4.1.3.2. Image Storage

The VF Surgical Workstation AE provides standard level 1 (Base) conformance to the Storage service class.

If the VF Surgical Workstation AE imports an image and during the association negotiation the Presentation State SOP class was not negotiated, then the VF Surgical Workstation AE creates a presentation state instance for the imported image.

The VF Surgical Workstation AE standard supports the Photometric Interpretation MONOCHROME1, MONOCHROME2, and RGB.

The status code behavior is as summarized in Table 54.

Table 54: C-STORE Status Response

Service Status	Code	Further Meaning	Description
Success	0000	Storage is complete	The images are stored in the VF Surgical Workstation AE database.
Failure	A700	Refused – Out of resources	The VF Surgical Workstation AE database is full – recovery from this condition is left to the SCU. The VF Surgical Workstation AE sends a notification, log the condition, and abort the association.
	A900	Error – Data set does not match SOP class	The SOP class of the image(s) does not match the negotiated abstract syntax. The VF Surgical Workstation AE sends a notification, log the condition, and abort the association.
	C000	Error - Cannot understand	The image(s) cannot be parsed. The VF Surgical Workstation AE sends a notification, log the condition, and abort the association.
Warning	B000	Coercion of data elements	N/A
	B006	Elements discarded	N/A
	B007	Data set does not match SOP class	N/A

4.3. Network Interfaces

4.3.1. Physical Network Interface

The BV Family provides DICOM 3.0 TCP/IP Network Communication Support as defined in [DICOM] PS 3.8.

For the BV Family AE the TCP/IP stack is inherited from the VxWorks operating system.

For the VF Surgical Workstation AE the TCP/IP stack is inherited from the Windows XP operating system.

The BV Family supports Ethernet (ISO 8802-3) and IEEE 802.3, 10/100 BASE-T for the printer and image interfaces.

4.3.2. Additional Protocols

No additional protocols are used.

4.4. Configuration

The configuration of a BV Family AE is done by means of a web-based service program, called BV-Scope.

The configuration of a VF Surgical Workstation AE is done by means of a configuration program, which is accessible at start-up (password protected, intended to be used by Philips Customer Support Engineers only).

4.4.1. AE Title/Presentation Address Mapping

An important installation issue is the translation from AE title to Presentation Address. How this is to be performed is described in this section.

4.4.1.1. Local AE Titles

Per default the BV Family AE Application Entity Title is "No Name". At installation the Customer Support Engineer can change the host name. The BV Family AE can be changed independently.

Table 55: AE Title Configuration Table

Application Entity	Default AE Title	Default TCP/IP Port	
BV Family AE	"No Name"	104	
		8104 (BV Family AE (fixed)	
VF Surgical Workstation AE	"VF1"	3010	

Note that the TCP/IP port addresses are not configurable.

4.4.1.2. Remote AE Title/Presentation Address Mapping

4.4.1.2.1. Remote Association Initiators

The following information must be provided for all relevant remote applications that are able to initiate DICOM associations to the BV Family.

- The Application Entity Title.
- The host name/IP address on which the remote application resides
- The port number at which the remote application has to send association requests
- The SOP classes and transfer syntaxes for which the VF Surgical Workstation AE accepts associations.

4.4.1.2.2. Remote Association Acceptors

The following information must be provided for all relevant remote applications that are able to accept DICOM associations from BV Family AE:

- The Application Entity Title.
- The host name/IP address on which the remote application resides.
- The port number at which the remote application accepts association requests.

4.4.2. Parameters

The specification of important operational parameters, and if configurable, their default value and range, are specified here.

The configuration parameters are given in Table 56, categorized in the following sections:

- Local system Configurable Parameters of the BV Family AE
- Export Target(s) (Store) Configurable Parameters
- Export Target(s) (Print) Configurable Parameters
- Worklist Management Target Configurable Parameters
- MPPS Target Configurable Parameters
- Storage commit (N-EVENT-REPORT) Parameters

Table 56: Configuration Parameters table for BV Family AE

F	Parameter	Configurable	Default Value, comment
Local System Parameters			
AE Title		Yes	"No Name"
Host Name		Yes	"No Name"
IP Address		Yes	0.0.0.0
Sı	ubnet Mask	Yes	0.0.0.0
Def	ault Gateway	Yes	0.0.0.0
Interp	polation (on/off)	Yes	On
Ma	ax. PDU size	Yes	28672 Bytes (4256 kb)
Receive	Message Timeout	Yes	60 [s] (03600 s)
Associat	ion Close Timeout	Yes	1 [s] (03600 s)
Associat	ion Reply Timeout	Yes	60 [s] (03600 s)
Association	on Release Timeout	Yes	60 [s] (03600 s)
Networ	rk Write Timeout	Yes	60 [s] (03600 s)
Network	Connect Timeout	Yes	60 [s] (03600 s)
Network	Inactivity Timeout	Yes	60 [s] (03600 s)
Export Target(s) (Store) Parameters			eters
	AE Title	Yes	"No Name"
	Name	Yes	Max. 25 char. Unique
I	P Address	Yes	0.0.0.0
Р	ort number	Yes	104
	Туре	Yes	STORE
Storage Commit	AE Title	Yes	"No Name"
J	IP Address	Yes	0.0.0.0
	Port number	Yes	104
	Enable/Disable	Yes	Disable
	Export Targ	et(s) (Print) Parame	eters
	AE Title	Yes	"No Name"
	Name	Yes	Max. 25 char. Unique
	P Address	Yes	0.0.0.0
Р	ort number	Yes	104
	Type	Yes	PRINT
F	Printer type	Yes	Predefined List
	inter Priority	Yes	LOW
	n Destination	Yes	CURRENT
	n Orientation	Yes	PORTRAIT
	Film Size	Yes	CURRENT, depending on Printer Type
Во	rder Density	Yes	BLACK
	r Density Value	Yes	1
	ber of Copies	Yes	1
	nification Type	No	Depending on Printer Type
g.			

Parameter	Configurable	Default Value, comment
Smoothing Type	No	Depending on Printer Type
Minimum Density	No	Depending on Printer Type
Maximum Density	No	Depending on Printer Type
Empty Image Density	No	Depending on Printer Type
Polarity	No	Depending on Printer Type
Trim	No	Depending on Printer Type
Configuration Information	No	Depending on Printer Type
Modality Worklist M	anagement Target	Parameters
AE Title	Yes	"No Name"
Name	Yes	Max. 25 char. Unique
IP Address	Yes	0.0.0.0
Port number	Yes	104
Туре	Yes	MWL
Select Query	Yes	Predefined Query List, maximum 4 items in the list
Define Query	Yes	Defines the queries that can be selected
MPPS T	Target Parameters	
AE Title	Yes	"No Name"
Name	Yes	Max. 25 char. Unique
IP Address	Yes	0.0.0.0
Port number	Yes	104
Туре	Yes	MPPS
Automatic MPPS	Yes	If configured, always start MPPS panel directly after selection of Export function
Protocol Names	Yes	List with Protocol Names that can be selected in the MPPS panel
Storage commit (N-	EVENT-REPORT) I	Parameters
AE Title	Yes	Local System AE-Title
IP Address	Yes	Local System IP address
Port number	No	Fixed: 8104

Note: Parameters that are part of a specific DICOM IOD are specified in section 4 and 8 $\,$

Table 57: Configuration Parameters table for VF Surgical Workstation AE

Parameter	Configurable	Default Value			
General Parameters					
Time-out waiting for acceptance or rejection Response to an Association Open Request. (Application Level timeout)	No	-			
General DIMSE level time-out values	No	-			
Time-out waiting for response to TCP/IP connect request. (Low-level timeout)	No	-			
Time-out waiting for acceptance of a TCP/IP message over the network. (Low-level timeout)	No	-			
Time-out for waiting for data between TCP/IP packets. (Low-level timeout)	No	-			
Any changes to default TCP/IP settings, such as configurable stack parameters.	No				
Local Configurable AE Specific Pa	arameters				
Size constraint in maximum object size (see note 1)	No	-			
Maximum PDU size the AE can receive	Yes	0 (unlimited)			
Maximum PDU size the AE can send	No	-			
AE specific DIMSE level time-out values	No	-			

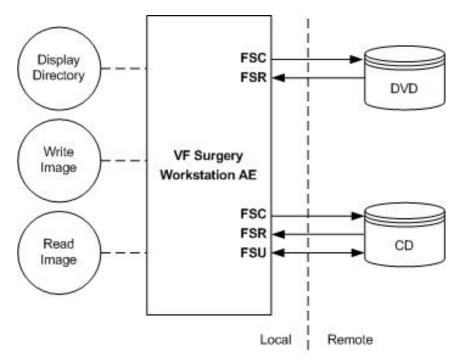
Parameter	Configurable	Default Value
Number of simultaneous Associations by Service and/or SOP Class	No	-
SOP Class support	Yes	none
Transfer Syntax support	Yes	ILE (fixed), ELE, EBE configurable
Remote Configurable AE Specific F	Parameters	
Size constraint in maximum object size (see note 1)	No	-
Maximum PDU size the AE can receive	Yes	0 (unlimited)
Maximum PDU size the AE can send	No	-
AE specific DIMSE level time-out values	No	-
Number of simultaneous Associations by Service and/or SOP Class	No	-
SOP Class support (e.g. Multi-frame vs single frame vs SC support), when configurable	Yes	none
Transfer Syntax support, e.g. JPEG, Explicit VR, when configurable	Yes	ILE (fixed), ELE, EBE configurable

5. MEDIA INTERCHANGE

5.1. Implementation Model

5.1.1. Application Data Flow Diagram

The media interchange implementation of the BV Family is implemented in the VF Surgical Workstation AE. Figure 13 shows the Media Interchange Application Data Flow as a functional overview of the VF Surgical Workstation AE for CD and DVD.



DICOM Standard Interface

Figure 13: Application Data Flow Diagram for CD and DVD

The next Table 64 shows the Media Interchange overview of the VF Surgical Workstation AE and the supporting roles for CD, DVD and USB media. The next Table shows the supported Media Services.

Table 58: Media Services

Madia Starage Application Brafile	Write Files		Read Files
Media Storage Application Profile	(FSC)	(FSU)	(FSR)
D	VD Disk		
General Purpose DVD Interchange with JPEG	Yes	No	Yes
CE	D – R Disk		
General Purpose CD-R	Yes	Yes	Yes
U:	SB Media		
General Purpose USB Media Interchange with JPEG	Yes	Yes	Yes

Note: After data is written to DVD, the DVD is finalized; the finalized DVD can now be read on mostly every DVD reader. Currently the next services are supported:

FSC service for CD- $\dot{R}(W)$ and DVD + R(W) and USB media; and the

FSR service accepts for DVD both DVD + R(W) and DVD - R(W) media, CD-R(W) and USB media. FSU service for CD-R(W) and USB media.

Not supported are the Media DVD -R / -RW for the FSC service.

The VF Surgical Workstation AE will act as a FSR, for CD, DVD and USB media, when reading the directory of the medium. The VF Surgical Workstation AE will act as a FSC / FSU for a CD and as FSC for DVD, when writing the selected images in a patient folder onto the medium.

The VF Surgical Workstation AE supports the media profiles as shows in the Table below:

Table 59: Media Profiles supported by VF Surgical Workstation AE

Application Profile	CD	DVD+RW / DVD+R	USB media
General Purpose	STD-GEN-CD	STD-GEN-DVD	STD-GEN-USB

Note; DVD-R and DVD-RW can be read but are not supported for writing.

Supported Photometric Interpretations

The VF Surgical Workstation AE supports images with the following DICOM Photometric Interpretations as shows in the Table below:

Table 60: Photometric interpretations supported by VF Surgical Workstation AE

Photometric Interpretation	Import	Export	Viewing
MONOCHROME1	YES	YES	YES
MONOCHROME2	YES	YES	YES
PALETTE COLOR	YES	YES	NO
RGB	YES	YES	YES
YBR_FULL	YES	YES	NO
YBR_FULL_422 (see note)	YES	YES	NO
YBR_PARTIAL_422	YES	YES	NO
YBR_RCT	YES	YES	NO
YBR_ICT	YES	YES	NO

Note: if the photometric interpretation YBR_FULL_422 is used in combination with transfer syntax JPEG-lossy then the pixel data is converted to RGB on import.

The system proposes the transfer syntaxes mentioned in Table below.

Table 61: Transfer Syntaxes of DVD/CD supported by VF Surgical Workstation AE

Abstract Syntax		Transfer Syntax		Role	Extended
Name	UID	Name List (note)	UID List		Negotiation
See Note	See Note	ILE ELE EBE	1.2.840.10008.1.2 1.2.840.10008.1.2.1 1.2.840.10008.1.2.2	SCU	None

Note: any of the standard image storage and private SOP classes mentioned before. The preferred transfer syntax is ELE.

The VF Surgical Workstation AE supports images with Lossy image compression via JPEG as described as shows in the Table below.

Table 62: JPEG coding supported by VF Surgical Workstation AE

DICOM Transfer Syntax UID	JPEG coding process	JPEG description
1.2.840.10008.1.2.4.50	1	Lossy, Baseline (JPEG 8 Bit Image Compression)

Note: Lossy Compression is only supported for images with photometric interpretation RGB and YBR_FULL_422 and therefore VF Surgical Workstation AE supports this only for Ultrasound Images.

5.1.2. Functional Definitions of AE's

The VF Surgical Workstation AE implements the following functions for DICOM media.

DICOM Media Storage Service Class for CD, DVD and USB media

The VF Surgical Workstation AE can perform the CD-R DICOM Media Storage service as SCU, with capabilities for:

RWA Display Directory (as FSR),

RWA Write Images (as FSC / FSU), and

RWA Read Images (as FSR).

The VF Surgical Workstation AE can perform the DVD DICOM Media Storage service as SCU, with capabilities for:

RWA Display Directory (as FSR),

RWA Write Images (as FSC), and

RWA Read Images (as FSR).

The VF Surgical Workstation AE can perform the USB DICOM Media Storage service as SCU, with capabilities for:

RWA Display Directory (as FSR),

RWA Write Images (as FSC / FSU), and

RWA Read Images (as FSR).

5.1.3. Sequencing of Real World Activities

Whenever DICOM media (CD or DVD) has to be written, the VF Surgical Workstation AE first tries to read the DICOMDIR. The VF Surgical Workstation AE will compile the updated DICOMDIR and any required DICOM images into a CD/DVD session image; this session image will be written to the DICOM media.

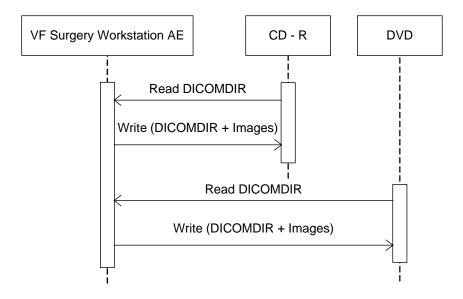


Figure 14: Sequencing of RWA Write Image

Note that after the DVD Media is written the DVD will be finalized by VF Surgical Workstation AE to guarantee the readability on the most DVD reader.

5.1.4. File Meta Information for Implementation Class and Version

The Implementation Class UID and Implementation Version Name are supplied as specified for the VF Surgical Workstation AE for networking.

Conform [DICOM], using File Meta Information Header version 1 requires the File Meta Information Version to be set as specified below.

Table 63: File Meta Information for VF Surgical Workstation AE

File Meta Information Version	00,01
Implementation Class UID	1.3.46.670589.5.2.23
Implementation Version Name	ViewForum R6.3

5.2. AE Specifications

5.2.1. VF Surgical Workstation AE

The VF Surgical Workstation AE provides standard conformance to the DICOM interchange option of the Media Storage service class, and follows the specifications as defined in [DICOM] Media Storage and File Format for Data Interchange (PS 3.10) the Media Storage Application Profiles STD-GEN-CD, STD-GEN-USB-JPEG ([DICOM] PS 3.11) and the Media Storage Application Profiles STD-GEN-DVD-JPEG ([DICOM] PS 3.12) for Reading and Writing.

The VF Surgical Workstation AE supports multi-patient and multi-session for CD/DVD disks, both for reading and writing.

Supported media by VF Surgical Workstation AE are:

For CD: CDR / CD RW with the profile: STD-GEN-CD and

For DVD: DVD+R and DVD+RW with the profile: STD-GEN-DVD-JPEG and the Transfer Syntax ELE uncompressed.

DVD-R and DVD-RW can be read only, but are not supported for writing.

Table 64 shows for each Application Profile in the first column the Real-World Activities in the second column, the roles required for each of these Real-World Activities in the third column, and the related Service Class Option in the fourth column.

Table 64: AE Related Application Profiles, Real-World Activities, and Roles

Supported Application Profile	Real-World Activity	Roles	SC Option
STD-GEN-CD	Display Directory	FSR	Interchange
	Read Image	FSR	Interchange
	Write Image	FSC/ FSU	Interchange
STD-GEN-DVD-JPEG	Display Directory	FSR	Interchange
	Read Image	FSR	Interchange
	Write Image	FSC	Interchange
STD-GEN-USB-JPEG	Display Directory	FSR	Interchange
	Read Image	FSR	Interchange
	Write Image	FSC/ FSU	Interchange

The next table gives an overview of the supported SOP classes that can be read and written according the supported application profile in Table 64.

Table 65: Supported SOP Classes by the Media AE

Abstract Syntax		Tra	ansfer Syntax
Name	UID	Name List	UID List
Media Storage Directory Storage	1.2.840.10008.1.3.10	ELE	1.2.840.10008.1.2.1
Computed Radiography Image Storage	1.2.840.10008.5.1.4.1.1.1		
Digital X-Ray Image Storage – for Presentation	1.2.840.10008.5.1.4.1.1.1.1		
Digital Mammography X-Ray Image Storage - Pres. SOP	1.2.840.10008.5.1.4.1.1.1.2		
Digital Mammography X-Ray Image Storage - Proc. SOP	1.2.840.10008.5.1.4.1.1.1.2.1		
CT Image Storage	1.2.840.10008.5.1.4.1.1.2		
Ultrasound Multi-frame Image Storage	1.2.840.10008.5.1.4.1.1.3.1		
MR Image Storage	1.2.840.10008.5.1.4.1.1.4		
Ultrasound Image Storage	1.2.840.10008.5.1.4.1.1.6.1		
Secondary Capture Image Storage	1.2.840.10008.5.1.4.1.1.7		
Grayscale Softcopy Presentation State Storage	1.2.840.10008.5.1.4.1.1.11.1		
X-Ray Angiographic Image Storage	1.2.840.10008.5.1.4.1.1.12.1		

Abstract Syntax		Tra	ansfer Syntax
Name	UID	Name List	UID List
X-Ray Radiofluoroscopic Image Storage	1.2.840.10008.5.1.4.1.1.12.2		
X-Ray Specialization	1.3.46.670589.2.3.1.1		
Stack of X-Ray	1.3.46.670589.2.4.1.1		
Volume	1.3.46.670589.5.0.1.1		
3D Volume Object	1.3.46.670589.5.0.2.1		
Surface	1.3.46.670589.5.0.3.1		
Cardio	1.3.46.670589.5.0.8.1		
CT Synthetic Image	1.3.46.670589.5.0.9		
MR Synthetic Image	1.3.46.670589.5.0.10		
MR Cardio Analysis	1.3.46.670589.5.0.11.1		
CX Synthetic Image	1.3.46.670589.5.0.12		
Perfusion	1.3.46.670589.5.0.13		
Perfusion Analysis	1.3.46.670589.5.0.14		

5.2.1.1. File Meta Information for the VF Surgical Workstation AE

This section shall contain the values of the file Meta information that pertain to the Application Entity (see PS 3.10).

The Source Application Entity Title is configurable (ref. section 5.3.1).

5.2.1.2. Real-World Activities

The first sentence in this section shall state the roles and the Media Storage Service Class options supported by the VF Surgical Workstation AE.

5.2.1.2.1. Display Directory

When a Database Open action is initiated on DICOM media then the VF Surgical Workstation AE acts as an FSR using the interchange option to read the DICOMDIR of the DICOM media.

This will result in an overview of the Patients, Studies, Series, and Images on the GUI.

5.2.1.2.1.1. Media Storage Application Profile

As depicted in Table 64, the VF Surgical Workstation AE supports the RWA Display Directory for STD-GEN-DVD-JPEG, STD-GEN-USB-JPEG and the STD-GEN-CD Application Profiles.

5.2.1.2.1.1.1. Options

The mandatory DICOMDIR keys are required for the correct display of directory information. The display is structured according the DICOM Composite Information Model: Patient, Study, Series, and Image.

5.2.1.2.2. Read Image

When an image transfer from DICOM media is initiated then the VF Surgical Workstation AE acts as an FSR using the interchange option to import SOP instances from the DICOM media.

5.2.1.2.2.1. Media Storage Application Profile

As depicted in Table 64, the VF Surgical Workstation AE supports the RWA Read Image for STD-GEN-CD, STD-GEN-USB-JPEG and STD-GEN-DVD-JPEG Application Profiles.

5.2.1.2.2.1.1. Options

The mandatory attributes of the DICOM images are required for the correct storage of the images in the local database. Optional attributes and retired/private attributes are stored too – if present; this is equivalent with the level 2 (Full) conformance for the Storage service class in the Network support.

5.2.1.2.3. Write Image

When an image transfer to DICOM media is initiated then the VF Surgical Workstation AE acts as an FSC using the interchange option to write SOP instances on the DICOM media.

5.2.1.2.3.1. Media Storage Application Profile

As depicted in Table 64, the VF Surgical Workstation AE supports the RWA Write Image for STD-GEN-CD, STD-GEN-USB-JPEG and STD-GEN-DVD-JPEG Application Profiles.

Note that the VF Surgical Workstation AE only supports writing on DVD+R(W) media, not DVD-R(W) media.

5.2.1.2.3.1.1. Options

The DICOMDIR file will be extended when new images are written. In case some attributes are not present in an image but are specified as mandatory in the DICOMDIR definition of DICOM media, a generated value will be filled in.

Implementation remarks an restrictions

When writing the DICOMDIR records, key values are generated when no value of the corresponding attribute is supplied, according to the following table.

Table 66: Generated Keys

Key	Tag	Generated Value			
	Patient Keys				
Patient ID	0010,0020	At import the VF Surgical Workstation AE each time creates a new value based on the Study Instance UID for each new study written to DICOM media (even if this study belongs to a patient recorded earlier). Otherwise the default generated value shall be a succession of "UNKNOWN", the Patient's Name, the Patient's Birth Date, and the Patient's Sex, concatenated by using underscore characters.			
		Study Keys			
Study Date	0008,0020	Current date.			
Study Time	0008,0030	Current time.			
Study ID	0020,0010	"UNKNOWN"			
		Series Keys			
Series Number	0020,0011	1			
		Image Keys			
Instance Number	0020,0013	1			

The default value for (0028,1040) Pixel Intensity Relationship is set to DISP.

The VF Surgical Workstation AE can write volumes of the media to that media.

If multi media is required then the VF Surgical Workstation AE asks for a new media.

5.3. Augmented and Private Application Profiles

5.3.1. Augmented Application Profiles

5.3.1.1. Augmented Application Profile AUG-GEN-DVD-JPEG

5.3.1.1.1. SOP Class Augmentations

As augmentation to the STD-GEN-DVD-JPEG application profile, also the SOP classes as per following table are supported.

Table 67: Additional SOP Classes supported by AUG-GEN-DVD-JPEG

SOP Class Name	SOP Class UID
X-Ray Specialization	1.3.46.670589.2.3.1.1
Stack of X-Ray	1.3.46.670589.2.4.1.1
Volume	1.3.46.670589.5.0.1.1
3D Volume Object	1.3.46.670589.5.0.2.1
Surface	1.3.46.670589.5.0.3.1
Cardio	1.3.46.670589.5.0.8.1
CT Synthetic Image	1.3.46.670589.5.0.9
MR Synthetic Image	1.3.46.670589.5.0.10
MR Cardio Analysis	1.3.46.670589.5.0.11.1
CX Synthetic Image	1.3.46.670589.5.0.12
Perfusion	1.3.46.670589.5.0.13
Perfusion Analysis	1.3.46.670589.5.0.14

5.3.1.1.2. Directory Augmentations

Not applicable.

5.3.1.1.3. Other Augmentations

Not applicable.

5.3.2. Private Application Profiles

Not applicable.

5.4. Media Configuration

Any configuration issues may be found in the Networking section 4.4.

6. SUPPORT OF CHARACTER SETS

Following table lists the supported character sets of the BV Family.

Table 68: Supported DICOM Character Sets of the BV Family

Character Set Description	Defined Term	ESC Sequence	ISO Registration Number	Code Element	Character Set
	Single-byte C	haracter Sets w	vithout Code Exte	ensions	
Default repertoire	-	-	ISO-IR 6	G0	ISO 646
Latin alphabet No. 1	ISO_IR 100	-	ISO-IR 6	G0	ISO 646
		-	ISO-IR 100	G1	Supplementary set of ISO 8859
	Single-byte Character Sets with Code Extensions				
Default repertoire	ISO 2022 IR 6	ESC 02/08 04/02	ISO-IR 6	G0	ISO 646
Latin alphabet No. 1	ISO 2022 IR 100	ESC 02/08 04/02	ISO-IR 6	G0	ISO 646
		ESC 02/13 04/01	ISO-IR 100	G1	Supplementary set of ISO 8859

If a WLM query response includes a Person Name attribute containing character code 5C (i.e. BACKSLASH "\" in ISO-IR 6) then all characters behind the character code 5C will be omitted (at GUI and export, i.e. will still be present in MPPS).

Unsupported character sets will be accepted, though all characters will be displayed as per ISO_IR 100, not conform with the actual character set specification.

- The behavior when an unsupported character set is received shall be documented.
- Character set configuration capabilities, if any, shall be specified.
- Mapping and/or conversion of character sets across services and instances shall be specified.
- Query capabilities for attributes that include non-default character sets, both for the Worklist service class and the Query service class, shall be specified. Behavior of attributes using extended character sets by a C-FIND, both as SCU and SCP request and response, shall be specified. In particular the handling of Person Names (VR of PN) shall be specified.
- The presentation of the characters to a user, i.e. capabilities, font limitations and/or substitutions shall be specified.

7. SECURITY

7.1. Security Profiles

7.1.1. Attribute Confidentiality Profiles

7.1.1.1. The Basic Application Level Confidentiality Profile

The VF Surgical Workstation AE conforms to the Basic Application Level Confidentiality Profile as de-identifier.

De-identified SOP Instances will be created on DICOM Media if specified by the user.

No instances of he Encrypted Attributes Data Set are created. No Transfer Syntaxes are supported for encoding/decoding of Encrypted Attributes Data Sets.

The terms used to describe the replacement value in the anonymized patient data can be read as follows:

COPY Same value as in source data

EMPTY The attribute will have a value of zero length.

ANP Attribute Not Present

n.a. Not applicable, the attribute is not contained in the standard IOD of the

VF Surgical Workstation AE

The next table lists the protected data attributes.

Table 69: Basic Application Level Confidentiality Profile Attributes

Name	Tag	VR	Replacement Value
Instance Creator UID	0008,0014	UI	n.a.
SOP Instance UID	0008,0018	UI	COPY
Accession Number	0008,0050	SH	EMPTY
Institution Name	0800,8000	LO	ANP
Institution Address	0008,0081	ST	n.a.
Referring Physician's Name	0008,0090	PN	EMPTY
Referring Physician's Address	0008,0092	ST	n.a.
Referring Physician's Telephone Numbers	0008,0094	SH	n.a.
Station Name	0008,1010	SH	COPY
Study Description	0008,1030	LO	COPY
Series Description	0008,103E	LO	COPY
Institutional Department Name	0008,1040	LO	n.a.
Physician(s) of Record	0008,1048	PN	n.a.
Performing Physicians' Name	0008,1050	PN	ANP
Name of Physician(s) Reading Study	0008,1060	PN	n.a.
Operators' Name (Technologist)	0008,1070	PN	COPY
Admitting Diagnoses Description	0008,1080	LO	n.a.
Referenced SOP Instance UID	0008,1155	UI	COPY
Derivation Description	0008,2111	ST	COPY
Patient's Name	0010,0010	PN	EMPTY

Name	Tag	VR	Replacement Value
Patient ID	0010,0020	LO	In Patient Module the Patient ID value is "EMPTY". In the DIRECTORY RECORD: 0 (PATIENT) the Patient ID value has a new generated value
Patient's Birth Date	0010,0030	DA	EMPTY
Patient's Birth Time	0010,0032	TM	COPY
Patient's Sex	0010,0040	CS	EMPTY
Other Patient Ids	0010,1000	LO	COPY
Other Patient Names	0010,1001	PN	COPY
Patient's Age	0010,1010	AS	EMPTY
Patient's Size	0010,1020	DS	COPY
Patient's Weight	0010,1030	DS	COPY
Medical Record Locator	0010,1090	LO	n.a.
Ethnic Group	0010,2160	SH	n.a.
Occupation	0010,2180	SH	n.a.
Additional Patient's History	0010,21B0	LT	n.a.
Patient Comments	0010,4000	LT	n.a.
Device Serial Number	0018,1000	LO	COPY
Protocol Name	0018,1030	LO	COPY
Study Instance UID	0020,000D	UI	COPY
Series Instance UID	0020,000E	UI	COPY
Study ID	0020,0010	SH	EMPTY
Frame of Reference UID	0020,0052	UI	n.a.
Synchronization Frame of Reference UID	0020,0200	UI	n.a.
Image Comments	0020,4000	LT	COPY
Requested Attributes Sequence	0040,0275	SQ	n.a.
UID	0040,A124	UI	n.a.
Content Sequence	0040,A730	SQ	n.a.
Storage Media File-set UID	0088,0140	UI	n.a.
Referenced Frame of Reference UID	3006,0024	UI	n.a.
Related Frame of Reference UID	3006,00C2	UI	n.a.

7.1.1.2. SOP Class Augmentations

DICOM media that have been written with the de-identification feature switched on (anonymized data) will have DICOM-format data.

In case of writing to CD, DVD or USB media, de-identification is supported.

However, when the de-identification feature is active, also Secondary Capture images are written to the DICOM media; it is possible that they contain burned-in patient information.

7.2. Association Level Security

Any calling AE title and/or IP address may open an association shall be specified here.

7.3. Application Level Security

The ViewForum R6.3 supports the HIPAA Audit trail profile.

The ViewForum can create audit messages according to the IHE Basic Security Integration Profile [IHE] to audit activities, to detect non-compliant behavior in the enterprise, and to facilitate detection of improper creation, access, modification and deletion of Protected Health Information (PHI).

These messages may contain information that identifies the patient information.

8. ANNEXES BV FAMILY AE

8.1. IOD Contents

8.1.1. Created SOP Instances for BV Family AE

This section specifies each IOD created by the BV Family AE.

Defined abbreviations are:

ALWAYS the module is always present

CONDITIONAL the module is used under specified condition

ALWAYS the attribute is always present with a value

EMPTY the attribute is always present without any value (attribute sent zero

length)

VNAP the attribute is always present and its Value is Not Always Present

(attribute sent zero length if no value is present)

ANAP the attribute is present under specified condition – if present then it

will always have a value

ANAPCV the attribute is present under specified condition – if present then

its Value is Not Always Present (attribute sent zero length if

condition applies and no value is present)

ANAPEV the attribute is present under specified condition – if present then it

will not have any value

AUTO the attribute value is generated automatically

CONFIG the attribute value source is a configurable parameter COPY the attribute value source is another SOP instance the attribute value is hard-coded in the application IMPLICIT the attribute value source is a user-implicit setting

MPPS the attribute value source is a Modality Performed Procedure Step

MWL the attribute value source is a Modality Worklist USER the attribute value source is explicit user input

8.1.1.1. List of Created Storage SOP Class

The next Table shows the create SOP Classes by BV Family AE.

Table 70: List of created SOP Classes

SOP Class Name	SOP Class UID
X-Ray Angiographic Image Storage SOP Class	1.2.840.10008.5.1.4.1.1.12.1
Secondary Capture Image Storage SOP Class	1.2.840.10008.5.1.4.1.1.7

8.1.1.2. Secondary Capture Image Storage SOP Class

Table 71: Modules of the Secondary Capture Image Storage SOP Class

Information Entity	Module Name	Usage
Patient	Patient Module	ALWAYS

Information Entity	Module Name	Usage
Study	General Study Module	ALWAYS
	Patient Study Module	CONDITIONAL
Series	General Series Module	ALWAYS
Equipment	General Equipment Module	ALWAYS
	SC Equipment Module	ALWAYS
Image	General Image Module	ALWAYS
	Image Pixel Module	ALWAYS
	SC Image Module	ALWAYS
	SOP Common Module	ALWAYS

Table 72: Created Secondary Capture Image Storage SOP Class Attributes

			Presence		
Name	Tag	VR	of Value	Source	Comment
	Patient M	odule (M)			
Patient's Name	0010,0010	PN	ALWAYS	MWL/ USER	-
Patient ID	0010,0020	LO	ALWAYS	MWL/ USER	-
Patient's Birth Date	0010,0030	DA	VNAP	MWL/ USER	-
Patient's Birth Time	0010,0032	TM	VNAP	MWL	-
Patient's Sex	0010,0040	CS	VNAP	MWL/ USER	-
Other Patient IDs	0010,1000	LO	VNAP	MWL	-
Other Patient Names	0010,1001	PN	VNAP	MWL	-
	General Stud	y Module	(M)		
Study Date	0008,0020	DA	ALWAYS	AUTO	Examination date.
Study Time	0008,0030	TM	ALWAYS	AUTO	Examination time (format <hhmm>).</hhmm>
Accession Number	0008,0050	SH	ALWAYS	MWL/ USER	-
Referring Physician's Name	0008,0090	PN	VNAP	MWL	-
Study Description	0008,1030	LO	ALWAYS	MPLICIT / MWL	User selected examination type
Referenced Study Sequence	0008,1110	SQ	ANAP	MWL	-
>Referenced SOP Class UID	0008,1150	UI	ALWAYS	MWL	-
>Referenced SOP Instance UID	0008,1155	UI	ALWAYS	MWL	-
Study Instance UID	0020,000D	UI	ALWAYS	AUTO / MWL	-
Study ID	0020,0010	SH	ALWAYS	EMPTY, AUTO	-
	Patient Study	/ Module (O)		
Patient's Weight	0010,1030	DS	VNAP	MWL	-
	General Serie	es Module	(M)		
Performing Physician's Name	0008,1050	PN	ALWAYS	USER	Can be entered by Physician who makes the Examination
Series Instance UID	0020,000E	UI	ALWAYS	AUTO	-
Series Number	0020,0011	IS	ALWAYS	AUTO	Increasing number that identifies series (run).
Laterality	0020,0060	CS	ALWAYS	EMPTY, AUTO	-
Performed Procedure Step Start Date	0040,0244	DA	ALWAYS	AUTO	Examination date.

Name	Tag	VR	Presence of Value	Source	Comment
Performed Procedure Step Start Time	0040,0245	TM	ALWAYS	AUTO	Examination time (format <hhmm>).</hhmm>
	General Equipm	ent Modul	e (M)		
Manufacturer	0008,0070	LO	ALWAYS	AUTO	Applied value: Philips Medical Systems
Institution Name Station Name	0008,0080 0008,1010	LO SH	ALWAYS ALWAYS	CONFIG CONFIG	Hospital name.
Manufacturer's Model Name	0008,1010	LO	ALWAYS	AUTO	Applied value:
	22.5		(* *)		BV Family
	SC Equipmer		, ,		
Modality	0008,0060	CS	ALWAYS	AUTO	Applied values: OT (Dose report only); XA
Conversion Type	0008,0064	CS	ALWAYS	AUTO	Applied value: DI
Secondary Capture Device ID	0018,1010	LO	ALWAYS	CONFIG	BV System ID.
Secondary Capture Device Manufacturer	0018,1016	LO	ALWAYS	AUTO	Applied value: Philips Medical Systems
Secondary Capture Device Manufacturer's Model Name	0018,1018	LO	ALWAYS	AUTO	Applied value: BV Family
Secondary Capture Device Software Version	0018,1019	LO	ALWAYS	AUTO	Applied value: BV Family R1.7
	General Imag	e Module	(M)		,
Image Type	0008,0008	CS	ALWAYS	AUTO	Applied value: DERIVED\SECON DARY
Instance Number	0020,0013	IS	ALWAYS	AUTO	Generated running number.
Patient Orientation	0020,0020	CS	ALWAYS	AUTO	EMPTY
	Image Pixel	Module (N	1)		
Samples per Pixel	0028,0002	US	ALWAYS	AUTO	Applied value: 1
Photometric Interpretation	0028,0004	CS	ALWAYS	AUTO	Applied value: MONOCHROME2
Rows	0028,0010	US	ALWAYS	AUTO	Applied values: 560 (if interpolation off) 768 (if interpolation on)
Columns	0028,0011	US	ALWAYS	AUTO	Applied value: 1008
Pixel Aspect Ratio	0028,0034	IS	ALWAYS	AUTO	If interpolation off. Applied value: 753 \ 549
Bits Allocated	0028,0100	US	ALWAYS	AUTO	Applied value: 8
Bits Stored	0028,0101	US	ALWAYS	AUTO	Applied value: 8
High Bit	0028,0102	US	ALWAYS	AUTO	Applied value: 7
Pixel Representation	0028,0103	US	ALWAYS	AUTO	Applied value: 0
Pixel Data	7FE0,0010	OW	ALWAYS	AUTO	-
	SC Image I	Module (M)		
Date of Secondary Capture	0018,1012	DA	ALWAYS	AUTO	The date the Secondary Capture Image is captured.
Time of Secondary Capture	0018,1014	TM	ALWAYS	AUTO	The time the Secondary Capture Image is captured.
	SOP Commo	n Module ((M)		

Name	Tag	VR	Presence of Value	Source	Comment
Specific Character Set	0008,0005	CS	ALWAYS	AUTO	Applied value: ISO_IR 100
SOP Class UID	0008,0016	UI	ALWAYS	AUTO	Applied value: 1.2.840 .10008.5.1.4.1.1.7 (Secondary Capture Image Storage)
SOP Instance UID	0008,0018	UI	ALWAYS	AUTO	-

8.1.1.3. X-Ray Angiographic Image Storage SOP Class

Table 73: Modules of the

X-Ray Angiographic Image Storage SOP Class

Information Entity	Module Name	Usage
Patient	Patient Module	ALWAYS
Study	General Study Module	ALWAYS
	Patient Study Module	OPTIONAL
Series	General Series Module	ALWAYS
Equipment	General Equipment Module	ALWAYS
Image	General Image Module	ALWAYS
	Image Pixel Module	ALWAYS
	Cine Module	CONDITIONAL
	Multi-Frame Module	CONDITIONAL
	X-Ray Image Module	ALWAYS
	X-Ray Acquisition Module	ALWAYS
	XA Positioner Module	ALWAYS
	SOP Common Module	ALWAYS

Table 74: Created

X-Ray Angiographic Image Storage SOP Class Attributes

Name	Tag	VR	Presence of value	Source	Comment
	Patient Mo	odule (N	1)		
Patient's Name	0010,0010	PN	ALWAYS	MWL/ USER	-
Patient ID	0010,0020	LO	ALWAYS	MWL/ USER	-
Patient's Birth Date	0010,0030	DA	ALWAYS	MWL/ USER	-
Patient's Birth Time	0010,0032	TM	ANAP	MWL/ USER	(format <hhmm>)</hhmm>
Patient's Sex	0010,0040	CS	ALWAYS	MWL/ USER	-
Other Patient IDs	0010,1000	LO	ANAP	MWL	-
Other Patient Names	0010,1001	PN	ANAP	MWL	-
	General Study	y Modul	e (M)		

Name	Tag	VR	Presence	Source	Comment
33000			of value		
Study Date	0008,0020	DA	ALWAYS	AUTO	Examination date.
Study Time	0008,0030	TM	ALWAYS	AUTO	Examination time (format <hhmm>).</hhmm>
Accession Number	0008,0050	SH	ALWAYS	MWL/ USER	-
Referring Physician's Name	0008,0090	PN	VNAP	MWL	-
Study Description	0008,1030	LO	ALWAYS	IMPLICIT / MWL	User selected examination type
Referenced Study Sequence	0008,1110	SQ	ANAP	MWL	-
>Referenced SOP Class UID	0008,1150	UI	ALWAYS	MWL	-
>Referenced SOP Instance UID	0008,1155	UI	ALWAYS	MWL	-
Study Instance UID	0020,000D	UI	ALWAYS	AUTO / MWL	-
Study ID	0020,0010	SH	ALWAYS	AUTO	EMPTY
	Patient Study	Module	e (O)		
Patient's Weight	0010,1030	DS	ANAP	MWL	-
	General Serie	s Modu	le (M)		
Modality	0008,0060	CS	ALWAYS	AUTO	Applied value: XA
Series Description	0008,103E	LO	ALWAYS	AUTO	User provided description of the series.
Performing Physician's Name	0008,1050	PN	VNAP	MWL/ USER	Can be entered by Physician who makes the Examination
Series Instance UID	0020,000E	UI	ALWAYS	AUTO	-
Series Number	0020,0011	IS	ALWAYS	AUTO	Increasing number that identifies series (run).
Laterality	0020,0060	CS	ALWAYS	AUTO	EMPTY
Performed Procedure Step Start Date	0040,0244	DA	ALWAYS	AUTO	Examination date.
Performed Procedure Step Start Time	0040,0245	TM	ALWAYS	AUTO	Examination time (format <hhmm>).</hhmm>
	General Equipm	ent Mod	dule (M)		
Manufacturer	0008,0070	LO	ALWAYS	AUTO	Applied value: Philips Medical Systems
Institution Name	0800,8000	LO	ALWAYS	CONFIG	Hospital name.
Station Name	0008,1010	SH	ALWAYS	CONFIG	-
Manufacturer's Model Name	0008,1090	LO	ALWAYS	AUTO	Applied value: BV Family
	General Image	e Modu	le (M)		
Content Date	0008,0023	DA	ALWAYS	AUTO	-
Content Time	0008,0033	TM	ALWAYS	AUTO	(format <hhmm>)</hhmm>
Instance Number	0020,0013	IS	ALWAYS	AUTO	-
Patient Orientation	0020,0020	CS	ALWAYS	AUTO	EMPTY
	Image Pixe	el Modu	lle		
Rows	0028,0010	US	ALWAYS	AUTO	Applied values: 560 (if interpolation off) 768 (if interpolation on)

Name	Tag	VR	Presence	Source	Comment
Columns	0028,0011	US	of value ALWAYS	AUTO	Applied value: 792
Pixel Aspect Ratio	0028,0034	IS	ANAP	AUTO	If interpolation
,	·				off. Applied value: 753\549
Pixel Data	7FE0,0010	OW	ALWAYS	AUTO	-
	Cine Mod	dule (C)			
Start Trim	0008,2142	IS	ALWAYS	AUTO	Applied value: 1
Stop Trim	0008,2143	IS	ALWAYS	AUTO	Number of images in the run. Applied value: 1
Recommended Display Frame Rate	0008,2144	IS	ALWAYS	AUTO	Acquisition speed.
Cine Rate	0018,0040	IS	ALWAYS	AUTO	Calculated from acquisition speed.
Frame Time	0018,1063	DS	ALWAYS	AUTO	Calculated from acquisition speed [ms].
	Multi-Frame	Module	(C)		
Number of Frames	0028,0008	IS	ALWAYS	AUTO	Number of exported images in the run.
Frame Increment Pointer	0028,0009	AT	ALWAYS	AUTO	Applied value: 0x00181063 (Frame Time)
	X-Ray Image	Module	e (M)		
Image Type	0008,0008	CS	ALWAYS	AUTO	Applied value: ORIGINAL\PRIM ARY
Samples per Pixel	0028,0002	US	ALWAYS	AUTO	Applied value: 1
Photometric Interpretation	0028,0004	CS	ALWAYS	AUTO	Applied value: MONOCHROME 2
Bits Allocated	0028,0100	US	ALWAYS	AUTO	Applied value: 8
Bits Stored	0028,0101	US	ALWAYS	AUTO	Applied value: 8
High Bit	0028,0102	US	ALWAYS	AUTO	Applied value: 7
Pixel Representation	0028,0103	US	ALWAYS	AUTO	Applied value: 0
Pixel Intensity Relationship	0028,1040	CS	ALWAYS	AUTO	Applied value: LIN
	X-Ray Acquisiti		` '		
KVP	0018,0060	DS	ALWAYS	AUTO	EMPTY
Field of View Shape	0018,1147	CS	ALWAYS	AUTO	Applied value: ROUND
Exposure	0018,1152	IS	ALWAYS	AUTO	EMPTY
Radiation Setting	0018,1155	CS	ALWAYS	AUTO	Applied values: GR, SC
Type of Filters	0018,1161	LO	ALWAYS	AUTO	Applied value: NONE
Intensifier Size	0018,1162	DS	ALWAYS	AUTO	Applied values: 150, 230, 310
Grid	0018,1166	CS	ALWAYS	AUTO	Applied value: IN
Dietones Course to Datasta	XA Positione		٠,,	ALITO	Application
Distance Source to Detector	0018,1110	DS	ALWAYS	AUTO	Applied value: 995
Positioner Motion	0018,1500	CS	ALWAYS	AUTO	EMPTY
Positioner Primary Angle	0018,1510	DS	ALWAYS	AUTO	Applied value: 0

Name	Tag	VR	Presence of value	Source	Comment
Positioner Secondary Angle	0018,1511	DS	ALWAYS	FIXED	Applied value: 0
	SOP Commo	n Modul	e (M)		
Specific Character Set	0008,0005	CS	ALWAYS	AUTO	Applied value: ISO_IR 100
SOP Class UID	0008,0016	UI	ALWAYS	AUTO	Applied value: 1.2.840.10008.5. 1.4.1.1.12.1 (X-Ray Angiography Image Storage)
SOP Instance UID	0008,0018	UI	ALWAYS	AUTO	-

8.1.2. Usage of Attributes from Received IOD's

No specifics; the received IOD's have to be conform DICOM.

8.1.3. Attribute Mapping

The following mapping applies for attributes of the BV Family AE.

Table 75: Attribute Mapping of the BV Family AE

		MP	PS		
Attribute Name	MWL Tag	Create Tag	Set Tag	SC Tag	XA Tag
Specific Character Set (if present)	0008,0005	0008,0005	-	0008,0005	0008,0005
Accession Number	0008,0050	0008,0050	-	0008,0050	0008,0050
Modality	0008,0060	0008,0060	-	0008,0060	0008,0060
Referring Physician's Name	0008,0090	-	-	0008,0090	0008,0090
Referenced Study Sequence	0008,1110	0008,1110	-	0008,1110	0008,1110
> Referenced SOP Class UID	0008,1150	0008,1150	-	-	0008,1150
> Referenced SOP Instance UID	0008,1155	0008,1155	-	-	0008,1155
Referenced Patient Sequence	0008,1120	0008,1120	-	-	-
> Referenced SOP Class UID	0008,1150	0008,1150	-	-	-
> Referenced SOP Instance UID	0008,1155	0008,1155	-	-	-
Patient's Name	0010,0010	0010,0010	-	0010,0010	0010,0010
Patient ID	0010,0020	0010,0020	-	0010,0020	0010,0020
Patient's Birth Date	0010,0030	0010,0030	-	0010,0030	0010,0030
Patient's Birth Time	0010,0032	-	-	0010,0032	0010,0032
Patient's Sex	0010,0040	0010,0040	-	0010,0040	0010,0040
Other Patient IDs	0010,1000	-	-	0010,1000	0010,1000
Other Patient Names	0010,1001	-	-	0010,1001	0010,1001
Patient's Weight	0010,1030	-	-	0010,1030	0010,1030
Study Instance UID	0020,000D	0020,000D	-	0020,000D	0020,000D
Requested Procedure Description	0032,1060	0032,1060	-	-	-
Scheduled Performing Physician's Name (Physician who makes the Examination)	0040,0006	-	0008,1050	0008,1050	0008,1050
Scheduled Procedure Step Description	0040,0007	0040,0007	-	-	-
Scheduled Procedure Step ID	0040,0009	0040,0009	-	-	-
> Scheduled Performing Physician's Name	0040,0006	-	0008,1050	0008,1050	0008,1050
> Scheduled Procedure Step Description	0040,0007	0040,0007	-	-	-
> Scheduled Protocol Code Sequence	0040,0008	0040,0008	-	-	-
>> Code Value	0008,0100	0008,0100	-	-	-

Attribute News	MANAU To a	MPPS		SC To a	VA Torr
Attribute Name	MWL Tag	Create Tag	Set Tag	SC Tag	XA Tag
>> Coding Scheme Designator	0008,0102	0008,0102	-	-	-
>> Coding Scheme Version	0008,0103	0008,0103	-	-	-
>> Code Meaning	0008,0104	0008,0104	-	-	-
> Scheduled Procedure Step ID	0040,0009	0040,0009	-	-	-
Requested Procedure ID	0040,1001	0040,1001	-	-	-

8.1.4. Coerced/Modified fields

When exporting an image the following behavior applies.

A Secondary Capture image shall be exported as reflected in the GUI.

8.2. Data Dictionary of Private Attributes

Not applicable.

8.3. Coded Terminology and Templates

The BV Family does not support any coded terminology or templates.

8.4. Grayscale Image consistency

The high-resolution display monitor attached to the BV Family can be calibrated by using the service tool together with a light probe. See the [VFRB] for details on the calibration procedure.

8.5. Standard Extended/Specialized/Private SOPs

8.5.1. Standard Extended X-Ray Angiographic Image Storage SOP Class

The X-Ray Angiographic Image Storage SOP Class is extended to create a standard extended SOP class by addition of standard and private attributes to the created SOP instances as documented in section 8.1.1.3.

8.6. Private Transfer Syntaxes

The BV Family does not support any private transfer syntaxes.

9. Annexes VF Surgical Workstation AE

9.1. **IOD Contents**

9.1.1. Created SOP Instances

This section specifies each IOD created by the VF Surgical Workstation AE.

Defined abbreviations for the presence of IOD modules are:

ALWAYS the module is always present

CONDITIONAL the module is used under specified condition

Defined abbreviations for the presence of module attributes in the tables are:

ALWAYS	the attribute is always present with a value
EMPTY	the attribute is always present without any value (attribute sent zero length)
VNAP	the attribute is always present and its Value is Not Always Present (attribute sent zero length if no value is present)
ANAP	the attribute is present under specified condition – if present then it will always have a value
ANAPCV	the attribute is present under specified condition – if present then its Value is Not Always Present (attribute sent zero length if

condition applies and no value is present)

the attribute is present under specified condition – if present then it **ANAPEV**

will not have any value

Defined abbreviations for the source of the attribute data values in the tables are: the attribute value is generated automatically

AUTO CONFIG	the attribute value is generated automatically the attribute value source is a configurable parameter
COPY	the attribute value source is another SOP instance
FIXED	the attribute value is hard-coded in the application
IMPLICIT	the attribute value source is a user-implicit setting
MPPS	the attribute value source is a Modality Performed Procedure Step
MWL	the attribute value source is a Modality Worklist
USER	the attribute value source is explicit user input

9.1.1.1. **List of Created DICOM Storage SOP Class**

The next Table gives a overview of created DICOM SOP Classes by VF Surgical Workstation AE

Table 76: List of created DICOM SOP Classes for VF Surgical Workstation AE

SOP Class Name	SOP Class UID
X-Ray Angiographic Image Storage SOP Class	1.2.840.10008.5.1.4.1.1.12.1
Secondary Capture Image Storage SOP Class	1.2.840.10008.5.1.4.1.1.7
Grayscale Softcopy Presentation State Storage SOP Class	1.2.840.10008.5.1.4.1.1.11.1

9.1.1.2. X-Ray Angiographic Image Storage SOP Class

Table 77: Modules of the X-Ray Angiographic Image Storage SOP Class

Information Entity	Module Name	Usage
Patient	Patient Module	ALWAYS
Study	General Study Module	ALWAYS
	Patient Study Module	OPTIONAL
Series	General Series Module	ALWAYS
Equipment	General Equipment Module	ALWAYS
Image	General Image Module	ALWAYS
	Image Pixel Module	ALWAYS
	Cine Module	ALWAYS
	Multi-Frame Module	ALWAYS
	X-Ray Image Module	ALWAYS
	X-Ray Acquisition Module	ALWAYS
	XA Positioner Module	ALWAYS
	SOP Common Module	ALWAYS

Table 78: Created X-Ray Angiographic Image Storage SOP Class Attributes.

Name	Tag	VR	Presence of value	Source	Comment
	Patient Mo	odule (N	1)		
Patient's Name	0010,0010	PN	ALWAYS	MWL/ USER	-
Patient ID	0010,0020	LO	ALWAYS	MWL/ USER	-
Issuer of Patient ID	0010,0021	LO	ANAP	MWL/ USER	-
Patient's Birth Date	0010,0030	DA	ALWAYS	MWL / USER	-
Patient's Birth Time	0010,0032	TM	ANAP	MWL/ USER	(format <hhmm>)</hhmm>
Patient's Sex	0010,0040	CS	ALWAYS	MWL/ USER	-
Other Patient IDs	0010,1000	LO	ANAP	MWL	-
Other Patient Names	0010,1001	PN	ANAP	MWL	-
	General Study	y Modul	e (M)		
Study Date	0008,0020	DA	ALWAYS	AUTO	Examination date.
Study Time	0008,0030	TM	ALWAYS	AUTO	Examination time (format <hhmm>).</hhmm>
Accession Number	0008,0050	SH	ALWAYS	MWL / USER	-
Referring Physician's Name	0008,0090	PN	VNAP	MWL	-
Study Description	0008,1030	LO	ALWAYS	IMPLICIT / MWL	User selected examination type.
Referenced Study Sequence	0008,1110	SQ	ANAP	MWL	
>Referenced SOP Class UID	0008,1150	UI	ALWAYS	MWL	1.2.840.10008.3. 1.2.3.1
>Referenced SOP Instance UID	0008,1155	UI	ALWAYS	MWL	-
Study Instance UID	0020,000D	UI	ALWAYS	AUTO / MWL	-
Study ID	0020,0010	SH	ALWAYS	AUTO	-
	Patient Study	Module	e (O)		

			Presence		
Name	Tag	VR	of value	Source	Comment
Admitting Diagnoses Description	0010,1080	LO	ANAP	AUTO	-
Patient's Age	0010,1010	AS	ANAP	AUTO	-
Patient's Size	0010,1020	DS	ANAP	AUTO	-
Patient's Weight	0010,1030	DS	ANAP	MWL	-
Occupation	0010,2180	SH	ANAP	AUTO	-
Additional Patient History	0010,21B0	LT	ANAP	AUTO	-
	General Serie	s Modu	le (M)		
Series Date	0008,0021	DT	ANAP	AUTO	-
Series Time	0008,0031	TM	ANAP	AUTO	-
Modality	0008,0060	CS	ALWAYS	AUTO	Applied value: XA
Operators' Name	0008,1070	PN	ANAP	AUTO	-
Series Description	0008,103E	LO	ALWAYS	AUTO	User provided description of the series.
Performing Physician's Name	0008,1050	PN	VNAP	USER	-
Body Part Examined	0018,0015	CS	ANAP	AUTO	-
Protocol Name	0018,1030	LO	ANAP	AUTO	-
Patient Position	0018,5100	CS	ANAP	AUTO	-
Series Instance UID	0020,000E	UI	ALWAYS	AUTO	-
Series Number	0020,0011	IS	ALWAYS	AUTO	Increasing number that identifies series (run).
Laterality	0020,0060	CS	ALWAYS	AUTO	EMPTY for BV
Performed Procedure Step Start Date	0040,0244	DA	ALWAYS	AUTO	Examination date.
Performed Procedure Step Start Time	0040,0245	TM	ALWAYS	AUTO	Examination time (format https://example.com/htm.
Performed Procedure Step ID	0040,0253	SH	ANAP	AUTO	-
Performed Procedure Step Description	0040,0254	LO	ANAP	AUTO, USER	From GUI
	General Equipm	ent Mo	dule (M)		
Manufacturer	0008,0070	LO	ALWAYS	AUTO	Applied value: Philips Medical Systems
Institution Name	0800,8000	LO	ALWAYS	CONFIG	Hospital name.
Institution Address	0008,0081	ST	ANAP	AUTO	-
Device Serial Number	0018,1000	LO	ANAP	AUTO	-
Station Name	0008,1010	SH	ALWAYS	CONFIG	-
Software Version(s)	0018,1020	LO	ANAP	AUTO	PMS1.1 MIMIT EVIIMDictionary
Manufacturer's Model Name	0008,1090	LO	ALWAYS	AUTO	Applied value: BV Family
Date of Last Calibration	0018,1200	DA	ANAP	AUTO	-
Time of Last Calibration	0018,1201	TM	ANAP	AUTO	-
	General Imag	e Modu			_
Acquisition Date	0008,0022	DT	ANAP	AUTO	-
Content Date	0008,0023	DA	ALWAYS	AUTO	-
Acquisition Datetime	0008,002A	DT	ANAP	AUTO	-
Acquisition Time	0008,0032	TM	ANAP	AUTO	-
Content Time	0008,0033	TM	ALWAYS	AUTO	(format <hhmm>)</hhmm>
Acquisition Number	0020,0012	IS	ANAP	AUTO	-
Instance Number	0020,0013	IS	ALWAYS	AUTO	-
Patient Orientation	0020,0020	CS	ALWAYS	AUTO	EMPTY for BV

Name	Tag	VR	Presence	Source	Comment				
	_		of value		Commone				
Images in Acquisition	0020,4000	LT	ANAP	AUTO	-				
Image Comments	0028,0300	CS	ANAP	AUTO	-				
Burned In Annotation	0028,0301	CS	ANAP	AUTO	-				
Lossy Image Compression Ratio	0028,212	DS	ANAPCV	AUTO	-				
Image Pixel Module Rows 0028,0010 US ALWAYS AUTO Applied values									
Rows	0028,0010	05	ALWAYS	AUTO	Applied values for BV: 560 (if interpolation off) 768 (if interpolation on)				
Columns	0028,0011	US	ALWAYS	AUTO	Applied value for BV: 792				
Pixel Aspect Ratio	0028,0034	IS	ANAPCV	AUTO	If interpolation off. Applied value for BV: 753\549				
Pixel Data	7FE0,0010	OW	ALWAYS	AUTO	-				
Cine Module (C				ne Image					
Start Trim	0008,2142	IS	ALWAYS	AUTO	Applied value: 1				
Stop Trim	0008,2143	IS	ALWAYS	AUTO	Number of images in the run. Applied value: 1				
Recommended Display Frame Rate	0008,2144	IS	ALWAYS	AUTO	Acquisition speed.				
Cine Rate	0018,0040	IS	ALWAYS	AUTO	Calculated from acquisition speed.				
Frame Time	0018,1063	DS	ALWAYS	AUTO	Calculated from acquisition speed [ms].				
Multi-Frame Modul	e (C) Only pres	sent in c	ase of Multi-F	rame Image					
Number of Frames	0028,0008	IS	ALWAYS	AUTO	Number of exported images in the run.				
Frame Increment Pointer	0028,0009	AT	ALWAYS	AUTO	00181063				
	X-Ray Image	Module	e (M)						
Image Type	0008,0008	CS	ALWAYS	AUTO	Applied value: ORIGINAL\PRIM ARY				
Samples per Pixel	0028,0002	US	ALWAYS	AUTO	Applied value: 1				
Photometric Interpretation	0028,0004	CS	ALWAYS	AUTO	Applied value: MONOCHROME 2				
Frame Increment Pointer	0028,0009	AT	ALWAYS	AUTO	Applied value: 0x00181063 (Frame Time)				
Bits Allocated	0028,0100	US	ALWAYS	AUTO	Applied value: 8				
Bits Stored	0028,0101	US	ALWAYS	AUTO	Applied value: 8				
High Bit	0028,0102	US	ALWAYS	AUTO	Applied value: 7				
Pixel Representation	0028,0103	US	ALWAYS	AUTO	Applied value: 0				
Pixel Intensity Relationship	0028,1040	CS	ALWAYS	AUTO	Applied value: LIN				
Lossy Image Compression	0028,2110	CS	ANAPCV	AUTO	-				
	X-Ray Acquisiti								
KVP	0018,0060	DS	ALWAYS	AUTO	EMPTY for BV				

Name	Tag	VR	Presence of value	Source	Comment
Field of View Shape	0018,1147	CS	ALWAYS	AUTO	Applied value: ROUND
Exposure Time	0018,1150	IS	ANAPCV	AUTO	-
X-Ray Tube Current	0018,1151	IS	ANAPCV	AUTO	-
Exposure	0018,1152	IS	ALWAYS	AUTO	EMPTY for BV
Exposure in uAs	0018,1153	IS	ANAP	AUTO	-
Radiation Setting	0018,1155	CS	ALWAYS	AUTO	Applied values: GR, SC
Type of Filters	0018,1161	LO	ALWAYS	AUTO	Applied value for BV: NONE
Intensifier Size	0018,1162	DS	ALWAYS	AUTO	Applied values for BV: 150, 230, 310
Grid	0018,1166	CS	ALWAYS	AUTO	Applied value for BV: IN
Exposure Time in uS	0018,8150	DS	ANAP	AUTO	-
X-Ray Tube Current in uA	0018,8151	DS	ANAP	AUTO	-
	XA Positione	r Modul	e (X)		
Distance Source to Detector	0018,1110	DS	ALWAYS	AUTO	Applied value for BV: 995
Positioner Motion	0018,1500	CS	ALWAYS	AUTO	EMPTY for BV
Positioner Primary Angle	0018,1510	DS	ALWAYS	AUTO	Applied value for BV: 0
Positioner Secondary Angle	0018,1511	DS	ALWAYS	AUTO	Applied value for BV: 0
	SOP Common	n Modul	e (M)		
Specific Character Set	0008,0005	CS	ALWAYS	AUTO	Applied value: ISO_IR 100
SOP Class UID	0008,0016	UI	ALWAYS	AUTO	Uniquely identifies the SOP Class. Applied value: 1.2.840 .10008.5.1.4.1.1. 12.1 (X-Ray Angiography Image Storage)
SOP Instance UID	0008,0018	UI	ALWAYS	AUTO	-

9.1.1.3. Secondary Capture Image Storage SOP Class

Table 79: Modules of the Secondary Capture Image Storage SOP Class

Information Entity	Module Name	Usage
Patient	Patient module	ALWAYS
Study	General Study module	ALWAYS
	Patient Study module	CONDITIONAL
Series	General Series module	ALWAYS
Equipment	General Equipment module	CONDITIONAL
	SC Equipment module	ALWAYS
Image	General Image module	ALWAYS

Information Entity	Module Name	Usage
	Image Pixel module	ALWAYS
	SC Image module	ALWAYS
	Overlay Plane module	CONDITIONAL
	Modality LUT module	CONDITIONAL
	VOI LUT module	CONDITIONAL
	SOP Common	ALWAYS

Table 80: Created Secondary Capture Image Storage SOP Class Attributes

Name	Tag	VR	Presence of Value	Source	Comment		
Patient Module (ALWAYS)							
Referenced Patient Sequence	0008,1120	SQ	ANAP	AUTO	-		
> Referenced SOP Class UID	0008,1150	UI	ALWAYS	AUTO	-		
> Referenced SOP Instance UID	0008,1155	UI	ALWAYS	AUTO	-		
Patient's Name	0010,0010	PN	VNAP	AUTO, USER	From GUI		
Patient ID	0010,0020	LO	VNAP	AUTO, USER	From GUI		
Patient's Birth Date	0010,0030	DA	VNAP	AUTO, USER	From GUI		
Patient's Birth Time	0010,0032	TM	ANAP	AUTO	Format <hhmm></hhmm>		
Patient's Sex	0010,0040	CS	VNAP	AUTO, USER	From GUI M, F, O		
Other Patient IDs	0010,1000	LO	ANAP	AUTO	-		
Other Patient Names	0010,1001	PN	ANAP	AUTO	-		
Ethnic Group	0010,2160	SH	ANAP	AUTO	-		
Patient Comments	0010,4000	LT	ANAP	AUTO, USER	From GUI		
PAI	TIENT MEDICAL	MODU	LE				
Medical Alerts	0010,2000	LO	ANAP	AUTO, USER	From GUI		
Contrast Allergies	0010,2110	LO	ANAP	AUTO, USER	From GUI		
Gene	ral Study Modul	e (ALWA	YS)				
Study Date	0008,0020	DA	VNAP	AUTO	-		
Study Time	0008,0030	TM	VNAP	AUTO	-		
Accession Number	0008,0050	SH	VNAP	AUTO, USER	From GUI		
Referring Physician's Name	0008,0090	PN	VNAP	AUTO, USER	From GUI		
Study Description	0008,1030	LO	ANAP	AUTO, USER	From GUI		
Procedure Code Sequence	0008,1032	SQ	ANAP	AUTO	-		
> Code Value	0008,0100	SH	ALWAYS	AUTO	-		
> Coding Scheme Designator	0008,0102	SH	ALWAYS	AUTO	-		
> Coding Scheme Version	0008,0103	SH	ALWAYS	AUTO	-		
> Code Meaning	0008,0104	LO	ALWAYS	AUTO	-		
> Mapping Resource	0008,0105	CS	ALWAYS	AUTO	-		
> Context Group Version	0008,0106	DT	ALWAYS	AUTO	-		
> Context Group Local Version	0008,0107	DT	ALWAYS	AUTO	-		
> Context Group Extension Flag	0008,010B	CS	ANAP	AUTO	-		
> Context Group Extension Creator UID	0008,010D	UI	ALWAYS	AUTO	-		
> Context Identifier	0008,010F	CS	ANAP	AUTO	-		

Name	Tag	VR	Presence	Source	Comment
	··ug		of Value	oou. oo	
Physician(s) of Record	0008,1048	PN	ANAP	AUTO, USER	From GUI
Name of Physician(s) Reading Study	0008,1060	PN	ANAP	AUTO, USER	From GUI
Referenced Study Sequence	0008,1110	SQ	ANAP	AUTO	-
> Referenced SOP Class UID	0008,1150	UI	ALWAYS	AUTO	-
> Referenced SOP Instance UID	0008,1155	UI	ALWAYS	AUTO	-
Study Instance UID	0020,000D	UI	ALWAYS	AUTO	-
Study ID	0020,0010	SH	VNAP	AUTO	-
Patient	Study Module (C	ONDITI	ONAL)		
Admitting Diagnoses Description	0008,1080	UI	ANAP	AUTO, USER	From GUI
Admitting Diagnoses Code Sequence	0008,1084	SQ	ANAP	AUTO	-
> Code Value	0008,0100	SH	ALWAYS	AUTO	-
> Coding Scheme Designator	0008,0102	SH	ALWAYS	AUTO	-
> Coding Scheme Version	0008,0103	SH	ALWAYS	AUTO	-
> Code Meaning	0008,0104	LO	ALWAYS	AUTO	-
> Mapping Resource	0008,0105	CS	ALWAYS	AUTO	-
> Context Group Version	0008,0106	DT	ALWAYS	AUTO	-
> Context Group Local Version	0008,0107	DT	ALWAYS	AUTO	-
> Context Group Extension Flag	0008,010B	CS	ANAP	AUTO	-
> Context Group Extension Creator UID	0008,010D	UI	ALWAYS	AUTO	-
> Context Identifier	0008,010F	CS	ANAP	AUTO	-
Patient's Age	0010,1010	AS	ANAP	AUTO, USER	From GUI
Patient's Size	0010,1020	DS	ANAP	AUTO	-
Patient's Weight	0010,1030	DS	ANAP	AUTO	-
Occupation	0010,2180	SH	ANAP	AUTO, USER	From GUI
Additional Patient's History	0010,21B0	LT	ANAP	AUTO, USER	From GUI
Gene	ral Series Modul	e (ALW	AYS)		
Series Date	0008,0021	DA	ANAP	AUTO	-
Series Time	0008,0031	TM	ANAP	AUTO	-
Series Description	0008,103E	LO	ANAP	AUTO	-
Performing Physicians' Name	0008,1050	PN	ANAP	AUTO, USER	-
Operators' Name	0008,1070	PN	ANAP	AUTO	-
Referenced Performed Procedure Step Sequence	0008,1111	SQ	ANAP	AUTO	-
> Referenced SOP Class UID	0008,1150	UI	ALWAYS	AUTO	-
> Referenced SOP Instance UID	0008,1155	UI	ALWAYS	AUTO	-
Body Part Examined	0018,0015	CS	ANAP	AUTO	-
Protocol Name	0018,1030	LO	ANAP	AUTO, USER	-
Patient Position	0018,5100	CS	ANAPCV	AUTO	-
Series Instance UID	0020,000E	UI	ALWAYS	CONF	-
Series Number	0020,0011	IS	VNAP	AUTO	-
Laterality	0020,0060	CS	ANAPCV	AUTO	-
Smallest Pixel Value in Series	0028,0108	SS/ US	ANAP	AUTO	-
Largest Pixel Value in Series	0028,0109	SS/ US	ANAP	AUTO	-
Request Attributes Sequence	0040,0275	SQ	ANAP	AUTO	-
> Scheduled Procedure Step Description	0040,0007	LO	ANAP	AUTO	-

Name	Tag	VR	Presence	Source	Comment
> Scheduled Protocol Code Sequence	0040,0008	SQ	of Value ANAP	AUTO	-
>> Code Value	0008,0100	SH	ALWAYS	AUTO	_
>> Coding Scheme Designator	0008,0102	SH	ALWAYS	AUTO	-
>> Coding Scheme Version	0008,0102	SH	ALWAYS	AUTO	_
>> Code Meaning	0008,0104	LO	ALWAYS	AUTO	_
>> Mapping Resource	0008,0104	CS	ALWAYS	AUTO	_
>> Context Group Version	0008,0106	DT	ALWAYS	AUTO	-
>> Context Group Local Version	0008,0107	DT	ALWAYS	AUTO	_
>> Context Group Extension Flag	0008,010B	CS	ANAP	AUTO	_
>> Context Group Extension Creator UID	0008,010D	UI	ALWAYS	AUTO	-
>> Context Identifier	0008,010F	CS	ANAP	AUTO	-
> Scheduled Procedure Step ID	0040,0009	SH	ALWAYS	AUTO	-
> Requested Procedure ID	0040,1001	SH	ALWAYS	AUTO	-
Performed Procedure Step Start Date	0040,0244	DA	ANAP	AUTO	-
Performed Procedure Step Start Time	0040,0245	TM	ANAP	AUTO	-
Performed Procedure Step ID	0040,0253	SH	ANAP	AUTO	-
Performed Procedure Step Description	0040,0254	LO	ANAP	AUTO, USER	From GUI
Performed Protocol Code Sequence	0040,0260	SQ	ANAP	AUTO	-
> Code Value	0008,0100	SH	ALWAYS	AUTO	-
> Coding Scheme Designator	0008,0102	SH	ALWAYS	AUTO	-
> Coding Scheme Version	0008,0103	SH	ALWAYS	AUTO	-
> Code Meaning	0008,0104	LO	ALWAYS	AUTO	-
> Mapping Resource	0008,0105	CS	ALWAYS	AUTO	-
> Context Group Version	0008,0106	DT	ALWAYS	AUTO	-
> Context Group Local Version	0008,0107	DT	ALWAYS	AUTO	-
> Context Group Extension Flag	0008,010B	CS	ANAP	AUTO	-
> Context Group Extension Creator UID	0008,010D	UI	ALWAYS	AUTO	-
> Context Identifier	0008,010F	CS	ANAP	AUTO	-
Comments on the Performed Procedure Step	0040,0280	ST	ANAP	AUTO, USER	From GUI
General Eq	uipment Module	(CONE	DITIONAL)		
Manufacturer	0008,0070	LO	VNAP	AUTO	-
Institution Name	0800,8000	LO	ANAP	AUTO	-
Institution Address	0008,0081	ST	ANAP	AUTO	-
Station Name	0008,1010	SH	ANAP	AUTO, USER	-
Institutional Department Name	0008,1040	LO	ANAP	AUTO	-
Manufacturer's Module Name	0008,1090	LO	ANAP	AUTO	-
Device Serial Number	0018,1000	LO	ANAP	AUTO	-
Software Versions	0018,1020	LO	ANAP	AUTO	-
Spatial Resolution	0018,1050	DS	ANAP	AUTO	-
Date of Last Calibration	0018,1200	DA	ANAP	AUTO	-
Time of Last Calibration	0018,1201	TM	ANAP	AUTO	-
Pixel Padding Value	0028,0120	SS/ US	ANAP	AUTO	-
SC Ec	quipment Modul	e (ALW	AYS)		_
Modality	0008,0060	CS	ALWAYS	AUTO, USER	-
Conversion Type	0008,0064	CS	ALWAYS	AUTO	Applied value: WSD
Gener	al Image Modul	e (ALW	AYS)		
Image Type	0008,0008	CS	ANAP	AUTO	-
Acquisition Date	0008,0022	DA	ANAP	AUTO	-

Name						
Content Date	Name	Tag	VR		Source	Comment
Acquisition Time	Content Date	0008,0023	DA		AUTO	image pixel data creation
Content Time	Acquisition Datetime	0008,002A	DT	ANAP	AUTO	-
Referenced Image Sequence	Acquisition Time	0008,0032	TM	ANAP	AUTO	-
Neferenced SOP Class UID	Content Time	0008,0033	TM	ANAPCV	AUTO	image pixel data creation
> Referenced SOP Instance UID 0008,1155 UI ALWAYS AUTO - > Referenced Frame Number 0008,1160 IS ANAP AUTO - > Purposed of Reference Code Sequence 0040,A170 SQ ANAP AUTO - > Coding Scheme Designator 0008,0102 SH ALWAYS AUTO - > Coding Scheme Version 0008,0103 SH ALWAYS AUTO - > Code Meaning 0008,0104 LO ALWAYS AUTO - > Context Group Extension Flag 0008,0106 CS ALWAYS AUTO - > Context Group Extension Flag 0008,0106 CS ANAP AUTO - > Context Group Extension Creator 0008,0107 DT ALWAYS AUTO - > Context Group Extension Flag 0008,0108 CS ANAP AUTO - > Context Group Extension Flag 0008,0108 CS ANAP AUTO - Derivation Description 0008,2111 ST	Referenced Image Sequence	0008,1140	SQ	ANAP	AUTO	-
Neferenced Frame Number 0008,1160 IS ANAP AUTO -	> Referenced SOP Class UID	0008,1150	UI	ALWAYS	AUTO	-
> Purposed of Reference Code Sequence 0040,A170 SQ ANAP AUTO - > > Code Value 0008,0100 SH ALWAYS AUTO - >> Coding Scheme Designator 0008,0102 SH ALWAYS AUTO - >> Coding Scheme Version 0008,0103 SH ALWAYS AUTO - >> Context Group Version 0008,0106 CS ALWAYS AUTO - >> Context Group Local Version 0008,0106 DT ALWAYS AUTO - >> Context Group Extension Flag 0008,0108 CS ANAP AUTO - >> Context Group Extension Creator 0008,010B CS ANAP AUTO - >> Context Group Extension Creator 0008,010B CS ANAP AUTO - UID > Context Identifier 0008,010F CS ANAP AUTO - Derivation Description 0008,2112 SQ ANAP AUTO - Source Image Sequence 0008,2112 SQ	> Referenced SOP Instance UID	0008,1155	UI	ALWAYS	AUTO	-
Sequence	> Referenced Frame Number	0008,1160	IS	ANAP	AUTO	-
>> Coding Scheme Designator 0008,0102 SH ALWAYS AUTO >> Coding Scheme Version 0008,0103 SH ALWAYS AUTO - >> Code Meaning 0008,0105 CS ALWAYS AUTO - >> Context Group Version 0008,0106 DT ALWAYS AUTO - >> Context Group Local Version 0008,0107 DT ALWAYS AUTO - >> Context Group Extension Flag 0008,0108 CS ANAP AUTO - >> Context Group Extension Creator UID ALWAYS AUTO - >> Context Identifier 0008,010F CS ANAP AUTO - Derivation Description 0008,2111 ST ANAP AUTO - Source Image Sequence 0008,2112 SQ ANAP AUTO - Sequence 0008,2115 UI ALWAYS AUTO - > Referenced SOP Class UID 0008,1150 UI ALWAYS AUTO - > Ref	· _	0040,A170	SQ	ANAP	AUTO	-
>> Coding Scheme Version 0008,0103 SH ALWAYS AUTO >> Code Meaning 0008,0104 LO ALWAYS AUTO >> Mapping Resource 0008,0105 CS ALWAYS AUTO >> Context Group Extension 0008,0106 DT ALWAYS AUTO >> Context Group Extension Flag 0008,0107 DT ALWAYS AUTO >> Context Group Extension Creator UID 0008,010B CS ANAP AUTO >> Context Group Extension Creator UID UI ALWAYS AUTO - >> Context Identifier 0008,010B CS ANAP AUTO - Derivation Description 0008,2112 SQ ANAP AUTO - Source Image Sequence 0008,2112 SQ ANAP AUTO - > Referenced SOP Class UID 0008,1150 UI ALWAYS AUTO - > Referenced SOP Instance UID 0008,1155 UI ALWAYS AUTO - > Referenced SOP Instance UID 0008,1155	>> Code Value	0008,0100	SH	ALWAYS	AUTO	-
>> Code Meaning 0008,0104 LO ALWAYS AUTO - >> Mapping Resource 0008,0105 CS ALWAYS AUTO - >> Context Group Version 0008,0106 DT ALWAYS AUTO - >> Context Group Extension Flag 0008,0107 DT ALWAYS AUTO - >> Context Group Extension Creator UID 0008,010B CS ANAP AUTO - >> Context Group Extension Creator UID 0008,010D UI ALWAYS AUTO - >> Context Identifier 0008,010D UI ALWAYS AUTO - Derivation Description 0008,2111 ST ANAP AUTO - Source Image Sequence 0008,2112 SQ ANAP AUTO - > Referenced SOP Class UID 0008,1150 UI ALWAYS AUTO - > Referenced SOP Instance UID 0008,1160 IS ANAP AUTO - > Referenced Frame Number 0008,1160 IS ANAP	>> Coding Scheme Designator	0008,0102	SH	ALWAYS	AUTO	-
>> Mapping Resource 0008,0105 CS ALWAYS AUTO >> Context Group Version 0008,0106 DT ALWAYS AUTO >> Context Group Extension Flag 0008,0107 DT ALWAYS AUTO >> Context Group Extension Flag 0008,010B CS ANAP AUTO >> Context Group Extension Creator UID 0008,010F CS ANAP AUTO >> Context Identifier 0008,010F CS ANAP AUTO - Derivation Description 0008,2111 ST ANAP AUTO - Source Image Sequence 0008,2112 SQ ANAP AUTO - Source Image Sequence 0008,2115 UI ALWAYS AUTO - > Referenced SOP Class UID 0008,1150 UI ALWAYS AUTO - > Referenced SOP Instance UID 0008,1155 UI ALWAYS AUTO - > Referenced Frame Number 0008,1156 IS ANAP AUTO - > Purpose of Reference Code	>> Coding Scheme Version	0008,0103	SH	ALWAYS	AUTO	-
>> Context Group Version 0008,0106 DT ALWAYS AUTO >> Context Group Local Version 0008,0107 DT ALWAYS AUTO >> Context Group Extension Flag 0008,010B CS ANAP AUTO >> Context Group Extension Creator UID 0008,010F CS ANAP AUTO Derivation Description 0008,2111 ST ANAP AUTO - Source Image Sequence 0008,2112 SQ ANAP AUTO - Source Image Sequence 0008,2115 UI ALWAYS AUTO - > Referenced SOP Class UID 0008,1150 UI ALWAYS AUTO - > Referenced SOP Instance UID 0008,1150 UI ALWAYS AUTO - > Referenced Frame Number 0008,1150 II ALWAYS AUTO - > Purpose of Reference Code 0040,A170 SQ ANAP AUTO - > Code Value 0008,0100 SH ALWAYS AUTO - >> Coding Schem	>> Code Meaning	0008,0104	LO	ALWAYS	AUTO	-
>> Context Group Local Version 0008,0107 DT ALWAYS AUTO - >> Context Group Extension Flag 0008,010B CS ANAP AUTO - >> Context Group Extension Creator UID 0008,010D UI ALWAYS AUTO - >> Context Identifier 0008,010F CS ANAP AUTO - Derivation Description 0008,2111 ST ANAP AUTO - Source Image Sequence 0008,2112 SQ ANAP AUTO - Source Image Sequence 0008,2115 SQ ANAP AUTO - > Referenced SOP Class UID 0008,1150 UI ALWAYS AUTO - > Referenced SOP Instance UID 0008,1150 II ALWAYS AUTO - > Referenced Frame Number 0008,1150 II ALWAYS AUTO - > Purpose of Reference Code 0040,A170 SQ ANAP AUTO - > Coding Scheme Designator 0008,0100 SH ALWAYS	>> Mapping Resource	0008,0105	CS	ALWAYS	AUTO	-
>> Context Group Extension Flag 0008,010B CS ANAP AUTO - >> Context Group Extension Creator UID 0008,010D UI ALWAYS AUTO - >> Context Identifier 0008,010F CS ANAP AUTO - Derivation Description 0008,2111 ST ANAP AUTO - Source Image Sequence 0008,2112 SQ ANAP AUTO - > Referenced SOP Class UID 0008,1150 UI ALWAYS AUTO - > Referenced SOP Instance UID 0008,1150 UI ALWAYS AUTO - > Referenced SOP Instance UID 0008,1150 UI ALWAYS AUTO - > Referenced SOP Instance UID 0008,1160 IS ANAP AUTO - > Referenced SOP Instance UID 0008,1160 IS ANAP AUTO - > Referenced SOP Instance UID 0008,0100 SU ALWAYS AUTO - > Code Value 0008,0100 SU ALWAYS	>> Context Group Version	0008,0106	DT	ALWAYS	AUTO	-
Note	>> Context Group Local Version	0008,0107	DT	ALWAYS	AUTO	-
UID >> Context Identifier 0008,010F CS ANAP AUTO -	>> Context Group Extension Flag	0008,010B	CS	ANAP	AUTO	-
Derivation Description 0008,2111 ST ANAP AUTO - Source Image Sequence 0008,2112 SQ ANAP AUTO - > Referenced SOP Class UID 0008,1150 UI ALWAYS AUTO - > Referenced SOP Instance UID 0008,1155 UI ALWAYS AUTO - > Referenced Frame Number 0008,1160 IS ANAP AUTO - > Referenced Frame Number 0008,1160 IS ANAP AUTO - > Reference Code 0040,A170 SQ ANAP AUTO - > Purpose of Reference Code 0040,A170 SQ ANAP AUTO - Sequence 0040,A170 SQ ANAP AUTO - > Coding Scheme Designator 0008,0100 SH ALWAYS AUTO - > Code Meaning 0008,0103 SH ALWAYS AUTO - > Context Group Local Version 0008,0106 DT ALWAYS AUTO -		0008,010D	UI	ALWAYS	AUTO	-
Source Image Sequence	>> Context Identifier	0008,010F	CS	ANAP	AUTO	-
> Referenced SOP Class UID 0008,1150 UI ALWAYS AUTO - > Referenced SOP Instance UID 0008,1155 UI ALWAYS AUTO - > Referenced Frame Number 0008,1160 IS ANAP AUTO - > Purpose of Reference Code Sequence 0040,A170 SQ ANAP AUTO - > Code Value 0008,0100 SH ALWAYS AUTO - >> Coding Scheme Designator 0008,0102 SH ALWAYS AUTO - >> Coding Scheme Version 0008,0103 SH ALWAYS AUTO - >> Code Meaning 0008,0104 LO ALWAYS AUTO - >> Code Meaning 0008,0105 CS ALWAYS AUTO - >> Context Group Version 0008,0105 CS ALWAYS AUTO - >> Context Group Local Version 0008,0107 DT ALWAYS AUTO - >> Context Group Extension Flag 0008,0106 CS ANAP AUTO <td>Derivation Description</td> <td>0008,2111</td> <td>ST</td> <td>ANAP</td> <td>AUTO</td> <td>-</td>	Derivation Description	0008,2111	ST	ANAP	AUTO	-
> Referenced SOP Instance UID 0008,1155 UI ALWAYS AUTO - > Referenced Frame Number 0008,1160 IS ANAP AUTO - > Purpose of Reference Code Sequence 0040,A170 SQ ANAP AUTO - > Code Value 0008,0100 SH ALWAYS AUTO - >> Coding Scheme Designator 0008,0102 SH ALWAYS AUTO - >> Coding Scheme Version 0008,0103 SH ALWAYS AUTO - >> Code Meaning 0008,0104 LO ALWAYS AUTO - >> Code Meaning 0008,0105 CS ALWAYS AUTO - >> Context Group Version 0008,0106 DT ALWAYS AUTO - >> Context Group Extension Flag 0008,0107 DT ALWAYS AUTO - >> Context Group Extension Creator UID 0008,010F CS ANAP AUTO - >> Context Group Extension Creator UID 0008,010F CS ANAP	Source Image Sequence	0008,2112	SQ	ANAP	AUTO	-
> Referenced Frame Number 0008,1160 IS ANAP AUTO - > Purpose of Reference Code Sequence 0040,A170 SQ ANAP AUTO - >> Code Value 0008,0100 SH ALWAYS AUTO - >> Coding Scheme Designator 0008,0102 SH ALWAYS AUTO - >> Coding Scheme Version 0008,0103 SH ALWAYS AUTO - >> Code Meaning 0008,0104 LO ALWAYS AUTO - >> Code Meaning 0008,0105 CS ALWAYS AUTO - >> Context Group Version 0008,0106 DT ALWAYS AUTO - >> Context Group Extension Flag 0008,0107 DT ALWAYS AUTO - >> Context Group Extension Creator UID 0008,0100 UI ALWAYS AUTO - >> Context Identifier 0008,010F CS ANAP AUTO - Derivation Code Sequence 0008,0102 SH ALWAYS AUTO <td>> Referenced SOP Class UID</td> <td>0008,1150</td> <td>UI</td> <td>ALWAYS</td> <td>AUTO</td> <td>-</td>	> Referenced SOP Class UID	0008,1150	UI	ALWAYS	AUTO	-
> Purpose of Reference Code Sequence 0040,A170 SQ ANAP AUTO - >> Code Value 0008,0100 SH ALWAYS AUTO - >> Coding Scheme Designator 0008,0102 SH ALWAYS AUTO - >> Coding Scheme Version 0008,0103 SH ALWAYS AUTO - >> Code Meaning 0008,0104 LO ALWAYS AUTO - >> Code Meaning 0008,0105 CS ALWAYS AUTO - >> Context Group Extension 0008,0106 DT ALWAYS AUTO - >> Context Group Extension Flag 0008,0107 DT ALWAYS AUTO - >> Context Group Extension Creator UID 0008,010D UI ALWAYS AUTO - >> Context Identifier 0008,010F CS ANAP AUTO - Derivation Code Sequence 0008,9215 SQ ANAP AUTO - > Code Value 0008,0100 SH ALWAYS AUTO <	> Referenced SOP Instance UID	0008,1155	UI	ALWAYS	AUTO	-
Sequence	> Referenced Frame Number	0008,1160	IS	ANAP	AUTO	-
>> Coding Scheme Designator 0008,0102 SH ALWAYS AUTO - >> Coding Scheme Version 0008,0103 SH ALWAYS AUTO - >> Code Meaning 0008,0104 LO ALWAYS AUTO - >> Mapping Resource 0008,0105 CS ALWAYS AUTO - >> Context Group Version 0008,0106 DT ALWAYS AUTO - >> Context Group Local Version 0008,0107 DT ALWAYS AUTO - >> Context Group Extension Flag 0008,010B CS ANAP AUTO - >> Context Group Extension Creator UID 0008,010D UI ALWAYS AUTO - >> Context Identifier 0008,010F CS ANAP AUTO - Derivation Code Sequence 0008,9215 SQ ANAP AUTO - > Code Value 0008,0100 SH ALWAYS AUTO - > Coding Scheme Designator 0008,0102 SH ALWAYS AUTO	·	0040,A170	SQ	ANAP	AUTO	-
>> Coding Scheme Version 0008,0103 SH ALWAYS AUTO - >> Code Meaning 0008,0104 LO ALWAYS AUTO - >> Mapping Resource 0008,0105 CS ALWAYS AUTO - >> Context Group Version 0008,0106 DT ALWAYS AUTO - >> Context Group Local Version 0008,0107 DT ALWAYS AUTO - >> Context Group Extension Flag 0008,010B CS ANAP AUTO - >> Context Group Extension Creator UID 0008,010D UI ALWAYS AUTO - >> Context Identifier 0008,010F CS ANAP AUTO - >> Context Identifier 0008,010F CS ANAP AUTO - Derivation Code Sequence 0008,9215 SQ ANAP AUTO - > Code Value 0008,0100 SH ALWAYS AUTO - > Coding Scheme Designator 0008,0102 SH ALWAYS AUTO	>> Code Value	0008,0100	SH	ALWAYS	AUTO	-
>> Code Meaning 0008,0104 LO ALWAYS AUTO - >> Mapping Resource 0008,0105 CS ALWAYS AUTO - >> Context Group Version 0008,0106 DT ALWAYS AUTO - >> Context Group Local Version 0008,0107 DT ALWAYS AUTO - >> Context Group Extension Flag 0008,010B CS ANAP AUTO - >> Context Group Extension Creator UID 0008,010D UI ALWAYS AUTO - >> Context Identifier 0008,010F CS ANAP AUTO - >> Context Identifier 0008,010F CS ANAP AUTO - Derivation Code Sequence 0008,9215 SQ ANAP AUTO - > Code Value 0008,9100 SH ALWAYS AUTO - > Coding Scheme Designator 0008,0102 SH ALWAYS AUTO - > Code Meaning 0008,0103 SH ALWAYS AUTO -	>> Coding Scheme Designator	0008,0102	SH	ALWAYS	AUTO	-
>> Mapping Resource 0008,0105 CS ALWAYS AUTO - >> Context Group Version 0008,0106 DT ALWAYS AUTO - >> Context Group Local Version 0008,0107 DT ALWAYS AUTO - >> Context Group Extension Flag 0008,010B CS ANAP AUTO - >> Context Group Extension Creator UID 0008,010D UI ALWAYS AUTO - >> Context Identifier 0008,010F CS ANAP AUTO - Derivation Code Sequence 0008,9215 SQ ANAP AUTO - > Code Value 0008,0100 SH ALWAYS AUTO - > Coding Scheme Designator 0008,0102 SH ALWAYS AUTO - > Coding Scheme Version 0008,0103 SH ALWAYS AUTO - > Code Meaning 0008,0103 SH ALWAYS AUTO - > Mapping Resource 0008,0105 CS ALWAYS AUTO <td< td=""><td>>> Coding Scheme Version</td><td>0008,0103</td><td>SH</td><td>ALWAYS</td><td>AUTO</td><td>-</td></td<>	>> Coding Scheme Version	0008,0103	SH	ALWAYS	AUTO	-
>> Context Group Version 0008,0106 DT ALWAYS AUTO - >> Context Group Local Version 0008,0107 DT ALWAYS AUTO - >> Context Group Extension Flag 0008,010B CS ANAP AUTO - >> Context Group Extension Creator UID 0008,010D UI ALWAYS AUTO - >> Context Identifier 0008,010F CS ANAP AUTO - Derivation Code Sequence 0008,9215 SQ ANAP AUTO - > Code Value 0008,0100 SH ALWAYS AUTO - > Coding Scheme Designator 0008,0102 SH ALWAYS AUTO - > Coding Scheme Version 0008,0103 SH ALWAYS AUTO - > Code Meaning 0008,0103 SH ALWAYS AUTO - > Mapping Resource 0008,0105 CS ALWAYS AUTO - > Context Group Version 0008,0106 DT ALWAYS AUTO	>> Code Meaning	0008,0104	LO	ALWAYS	AUTO	-
>> Context Group Local Version 0008,0107 DT ALWAYS AUTO - >> Context Group Extension Flag 0008,010B CS ANAP AUTO - >> Context Group Extension Creator UID 0008,010D UI ALWAYS AUTO - >> Context Identifier 0008,010F CS ANAP AUTO - Derivation Code Sequence 0008,9215 SQ ANAP AUTO - > Code Value 0008,0100 SH ALWAYS AUTO - > Coding Scheme Designator 0008,0102 SH ALWAYS AUTO - > Coding Scheme Version 0008,0103 SH ALWAYS AUTO - > Code Meaning 0008,0103 SH ALWAYS AUTO - > Mapping Resource 0008,0105 CS ALWAYS AUTO - > Context Group Version 0008,0106 DT ALWAYS AUTO - > Context Group Extension Flag 0008,010B CS ANAP AUTO	>> Mapping Resource	0008,0105	CS	ALWAYS	AUTO	-
>> Context Group Local Version 0008,0107 DT ALWAYS AUTO - >> Context Group Extension Flag 0008,010B CS ANAP AUTO - >> Context Group Extension Creator UID 0008,010D UI ALWAYS AUTO - >> Context Identifier 0008,010F CS ANAP AUTO - Derivation Code Sequence 0008,9215 SQ ANAP AUTO - > Code Value 0008,0100 SH ALWAYS AUTO - > Coding Scheme Designator 0008,0102 SH ALWAYS AUTO - > Coding Scheme Version 0008,0103 SH ALWAYS AUTO - > Code Meaning 0008,0104 LO ALWAYS AUTO - > Mapping Resource 0008,0105 CS ALWAYS AUTO - > Context Group Version 0008,0106 DT ALWAYS AUTO - > Context Group Extension Flag 0008,010B CS ANAP AUTO	>> Context Group Version	0008,0106	DT	ALWAYS	AUTO	-
>> Context Group Extension Creator UID 0008,010D UI ALWAYS AUTO - >> Context Identifier 0008,010F CS ANAP AUTO - Derivation Code Sequence 0008,9215 SQ ANAP AUTO - > Code Value 0008,0100 SH ALWAYS AUTO - > Coding Scheme Designator 0008,0102 SH ALWAYS AUTO - > Coding Scheme Version 0008,0103 SH ALWAYS AUTO - > Code Meaning 0008,0104 LO ALWAYS AUTO - > Mapping Resource 0008,0105 CS ALWAYS AUTO - > Context Group Version 0008,0106 DT ALWAYS AUTO - > Context Group Extension Flag 0008,010B CS ANAP AUTO - > Context Group Extension Creator UID 0008,010D UI ALWAYS AUTO -	>> Context Group Local Version		DT	ALWAYS	AUTO	-
>> Context Group Extension Creator UID 0008,010D UI ALWAYS AUTO - >> Context Identifier 0008,010F CS ANAP AUTO - Derivation Code Sequence 0008,9215 SQ ANAP AUTO - > Code Value 0008,0100 SH ALWAYS AUTO - > Coding Scheme Designator 0008,0102 SH ALWAYS AUTO - > Coding Scheme Version 0008,0103 SH ALWAYS AUTO - > Code Meaning 0008,0104 LO ALWAYS AUTO - > Mapping Resource 0008,0105 CS ALWAYS AUTO - > Context Group Version 0008,0106 DT ALWAYS AUTO - > Context Group Extension Flag 0008,010B CS ANAP AUTO - > Context Group Extension Creator UID 0008,010D UI ALWAYS AUTO -	>> Context Group Extension Flag	0008,010B	CS	ANAP	AUTO	-
Derivation Code Sequence				ALWAYS	AUTO	-
Derivation Code Sequence 0008,9215 SQ ANAP AUTO -	>> Context Identifier	0008,010F	CS	ANAP	AUTO	-
> Coding Scheme Designator 0008,0102 SH ALWAYS AUTO - > Coding Scheme Version 0008,0103 SH ALWAYS AUTO - > Code Meaning 0008,0104 LO ALWAYS AUTO - > Mapping Resource 0008,0105 CS ALWAYS AUTO - > Context Group Version 0008,0106 DT ALWAYS AUTO - > Context Group Local Version 0008,0107 DT ALWAYS AUTO - > Context Group Extension Flag 0008,010B CS ANAP AUTO - > Context Group Extension Creator UID 0008,010D UI ALWAYS AUTO -	Derivation Code Sequence	0008,9215	SQ	ANAP	AUTO	-
> Coding Scheme Designator 0008,0102 SH ALWAYS AUTO - > Coding Scheme Version 0008,0103 SH ALWAYS AUTO - > Code Meaning 0008,0104 LO ALWAYS AUTO - > Mapping Resource 0008,0105 CS ALWAYS AUTO - > Context Group Version 0008,0106 DT ALWAYS AUTO - > Context Group Local Version 0008,0107 DT ALWAYS AUTO - > Context Group Extension Flag 0008,010B CS ANAP AUTO - > Context Group Extension Creator UID 0008,010D UI ALWAYS AUTO -		0008,0100		ALWAYS		-
> Coding Scheme Version 0008,0103 SH ALWAYS AUTO - > Code Meaning 0008,0104 LO ALWAYS AUTO - > Mapping Resource 0008,0105 CS ALWAYS AUTO - > Context Group Version 0008,0106 DT ALWAYS AUTO - > Context Group Local Version 0008,0107 DT ALWAYS AUTO - > Context Group Extension Flag 0008,010B CS ANAP AUTO - > Context Group Extension Creator UID 0008,010D UI ALWAYS AUTO -	> Coding Scheme Designator	0008,0102	SH	ALWAYS	AUTO	-
> Code Meaning 0008,0104 LO ALWAYS AUTO - > Mapping Resource 0008,0105 CS ALWAYS AUTO - > Context Group Version 0008,0106 DT ALWAYS AUTO - > Context Group Local Version 0008,0107 DT ALWAYS AUTO - > Context Group Extension Flag 0008,010B CS ANAP AUTO - > Context Group Extension Creator UID 0008,010D UI ALWAYS AUTO -		0008,0103		ALWAYS	AUTO	-
> Mapping Resource 0008,0105 CS ALWAYS AUTO - > Context Group Version 0008,0106 DT ALWAYS AUTO - > Context Group Local Version 0008,0107 DT ALWAYS AUTO - > Context Group Extension Flag 0008,010B CS ANAP AUTO - > Context Group Extension Creator UID 0008,010D UI ALWAYS AUTO -		0008,0104		ALWAYS		-
> Context Group Version 0008,0106 DT ALWAYS AUTO - > Context Group Local Version 0008,0107 DT ALWAYS AUTO - > Context Group Extension Flag 0008,010B CS ANAP AUTO - > Context Group Extension Creator UID 0008,010D UI ALWAYS AUTO -	_					-
> Context Group Local Version 0008,0107 DT ALWAYS AUTO - > Context Group Extension Flag 0008,010B CS ANAP AUTO - > Context Group Extension Creator UID 0008,010D UI ALWAYS AUTO -		·				-
> Context Group Extension Flag 0008,010B CS ANAP AUTO - > Context Group Extension Creator UID 0008,010D UI ALWAYS AUTO -	•	·				-
> Context Group Extension Creator UID 0008,010D UI ALWAYS AUTO -						-
	· · · · · · · · · · · · · · · · · · ·					-
						-

Name	Tag	VR	Presence of Value	Source	Comment
Acquisition Number	0020,0012	IS	ANAP	AUTO	_
Instance Number	0020,0012	IS	VNAP	AUTO	_
Patient Orientation	0020,0013	CS	ALWAYS	AUTO	_
Images in Acquisition	0020,1002	IS	ANAP	AUTO	_
Image Comments	0020,4000	LT	ANAP	AUTO	_
Quality Control Image	0028,0300	CS	ANAP	AUTO	_
Burned in Annotation	0028,0301	CS	ANAP	AUTO	-
Lossy Image Compression	0028,2110	CS	ANAP	AUTO	-
Lossy Image Compression Ratio	0028,2112	DS	ANAP	AUTO	-
Icon Image Sequence	0088,0200	SQ	ANAP	AUTO	_
> Slice Thickness	0018,0050	DS	ALWAYS	AUTO	_
> Slice Location	0020,1041	DS	ALWAYS	AUTO	-
> Pixel Spacing	0028,0030	DS	ALWAYS	AUTO	_
Presentation LUT Shape	2050,0020	CS	ANAP	AUTO	-
	ge Pixel Module				
Samples per Pixel	0028,0002	US	ALWAYS	AUTO	-
Photometric Interpretation	0028,0004	CS	ALWAYS	AUTO	-
Planar Configuration	0028,0006	US	ANAP	AUTO	_
Row	0028,0010	US	ALWAYS	AUTO	_
Columns	0028,0011	US	ALWAYS	AUTO	_
Pixel Aspect Ratio	0028,0034	IS	ANAP	AUTO	_
Bits Allocated	0028,0100	US	ALWAYS	AUTO	-
Bits Stored	0028,0101	US	ALWAYS	AUTO	-
High Bit	0028,0102	US	ALWAYS	AUTO	-
Pixel Representation	0028,0103	US	ALWAYS	AUTO	-
Smallest Image Pixel Value	0028,0106	SS/ US	ANAP	AUTO	-
Largest Image Pixel Value	0028,0107	SS/ US	ANAP	AUTO	-
Red Palette Color Lookup Table Descriptor	0028,1101	SS/ US	ANAP	AUTO	-
Green Palette Color Lookup Table Descriptor	0028,1102	SS/ US	ANAP	AUTO	-
Blue Palette Color Lookup Table Descriptor	0028,1103	SS/ US	ANAP	AUTO	-
Red Palette Color Lookup Table Data	0028,1201	OW	ANAP	AUTO	-
Green Palette Color Lookup Table Data	0028,1202	OW	ANAP	AUTO	-
Blue Palette Color Lookup Table Data	0028,1203	OW	ANAP	AUTO	-
Pixel Data	7FE0,0010	OW	ALWAYS	AUTO	-
	Image Module (`	,		
Date of Secondary Capture	0018,1012	DA	ALWAYS	AUTO	-
Time of Secondary Capture	0018,1014	TM	ALWAYS	AUTO	-
	Plane Module (0				
Overlay Rows	60xx,0010	US	ALWAYS	AUTO	-
Overlay Columns	60xx,0011	US	ALWAYS	AUTO	-
Overlay Description	60xx,0022	LO	ANAP	AUTO	-
Overlay Type	60xx,0040	CS	ALWAYS	AUTO	-
Overlay Subtype	60xx,0045	LO	ANAP	AUTO	-
Overlay Origin	60xx,0050	SS	ALWAYS	AUTO	-
Overlay Bits Allocated	60xx,0100	US	ALWAYS	AUTO	-
Overlay Bits Position	60xx,0102	US	ALWAYS	AUTO	-
ROI Area	60xx,1301	IS	ANAP	AUTO	-
ROI Mean	60xx,1302	DS	ANAP	AUTO	-
ROI Standard Deviation	60xx,1303	DS	ANAP	AUTO	-
Overlay Label	60xx,1500	LO	ANAP	AUTO	-

Name	Tag	VR	Presence of Value	Source	Comment
Overlay Data	60xx,3000	OB / OW	ALWAYS	AUTO	-
Modality	LUT Module (C	ONDITI	ONAL)		
Modality LUT Sequence	0028,3000	SQ	ANAP	AUTO	-
> LUT Descriptor	0028,3002	SS/ US	ALWAYS	AUTO	-
> LUT Explanation	0028,3003	LO	ANAP	AUTO	-
> Modality LUT Type	0028,3004	LO	ALWAYS	AUTO	-
> LUT Data	0028,3006	SS / US / OW	ALWAYS	AUTO	-
Rescale Intercept	0028,1052	DS	ANAP	AUTO	-
Rescale Slope	0028,1053	DS	ANAP	AUTO	-
VOIL	UT Module (CO	NDITION	NAL)		
VOI LUT Sequence	0028,3010	SQ	ANAP	AUTO	-
>LUT Descriptor	0028,3002	SS/ US	ALWAYS	AUTO	-
>LUT Explanation	0028,3003	LO	ANAP	AUTO	-
>LUT Data	0028,3006	SS / US / OW	ALWAYS	AUTO	-
Window Center	0028,1050	DS	ANAP	AUTO	-
Window Width	0028,1051	DS	ANAP	AUTO	-
Window Center & Width Explanation	0028,1055	LO	ANAP	AUTO	-
SOP	Common Modul	e (ALWA	AYS)		
Specific Character Set	0008,0005	CS	ANAP	AUTO	Applied values: ISO_IR 100
SOP Class UID	0008,0016	UI	ALWAYS	AUTO	Applied value: 1.2.840.1000 8.5.1.1.7
SOP Instance UID	0008,0018	UI	ALWAYS	AUTO	-

9.1.1.4. Grayscale Softcopy Presentation State Storage SOP Class

Table 81: Modules of the Grayscale Softcopy Presentation State Storage SOP Class

Information Entity	Module Name	Usage
Patient	Patient module	ALWAYS
Study	General Study module	ALWAYS
Series	General Series module	ALWAYS
	Presentation Series module	ALWAYS
Equipment	General Equipment module	ALWAYS
Presentation State	Displayed Area module	ALWAYS
	Graphic Layer module	CONDITIONAL
	Softcopy Presentation LUT module	ALWAYS
	Softcopy VOI LUT module	CONDITIONAL
	Presentation State Identification module	ALWAYS
	Presentation State Relationship module	ALWAYS

Information Entity	Module Name	Usage
	Presentation State Shutter module	ALWAYS
	SOP Common module	ALWAYS

Table 82: Created Grayscale Softcopy Presentation State Storage SOP Class Attributes

			Present		
Name	Tag	VR	of Value	Source	Comment
	Patien	t Module)		
Patient's Name	0010,0010	PN	ALWAYS	COPY	-
Patient ID	0010,0020	LO	VNAP	COPY	-
Patient's Birth Date	0010,0030	DA	VNAP	COPY	-
Patient's Sex	0010,0040	CS	VNAP	COPY	-
	General S	Study Mo	dule	_	
Study Date	0008,0020	DA	ALWAYS	COPY	Date on which this study was created.
Study Time	0008,0030	TM	ALWAYS	COPY	Time on which this Study was created.
Accession Number	0008,0050	SH	VNAP	COPY	-
Referring Physician's Name	0008,0090	PN	VNAP	COPY	-
Study Description	0008,1030	LO	VNAP	COPY	-
Referenced Study Sequence	0008,1110	SQ	ANAP	AUTO	-
> Referenced SOP Class UID	0008,1150	UI	ALWAYS	AUTO	Applied value: 1.2.840.10008.3. 1.2.3.3
> Referenced SOP Instance UID	0008,1155	UI	ALWAYS	AUTO	-
Study Instance UID	0020,000D	UI	ALWAYS, COPY	COPY	-
Study ID	0020,0010	SH	VNAP, COPY	COPY	-
	General S	eries Mo	odule		
Series Date	0008,0021	DA	ANAP	AUTO	Date the Series started.
Series Time	0008,0031	TM	ANAP, AUTO	AUTO	Time the Series started.
Series Instance UID	0020,000E	UI	ALWAYS	AUTO	-
Series Number	0020,0011	IS	VNAP	COPY	-
Laterality	0020,0060	CS	ANAP	COPY	Applied values: L, R
	Presentation	Series I	Module		_
Modality	0008,0060	CS	ALWAYS	AUTO	Applied value: PR (Presentation State)
	General Equ	ipment l	Module		
Manufacturer	0008,0070	LO	ALWAYS	AUTO	Applied value: Philips Medical Systems
Manufacturer's Model Name	0008,1090	LO	ALWAYS	AUTO	-
Software Version(s)	0018,1020	LO	ALWAYS	AUTO	-
	Displayed	Area Mo	odule		
Displayed Area Selection Sequence	0070,005A	SQ	ALWAYS	AUTO	-
> Displayed Area Top Left Hand Corner	0070,0052	SL	ALWAYS	FIXED	Applied value: 1, 1

Name	Tag	VR	Present of Value	Source	Comment
> Displayed Area Bottom Right Hand Corner	0070,0053	SL	ALWAYS	AUTO	-
> Presentation Size Mode	0070,0100	CS	ALWAYS	FIXED	Applied value: SCALE TO FIT
	Graphic L	ayer Mo	dule		
Graphic Layer Sequence	0070,0060	SQ	ALWAYS	AUTO	-
> Graphic Layer	0070,0002	CS	ALWAYS	AUTO	-
> Graphic Layer Order	0070,0062	IS	ALWAYS	AUTO	-
	Softcopy Preser	ntation L	JT Module		
Presentation LUT Sequence	2050,0010	SQ	ALWAYS	AUTO	-
> LUT Descriptor	0028,3002	SS	ALWAYS	AUTO	-
> LUT Data	0028,3006	OW	ALWAYS	AUTO	-
	Softcopy VC	OI LUT N	1odule		
Softcopy VOI LUT Sequence	0028,3110	SQ	ALWAYS	AUTO	-
> Referenced Image Sequence	0008,1140	SQ	ANAP	AUTO	-
>> Referenced SOP Class UID	0008,1150	UI	ALWAYS	AUTO	-
>> Referenced SOP Instance UID	0008,1155	UI	ALWAYS	AUTO	-
>> Referenced Frame Number	0008,1160	IS	ANAP	AUTO	-
> Window Center	0028,1050	DS	ANAP	AUTO	-
> Window Width	0028,1051	DS	ANAP	AUTO	-
> Window Center & Width Explanation	0028,1055	DS	ANAPCV	AUTO	-
> VOI LUT Sequence	0028,3010	SQ	ANAP	COPY	-
>> LUT Descriptor	0028,3002	SQ	ALWAYS	COPY	-
>> LUT Explanation	0028,3003	SQ	ANAPCV	COPY	-
>> LUT Data	0028,3006	SQ	ALWAYS	COPY	-
Pre	esentation State	Identific	ation Module		
Instance Number	0020,0013	IS	ALWAYS	AUTO	-
Content Label	0070,0080	CS	ALWAYS	AUTO	Applied values: "AS LAST SEEN", "NEW AT IMPORT"
Content Description	0070,0081	LO	VNAP	AUTO	-
Presentation Creation Date	0070,0082	DA	ALWAYS	AUTO	Current date.
Presentation Creation Time	0070,0083	TM	ALWAYS	AUTO	Current time.
Content Creator's Name	0070,0084	PN	ALWAYS	AUTO	Applied value: "Surgery user"
Pre	esentation State	Relation	nship Module		
Referenced Series Sequence	0008,1115	SQ	ALWAYS	AUTO	-
> Referenced Image Sequence	0008,1140	SQ	ALWAYS	AUTO	-
>> Referenced SOP Class UID	0008,1150	UI	ALWAYS	COPY	-
>> Referenced SOP Instance UID	0008,1155	UI	ALWAYS	COPY	-
> Series Instance UID	0020,000E	UI	ALWAYS	AUTO	-
	Presentation Sta	ate Shut	ter Module		
Shutter Presentation Value	0018,1622 SOP Com	US Imon Mo	ANAP	AUTO	Applied value: 0
Specific Character Set	0008,0005	CS	ANAP,	AUTO	Applied value: ISO_IR 100
SOP Class UID	0008,0016	UI	ALWAYS	AUTO	Applied value: 1.2.840.10008.5. 1.4.1.1.11.1
SOP Instance UID	0008,0018	UI	ALWAYS	AUTO	-

9.1.2. Usage of Attributes from Received IOD's

None specific.

9.1.3. Attribute Mapping

Not applicable.

9.1.4. Coerced/Modified fields

In general, the VF Surgical Workstation AE will try and optimize the imported image data. This may involve the removal of redundant data, either or not due to the creation of a Presentation State object for the image data. This may also involve the creation of extra attributes. As it is not the intention of the VF Surgical Workstation AE to export this data as such, the SOP Instance UID shall not be changed.

If not available at import then the VF Surgical Workstation AE will create the additional attributes as listed in VF Surgical Workstation AE in the next Table..

Table 83: Additional Attributes for VF Surgical Workstation AE

Attribute Name	Tag	VR	Generated Value
Performed Procedure Step Start Date	0040,0244	DA	Copied from (0008,0020) Study Date.
Performed Procedure Step Start Time	0040,0245	TM	Copied from (0008,0030) Study Time.
Performed Procedure Step ID	0040,0253	SH	Copied from (0020,0010) Study ID.
Performed Procedure Step Description	0040,0254	LO	Copied from (0008,1030) Study Description.

If the SCU does not propose a presentation context for the Grayscale Softcopy Presentation State storage SOP class, then the VF Surgical Workstation AE will derive Presentation State data from the imported image data and store this data in a new series within the examination of the imported image.

However, if during import the image is accompanied by Presentation State data, the VF Surgical Workstation AE database shall avoid data overlap by only storing the relevant data from the first object received; either the first image or its Presentation State!

Thus it will omit data received by succeeding objects concerning the optional attributes (VT=3) listed in Table 84, and clear all mandatory attributes (VT=2) listed in Table 85.

Table 86: Omitted Attributes for VF Surgical Workstation AE

Attribute Name	Tag	VR	Value	Presence of Value	Source
	Pati	ent Mo	odule		
Referenced Patient Sequence	0008,1120	SQ		ANAP	AUTO
Patient's Birth Time	0010,0032	TM		ANAP	AUTO
Other Patient Ids	0010,1000	LO		ANAP	AUTO
Other Patient Names	0010,1001	PN		ANAP	AUTO
Ethnic Group	0010,2160	SH		ANAP	AUTO
Patient Comments	0010,4000	LT		ANAP	AUTO
	Genera	Stud	y Module		
Referring Physician Identification Sequence	0008,0096	SQ		ANAP	AUTO
Study Description	0008,1030	LO		ANAP	AUTO

Procedure Code Sequence	0008,1032	SQ	ANAP	AUTO
Physician(s) of Record	0008,1048	PN	ANAP	AUTO
Physician(s) of Record Identification Sequence	0008,1049	SQ	ANAP	AUTO
Name of Physician(s) Reading Study	0008,1060	PN	ANAP	AUTO
Physician(s) Reading Study Identification Sequence	0008,1062	SQ	ANAP	AUTO
Referenced Study Sequence	0008,1110	SQ	ANAP	AUTO
	Patient	Study Module		
Admitting Diagnoses Description	0008,1080	UI	ANAP	AUTO
Admitting Diagnoses Code Sequence	0008,1084	SQ	ANAP	AUTO
Patient's Age	0010,1010	AS	ANAP	AUTO
Patient's Size	0010,1020	DS	ANAP	AUTO
Patient's Weight	0010,1030	DS	ANAP	AUTO
Occupation	0010,2180	SH	ANAP	AUTO
Additional Patient History	0010,21B0	LT	ANAP	AUTO
	Clinical Tr	ial Study Module		
Clinical Trial Time Point Description	0012,0051	ST	ANAP	AUTO
	General	Series Module		
Series Date	0008,0021	DA	ANAP	AUTO
Series Time	0008,0031	TM	ANAP	AUTO
Series Description	0008,103E	LO	ANAP	AUTO
Performing Physicians' Name	0008,1050	PN	ANAP	AUTO
Performing Physician Identification Sequence	0008,1052	SQ	ANAP	AUTO
Operators' Name	0008,1070	PN	ANAP	AUTO
Operators Identification Sequence	0008,1072	SQ	ANAP	AUTO
Referenced Performed Procedure Step Sequence	0008,1111	SQ	ANAP	AUTO
Body Part Examined	0018,0015	CS	ANAP	AUTO
Protocol Name	0018,1030	LO	ANAP	AUTO
Smallest Pixel Value in Series	0028.0108	US / SS	ANAP	AUTO
Largest Pixel Value in Series	0028.0109	US / SS	ANAP	AUTO
Performed Procedure Step Start Date	0040,0244	DA	ANAP	AUTO
Performed Procedure Step Start Time	0040,0245	TM	ANAP	AUTO
Performed Procedure Step ID	0040,0253	SH	ANAP	AUTO
Performed Procedure Step Description	0040,0254	LO	ANAP	AUTO
Performed Protocol Code Sequence	0040,0260	SQ	ANAP	AUTO
Request Attributes Sequence	0040,0275	SQ	ANAP	AUTO
Comments on the Performed Procedure Step	0040,0280	ST	ANAP	AUTO
	General E	quipment Module		
Institution Name	0008,0080	LO	ANAP	AUTO
Institution Address	0008,0081	ST	ANAP	AUTO
Station Name	0008,1010	SH	ANAP	AUTO
Institutional Department Name	0008,1040	LO	ANAP	AUTO
Manufacturer's Model Name	0008,1090	LO	ANAP	AUTO
Device Serial Number	0018,1000	LO	ANAP	AUTO
Software Versions	0018,1020	LO	ANAP	AUTO
Spatial Resolution	0018,1050	DS	ANAP	AUTO
Date of Last Calibration	0018,1200	DA	ANAP	AUTO
Time of Last Calibration	0018,1201	TM	ANAP	AUTO
Pixel Padding Value	0028,0120	US / SS	ANAP	AUTO

	Display Shutter Module						
Shutter Presentation Value	0018,1622	US	ANAP	AUTO			
	Overlay Plane Module						
Overlay Description	60xx,0022	LO	ANAP	AUTO			
Overlay Subtype	60xx,0045	LO	ANAP	AUTO			
ROI Area	60xx,1301	IS	ANAP	AUTO			
ROI Mean	60xx,1302	DS	ANAP	AUTO			
ROI Standard Deviation	60xx,1303	DS	ANAP	AUTO			
Overlay Label	60xx,1500	LO	ANAP	AUTO			
	SOP Co	ommon Module					
Instance Creation Date	0008,0012	DA	ANAP	AUTO			
Instance Creation Time	0008,0013	TM	ANAP	AUTO			
Instance Creator UID	0008,0014	UI	ANAP	AUTO			
Coding Scheme Identification Sequence	0008,0110	SQ	ANAP	AUTO			
Timezone Offset From UTC	0008,0201	SH	ANAP	AUTO			
Contributing Equipment Sequence	0018,A001	SQ	ANAP	AUTO			
Instance Number	0020,0013	IS	ANAP	AUTO			
SOP Authorization Date and Time	0100,0420	DT	ANAP	AUTO			
SOP Authorization Comment	0100,0424	LT	ANAP	AUTO			
Authorization Equipment Certification Number	0100,0426	LO	ANAP	AUTO			
MAC Parameters Sequence	4FFE,0001	SQ	ANAP	AUTO			
Digital Signatures Sequence	FFFA,FFFA	SQ	ANAP	AUTO			

Table 87: Cleared Attributes for VF Surgical Workstation AE

Attribute Name	Tag	VR	Value	Presence	Source		
				of Value			
	Patient Module						
Patient's Name	0010,0010	PN		VNAP	AUTO		
Patient ID	0010,0020	LO		VNAP	AUTO		
Patient's Birth Date	0010,0030	DA		VNAP	AUTO		
Patient's Sex	0010,0040	CS		VNAP	AUTO		
	Clinical Tri	al Sub	ject Module				
Clinical Trial Protocol Name	0012,0021	LO		VNAP	AUTO		
Clinical Trial Site ID	0012,0030	LO		VNAP	AUTO		
Clinical Trial Site Name	0012,0031	LO		VNAP	AUTO		
	General	Study	/ Module				
Study Date	0008,0020	DA		VNAP	AUTO		
Study Time	0008,0030	TM		VNAP	AUTO		
Accession Number	0008,0050	SH		VNAP	AUTO		
Referring Physician's Name	0008,0090	PN		VNAP	AUTO		
Study ID	0020,0010	SH		VNAP	AUTO		
	Clinical Tr	ial Stu	ıdy Module				
Clinical Trial Time Point ID	0012,0050	LO		VNAP	AUTO		
	General	Serie	s Module				
Patient Position	0018,5100	CS		ANAPCV	AUTO		
Series Number	0020,0011	IS		VNAP	AUTO		
Laterality	0020,0060	CS		ANAPCV	AUTO		
	Clinical Tr	ial Ser	ies Module				
Clinical Trial Coordinating Center Name	0012,0060	LO		VNAP	AUTO		
	General E	quipm	ent Module				

Manufacturer	0008,0070	LO	VNAP	AUTO		
	Ma	isk Module				
Recommended Viewing Mode	0028,1090	CS	VNAP	AUTO		
Overlay/Curve Activation Module						
Curve Activation Layer	50xx,1001	CS	ANAP	AUTO		
Overlay Activation Layer	60xx,1001	CS	ANAP	AUTO		

The VF Surgical Workstation AE allows the operator (USER) to modify attributes of the stored images in the GUI; see VF Surgical Workstation AE. The VF Surgical Workstation AE does not modify the pixel values of the stored images. Modified images retain their original Study, Series and Image UID.

Table 88: Modifiable Attributes

Attribute Name	Tag	VR	Value	Presence of Value	Source
	P	atient			
Patient's Name	0010,0010	PN		VNAP	USER
Patient ID	0010,0020	LO		VNAP	USER
Patient's Birth Date	0010,0030	DA		VNAP	USER
Patient's Sex	0010,0040	CS		VNAP	USER
Medical Alerts	0010,2000	LO	1-N	VNAP	USER
Contrast Allergies	0010,2110	LO	1-N	VNAP	USER
Patient Comments	0010,4000	LT		ANAP	USER
	(Study			
Accession Number	0008,0050	SH		VNAP	USER
Referring Physician's Name	0008,0090	PN		VNAP	USER
Study Description	0008,1030	LO		ANAP	USER
Physician(s) of Record	0008,1048	PN	1-N	ANAP	USER
Name of Physician(s) Reading Study	0008,1060	PN	1-N	ANAP	USER
Admitting Diagnoses Description	0008,1080	LO	1-N	ANAP	USER
Patient's Age	0010,1010	AS		ANAP	USER
Occupation	0010,2180	SH		ANAP	USER
Additional Patient History	0010,21B0	LT		ANAP	USER
	Exa	minat	ion		
Performed Station Name	0040,0242	SH	An institution defined name for the modality on which the Performed Procedure Step was performed.	ANAP	CONF, MPPS, USER
Performed Location	0040,0243	SH	Description of the location at which the Performed Procedure Step was performed.	ANAP	MPPS, USER
Performed Procedure Step Description	0040,0254	LO	From Modality Worklist or user input. The user can modify the description provided via Modality Worklist.	ANAP	MPPS, USER
Performed Procedure Type Description	0040,0255	LO	A description of the type of procedure performed.	ANAP	MPPS, USER
Comments on the Performed Procedure Step	0040,0280	ST	User-defined comments on the Performed Procedure Step.	ANAP	MPPS, USER
	9	Series			
-					

9.2. Data Dictionary of Private Attributes

Not applicable.

9.3. Coded Terminology and Templates

Not applicable.

9.4. Grayscale Image consistency

The high-resolution display monitor attached to the product can be calibrated by using the service tool together with a light probe. See the [VFRB] for details on the calibration procedure.

9.5. Standard Extended/Specialized/Private SOPs

The VF Surgical Workstation AE supports the following standard specialized SOP classes as SCP.

Table 89: Standard Specialized SOP Classes of VF Surgical Workstation AE

SOP Class Name	SOP Class UID
X-Ray Specialization	1.3.46.670589.2.3.1.1
Stack of X-Ray	1.3.46.670589.2.4.1.1
Volume	1.3.46.670589.5.0.1.1
3D Volume Object	1.3.46.670589.5.0.2.1
Surface	1.3.46.670589.5.0.3.1
Cardio	1.3.46.670589.5.0.8.1
CT Synthetic Image	1.3.46.670589.5.0.9
MR Synthetic Image	1.3.46.670589.5.0.10
MR Cardio Analysis	1.3.46.670589.5.0.11.1
CX Synthetic Image	1.3.46.670589.5.0.12
Perfusion	1.3.46.670589.5.0.13
Perfusion Analysis	1.3.46.670589.5.0.14

9.6. Private Transfer Syntaxes

Not applicable.