# **DICOM**

# **Conformance Statement**

# Extended Brilliance Workspace V3





# Issued by:

Philips Medical Systems Nederland B.V. Medical IT, Interoperability

P.O. Box 10.000 5680 DA Best The Netherlands

email: mailto:dicom@philips.com
Internet: http://www.medical.philips.com/

Document Number: 455019002081 Date: 15-Jul-06

## 1. DICOM CONFORMANCE STATEMENT OVERVIEW

This conformance statement refers to the Brilliance<sup>TM</sup> Workspace, Philips user environment for CT scanning and visualization. All Brilliance Workspace users enjoy the same easy to use interface and access to advanced applications. This version of the DICOM conformance statement applies to Extended Brilliance Workspace (EBW) workstation, versions 3.x.

The first column specifies the used SOP classes exactly as named in PS 3.6. (Ref. PS 3.2 Annex A.) of the DICOM Standard.

**Table 1: Network Services** 

SOP Class		User	Provider	
Name	UID	of Service (SCU)	of Service (SCP)	
	Transfer			
Computed Radiography Image Storage	1.2.840.10008.5.1.4.1.1.1	Yes	Yes	
Digital X-Ray Image Storage – for Presentation	1.2.840.10008.5.1.4.1.1.1.1	Yes	Yes	
Digital X-Ray Image Storage – for Processing	1.2.840.10008.5.1.4.1.1.1.1.1	Yes	Yes	
CT Image Storage	1.2.840.10008.5.1.4.1.1.2	Yes	Yes	
MR Image Storage	1.2.840.10008.5.1.4.1.1.4	Yes	Yes	
Secondary Capture Image Storage	1.2.840.10008.5.1.4.1.1.7	Yes	Yes	
Multi-frame Grayscale Byte Secondary Capture Image Storage	1.2.840.10008.5.1.4.1.1.7.2	Yes	Yes	
Multi-frame True Color Secondary Capture Image Storage	1.2.840.10008.5.1.4.1.1.7.4	Yes	Yes	
General ECG Waveform Storage	1.2.840.10008.5.1.4.1.1.9.1.2	Yes	Yes	
Grayscale Softcopy Presentation State Storage	1.2.840.10008.5.1.4.1.1.11.1	Yes	Yes	
X-Ray Angiographic Image Storage	1.2.840.10008.5.1.4.1.1.12.1	Yes	Yes	
X-Ray Radiofluoroscopic Image Storage	1.2.840.10008.5.1.4.1.1.12.2	Yes	Yes	
Nuclear Medicine Image Storage	1.2.840.10008.5.1.4.1.1.20	Yes	Yes	
Raw Data Storage	1.2.840.10008.5.1.4.1.1.66	Yes	Yes	
Key Object Selection Document	1.2.840.10008.5.1.4.1.1.88.59	Yes	Yes	
Encapsulated PDF	1.2.840.10008.5.1.4.1.1.104.1	Yes	Yes	
Positron Emission Tomography Image Storage	1.2.840.10008.5.1.4.1.1.128	Yes	Yes	
RT Image Storage	1.2.840.10008.5.1.4.1.1.481.1	Yes	Yes	
RT Structure Set Storage	1.2.840.10008.5.1.4.1.1.481.3	Yes	Yes	
RT Plan Storage	1.2.840.10008.5.1.4.1.1.481.5	Yes	Yes	
	Query/Retrieve			
Study Root Query/Retrieve Information Model – FIND	1.2.840.10008.5.1.4.1.2.2.1	Yes	Yes	
Study Root Query/Retrieve Information Model – MOVE	1.2.840.10008.5.1.4.1.2.2.2	Yes	Yes	
Workflow Management				
Storage Commitment Push Model	1.2.840.10008.1.20.1	Yes	No	
	Print Management			
Basic Film Session	1.2.840.10008.5.1.1.1	Yes	No	
Basic Film Box	1.2.840.10008.5.1.1.2	Yes	No	
Basic Grayscale Image Box	1.2.840.10008.5.1.1.4	Yes	No	
Basic Color Image Box	1.2.840.10008.5.1.1.4.1	Yes	No	
Basic Grayscale Print Management (Meta)	1.2.840.10008.5.1.1.9	Yes	No	

SOP Class		User of Service	Provider of Service
Name	UID	(SCU)	(SCP)
Printer	1.2.840.10008.5.1.1.16	Yes	No
Basic Color Print Management (Meta)	1.2.840.10008.5.1.1.18	Yes	No

Note: Verification SCP (C-ECHO) is not included in the table above because it is required for any Acceptor of an Association. The Verification SCU details are covered in the details of the conformance statement.

**Table 2: Media Services** 

Media Storage Application Profile	Write Files (FSC)	Update Files (FSU)	Read Files (FSR)	
Compact Disk – Recordable				
CT/MR Studies on CD-R Yes Yes Yes				
STD-GEN-CD	Yes	No	Yes	

# 2. TABLE OF CONTENTS

	DICOM CONFORMANCE STATEMENT OVERVIEW	
	TABLE OF CONTENTS	
3. I	INTRODUCTION	
3.1.	REVISION HISTORY	
3.2.	AUDIENCE	
3.3.	REMARKS	
3.4.	DEFINITIONS, TERMS AND ABBREVIATIONS	
3.5.	REFERENCES	
4. I	NETWORKING	
4.1.	IMPLEMENTATION MODEL	10
4.1.1.		
4.1.2.		
4.1.2.	Functional Definition of DICOM Manager	12
4.1.2.	Functional Definition of Print Manager	13
4.2.	AE SPECIFICATIONS	
4.2.1.		
4.2.1.	1. SOP Classes	14
4.2.1.		
4.2.1.		
4.2.1.		
4.2.1.		15
4.2.1.		
4.2.1.	<b>5</b>	
4.2.1.	,	
4.2.1.	( )	
4.2.1.3		
4.2.1.3	\	
4.2.1.3		
4.2.1.	, , ,	
4.2.1.	, , , , , , , , , , , , , , , , , , ,	
4.2.1.	(	
4.2.1.	(	
4.2.1.	, , ,	
4.2.1.	, , ,	
4.2.2.		
4.2.2.		
4.2.2.		
4.2.2.		
4.2.2.		
4.2.2.		
4.2.2.	, ,	
4.2.2.		
4.2.2.3	\	
4.2.2.		
4.3.	NETWORK INTERFACES	
4.3.1.	•	
4.3.2.		
4.4.	CONFIGURATION	
4.4.1.	11 5	
4.4.1.		
4.4.1.	11 3	
4.4.2.		50 <b>51</b>
- 1	MEDIA INTERCHANGE	วา

5.1.	IMPLEMENTATION MODEL	51
5.1.1.	Application Data Flow Diagram	
5.1.2.	Functional Definitions of AE's	51
5.1.3.	Sequencing of Real World Activities	
5.1.4.	File Meta Information for Implementation Class and Version	52
5.2.	AE SPECIFICATIONS	52
5.2.1.	Media AE - Specification	52
5.2.1.1.	File Meta Information for the Media AE	52
5.2.1.2.	Real-World Activities	52
5.2.1.2.	1. Display Directory	52
5.2.1.2.	2. Write Images	53
5.2.1.3.	DICOMDIR keys	53
5.2.1.3.	1. Read Images	55
5.3.	AUGMENTED AND PRIVATE APPLICATION PROFILES	55
5.3.1.	Augmented Application Profiles	55
5.3.2.	Private Application Profiles	55
5.4.	MEDIA CONFIGURATION	
6. SI	JPPORT OF CHARACTER SETS	56
7. SE	ECURITY	
7.1.	SECURITY PROFILES	
7.2.	ASSOCIATION LEVEL SECURITY	57
7.3.	APPLICATION LEVEL SECURITY	57
8. Al	NNEXES	58
8.1.	IOD CONTENTS	58
8.1.1.	Created SOP Instances	58
8.1.1.1.	General Rules	58
8.1.1.2.		
8.1.1.3.	Key Object Selection Document IOD Modules	59
8.1.1.4.		
8.1.2.	Usage of Attributes from Received IOD's	60
8.1.3.	Attribute Mapping	60
8.1.4.	Coerced/Modified fields	
8.2.	DATA DICTIONARY OF PRIVATE ATTRIBUTES	-
8.3.	CODED TERMINOLOGY AND TEMPLATES	
8.4.	GRAYSCALE IMAGE CONSISTENCY	
8.5.	STANDARD EXTENDED/SPECIALIZED/PRIVATE SOPS	61
8.6.	PRIVATE TRANSFER SYNTAXES	61

#### 3. Introduction

The introduction specifies product and relevant disclaimers as well as any general information that the vendor feels is appropriate.

### 3.1. Revision History

The revision history provides dates and differences of the different releases.

**Table 3: Revision History** 

Document Version	Date of Issue	Author	Description
3.0.1	15 July 2006	PMS-CT	Updated for EBW V3.0.1

#### 3.2. Audience

This Conformance Statement is intended for:

- (Potential) customers
- System integrators of medical equipment
- Marketing staff interested in system functionality
- Software designers implementing DICOM interfaces

It is assumed that the reader is familiar with the DICOM standard.

#### 3.3. Remarks

The DICOM Conformance Statement is contained in chapter 4 through 8 and follows the contents and structuring requirements of [DICOM] PS 3.2.

This DICOM Conformance Statement by itself does not guarantee successful interoperability of Philips equipment with non-Philips equipment. The user (or user's agent) should be aware of the following issues:

#### Interoperability

Interoperability refers to the ability of application functions, distributed over two or more systems, to work successfully together. The integration of medical devices into an IT environment may require application functions that are not specified within the scope of DICOM. Consequently, using only the information provided by this Conformance Statement does not guarantee interoperability of Philips equipment with non-Philips equipment.

It is the user's responsibility to analyze thoroughly the application requirements and to specify a solution that integrates Philips equipment with non-Philips equipment.

#### Validation

Philips equipment has been carefully tested to assure that the actual implementation of the DICOM interface corresponds with this Conformance Statement.

Where Philips equipment is linked to non-Philips equipment, the first step is to compare the relevant Conformance Statements. If the Conformance Statements indicate that successful information exchange should be possible, additional validation tests will be necessary to ensure the functionality, performance, accuracy and stability of image and image related data. It is the responsibility of

the user (or user's agent) to specify the appropriate test suite and to carry out the additional validation tests.

#### New versions of the DICOM Standard

The DICOM Standard will evolve in future to meet the user's growing requirements and to incorporate new features and technologies. Philips is actively involved in this evolution and plans to adapt its equipment to future versions of the DICOM Standard. In order to do so, Philips reserves the right to make changes to its products or to discontinue its delivery.

The user should ensure that any non-Philips provider linking to Philips equipment also adapts to future versions of the DICOM Standard. If not, the incorporation of DICOM enhancements into Philips equipment may lead to loss of connectivity (in case of networking) and incompatibility (in case of media).

#### 3.4. Definitions, Terms and Abbreviations

DICOM definitions, terms and abbreviations are used throughout this Conformance Statement. For a description of these, see [DICOM] PS 3.3 and PS 3.4. The word Philips in this document refers to Philips Medical Systems.

The following acronyms and abbreviations are used in this document.

AE Application Entity

ANSI American National Standard Institute

AP Application Profile
BOT Basic Offset Table
CD Compact Disc
CD-R CD-Recordable
CD-M CD-Medical

CR Computed Radiography
CT Computed Tomography
DCR Dynamic Cardio Review

DICOM Digital Imaging and Communications in Medicine

DIMSE DICOM Message Service Element

DIMSE-C DIMSE-Composite
DIMSE-N DIMSE-Normalized
DVD Digital Versatile Disc

DX Digital X-Ray

EBE DICOM Explicit VR Big Endian ELE DICOM Explicit VR Little Endian

FSC File-set Creator
FSR File-set Reader
FSU File-set Updater
GUI Graphic User Interface
HIS Hospital Information System

HL7 Health Level Seven

ILE DICOM Implicit VR Little Endian IOD Information Object Definition

ISIS Information System – Imaging System

MOD Magneto-Optical Disk

MPPS Modality Performed Procedure Step

MR Magnetic Resonance

NEMA National Electrical Manufacturers Association

NM Nuclear Medicine
PDU Protocol Data Unit

PET Positron Emission Tomography

RF X-Ray Radiofluoroscopic
RIS Radiology Information System

RT Radiotherapy
RWA Real-World Activity
SC Secondary Capture

SCM Study Component Management

SCP Service Class Provider SCU Service Class User SOP Service Object Pair

TCP/IP Transmission Control Protocol/Internet Protocol

UID Unique Identifier US Ultrasound

USMF Ultrasound Multi-frame WLM Worklist Management XA X-Ray Angiographic

#### 3.5. References

[DICOM] Digital Imaging and Communications in Medicine (DICOM), Part 1 – 18

(NEMA PS 3.1-2006 – PS 3.18-2006),

National Electrical Manufacturers Association (NEMA) Publication Sales 1300 N. 17<sup>th</sup> Street, Suite 1847 Rosslyn, Virginia. 22209, United States of America.

Note that at any point in time the official standard consists of the most recent yearly edition of the base standard (currently 2006) PLUS all the supplements and correction items that have been approved as Final Text

# 4. NETWORKING

This section contains the networking related services vs. the media related ones in Chapter 5.

### 4.1. Implementation model

The implementation model consists of three sections:

- The application data flow diagram, specifying the relationship between the Application Entities and the "external world" or Real-World Activities,
- A functional description of each Application Entity, and
- The sequencing constraints among them.

### 4.1.1. Application Data Flow

The system implements and provides DICOM services using the following Application Entities:

- Dicom-Manager
- Print-Manager

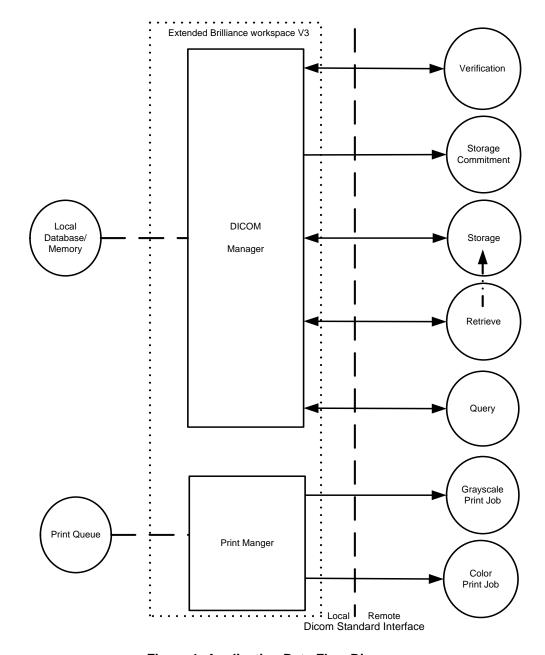


Figure 1: Application Data Flow Diagram

#### 4.1.2. Functional Definition of AE's

This part contains a functional definition for each individual local Application Entity. It describes in general terms the functions to be performed by the AE, and the DICOM services used to accomplish these functions. In this sense, "DICOM services" refers not only to DICOM Service Classes, but also to lower level DICOM services, such as Association Services.

#### 4.1.2.1. Functional Definition of DICOM Manager

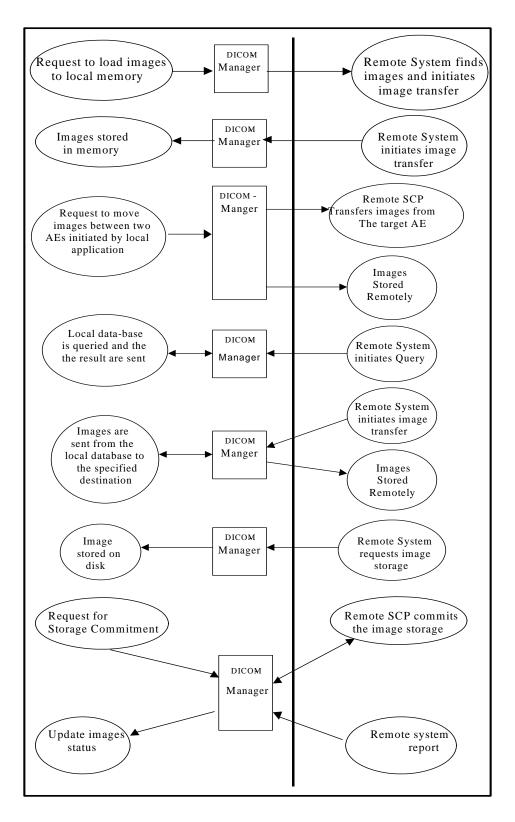


Figure 2: Illustration of DICOM Manager

- The DICOM-Manager is responsible for loading images into memory. The DICOM- Manager gets requests from local image processing and display applications to load images to the memory. It performs these requests using the Query-Retrieve Service Class (C-MOVE only).
- The DICOM-Manager waits for another application to connect at the presentation address configured for its AE title. Memory-Server will accept associations with Presentation Contexts for SOP classes of the Storage and Verification Service Classes. It will receive images on these Presentation Contexts and load them into the system's memory.
- The DICOM Manager is responsible to issue and support the storage commitment service as SCU. When some remote storage device server is configured to support this service, The DICOM Manager establishes association with the specified AE title and sends storage commitment (N-ACTION) request using push the model. After that, it may accept storage commitment (N-EVENT-REPORT) requests on the same association or by establishing another association
- The DICOM Manager waits for another application to connect at the presentation address configured for its AE title. The DICOM Manager will accept associations with Presentation Contexts for Service Object Pair (SOP) classes of the Storage, Query-Retrieve (C-MOVE and C-FIND only) and Verification Service Classes.
- When performing a Storage Service Class (SCP), the DICOM Manager will receive images and store them into the system's local database. The same AE may be used (with a configurable different AE title) to access the local MOD or different local hard disk folders.
- When performing Query-Retrieve Service Class (C-FIND SCP), the DICOM Manager will query its local database according to the request's parameters, and will send the results to the issuer.
- When performing Query-Retrieve Service Class (C-MOVE SCP), the DICOM Manager will issue a C-STORE (SCU) to the target AE for every image found according to the request.

#### 4.1.2.2. Functional Definition of Print Manager

The Print-Manager is a Graphical User Interface (GUI) based application. It enables the user to print predefined images using the DICOM protocol. The user can specify as a printing destination one of several predefined printers. The user can also modify some of the printing parameters such as the film size and format. The following figure provides an illustration of Print-Manager activities:

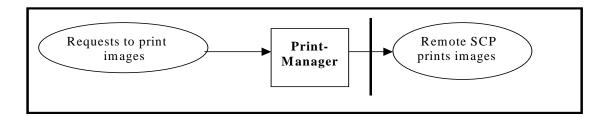


Figure 3: Illustration of Print Manager

### 4.2. AE Specifications

The Extended Brilliance Workspace V3.x consists of 2 AE, The DICOM Manager and Print Manager. These two AE's will be described in the subsections 4.2.1 and 4.2.2.

#### 4.2.1. DICOM Manager

Every detail of this specific Application Entity shall be completely specified under this section.

#### 4.2.1.1. **SOP Classes**

This Application Entity provides Standard Conformance to the following SOP Classes.

**Table 4: SOP Classes for DICOM Manager** 

SOP Class Name	SOP Class UID	SCU	SCP
Computed Radiography Image Storage	1.2.840.10008.5.1.4.1.1.1	Yes	Yes
Digital X-Ray Image Storage - for Presentation	1.2.840.10008.5.1.4.1.1.1.1	Yes	Yes
Digital X-Ray Image Storage - for Processing	1.2.840.10008.5.1.4.1.1.1.1	Yes	Yes
CT Image Storage	1.2.840.10008.5.1.4.1.1.2	Yes	Yes
MR Image Storage	1.2.840.10008.5.1.4.1.1.4	Yes	Yes
Secondary Capture Image Storage	1.2.840.10008.5.1.4.1.1.7	Yes	Yes
Multi-frame Grayscale Byte Secondary Capture Image Storage (**)	1.2.840.10008.5.1.4.1.1.7.2	Yes	Yes
Multi-frame True Color Secondary Capture mage Storage (**)	1.2.840.10008.5.1.4.1.1.7.4	Yes	Yes
General ECG Waveform Storage	1.2.840.10008.5.1.4.1.1.9.1.2	Yes	Yes
Grayscale Softcopy Presentation State Storage (*)	1.2.840.10008.5.1.4.1.1.11.1	Yes	Yes
X-Ray Angiographic Image Storage (***)	1.2.840.10008.5.1.4.1.1.12.1	Yes	Yes
X-Ray Radiofluoroscopic Image Storage (***)	1.2.840.10008.5.1.4.1.1.12.2	Yes	Yes
Nuclear Medicine Image Storage (**)	1.2.840.10008.5.1.4.1.1.20	Yes	Yes
Raw Data Storage (*)	1.2.840.10008.5.1.4.1.1.66	Yes	Yes
Key Object Selection Document (*)	1.2.840.10008.5.1.4.1.1.88.59	Yes	Yes
Encapsulated PDF (*)	1.2.840.10008.5.1.4.1.1.104.1	Yes	Yes
Positron Emission Tomography Image Storage	1.2.840.10008.5.1.4.1.1.128	Yes	Yes
RT Image Storage	1.2.840.10008.5.1.4.1.1.481.1	Yes	Yes
RT Structure Set Storage	1.2.840.10008.5.1.4.1.1.481.3	Yes	Yes
RT Plan Storage	1.2.840.10008.5.1.4.1.1.481.5	Yes	Yes
Study Root Query/Retrieve Information Model – FIND	1.2.840.10008.5.1.4.1.2.2.1	Yes	Yes
Study Root Query/Retrieve Information Model – MOVE	1.2.840.10008.5.1.4.1.2.2.2	Yes	Yes
Storage Commitment Push Model	1.2.840.10008.1.20.1	Yes	No
erification SOP Class	1.2.840.10008.1.1	Yes	Yes

#### Notes:

- (\*) These SOP Classes are only supported for storage (not for viewing/processing)
- (\*\*) These SOP Classes are supported for storage; they are also supported for viewing/processing by certain optional applications when installed on the system
- (\*\*\*) Only single-frame XA/RF are supported

#### 4.2.1.2. Association Policies

#### 4.2.1.2.1. General

The DICOM standard application context shall be specified.

#### **Table 5: DICOM Application Context**

Application Conte	xt Name	1.2.840.10008.3.1.1.1

#### 4.2.1.2.2. Number of Associations

The number of simultaneous associations that will be accepted by DICOM Manager is limited on 50.

#### Table 6: Number of Associations as an Association Initiator for DICOM-Manager

Maximum number of simultaneous associations	Unlimited
---	-----------

#### Table 7: Number of Associations as an Association Acceptor for DICOM-Manager

Maximum number of simultaneous associations	50
---	----

#### 4.2.1.2.3. Asynchronous Nature

If the implementation supports negotiation of multiple outstanding transactions this is stated here, along with the maximum number of outstanding transactions supported.

#### Table 8: Asynchronous Nature as an Association Initiator for DICOM-Manager

Maximum number of outstanding asynchronous transactions	1
---	---

#### 4.2.1.2.4. Implementation Identifying Information

The value supplied for Implementation Class UID is documented here. If a version name is supplied, this fact is documented here. Policies defining the values supplied for version name may be stated here.

Table 9: DICOM Implementation Class and Version for DICOM-Manager

Implementation Class UID	1.3.46.670589.33.1.1
Implementation Version Name	BRCONN_3.0

#### 4.2.1.2.5. Communication Failure Handling

The behavior of the AE during communication failure is summarized in Table 10.

**Table 10: Communication Failure Behavior** 

Exception	Behavior
ARTIM Timeout	The system stops the ARTIM timer and close the transport connection

Exception	Behavior	
Association Timeout	A release request is sent in order to close the association	

#### 4.2.1.3. Association Initiation Policy

This describes the conditions under which the AE will initiate an association.

The behavior of the AE during association rejection is summarized in Table 11.

**Table 11: DICOM Association Rejection Handling** 

Result	Source	Reason/Diagnosis	Behavior
1 –	1 – DICOM UL service-user	1 – no-reason-given	The connection is closed
rejected- permanent		2 – application- context-name-not- supported	The connection is closed
		3 – calling-AE-title- not-recognized	The connection is closed
		7 – called-AE-title- not-recognized	The connection is closed
	2 - DICOM UL service-provider	1 – no-reason-given	The connection is closed
	(ACSE related function)	2 – protocol-version- not-supported	The connection is closed
	3 – DICOM UL service-provider (presentation related function)	1 – temporary- congestion	The connection is closed
		2 – local-limit- exceeded	The connection is closed
2 –	1 – DICOM UL service-user	1 – no-reason-given	The connection is closed
rejected- transient		2 – application- context-name-not- supported	The connection is closed
		3 – calling-AE-title- not-recognized	The connection is closed
		7 – called-AE-title- not-recognized	The connection is closed
	2 - DICOM UL service-provider	1 – no-reason-given	The connection is closed
	(ACSE related function)	2 – protocol-version- not-supported	The connection is closed
	3 – DICOM UL service-provider (presentation related function)	1 – temporary- congestion	The connection is closed
		2 – local-limit- exceeded	The connection is closed

The behavior of the AE on receiving an association abort is summarized in Table 12.

**Table 12: DICOM Association Abort Handling** 

Source	Reason/Diagnosis	Behavior
0 – DICOM UL service-user	0 - reason-not-specified	The connection is closed
2 – DICOM UL service-provider	0 - reason-not-specified	The connection is closed
	1 – unrecognized-PDU	The connection is closed
	2 – unexpected-PDU	The connection is closed
	4 – unrecognized-PDU parameter	The connection is closed
	5 – unexpected-PDU parameter	The connection is closed
	6 – invalid-PDU- parameter value	The connection is closed

The behavior of the AE for sending an association abort is summarized in Table 13.

**Table 13: DICOM Association Abort Policies** 

Source	Reason/Diagnosis	Behavior
0 – DICOM UL service-user	0 - reason-not-specified	When the system tries to disconnect before receiving an association accept but after sending association request
		When receiving association accept with no presentation context item
		When receiving association accept where all items in the presentation context item list are not accepted by remote system
		When an association timeout (configurable per remote device) expired (timeout which determines how long to keep an idle association).
		When receiving a PDU whose size is bigger then the agreed max PDU size
2 – DICOM UL service-provider	1 – unrecognized-PDU	When ever the system receives unexpected or unrecognized PDU (according to the DICOM UPPER LAYER PROTOCOL STATE TRANSITION TABLE in chapter 8 of the DICOM standard).

#### 4.2.1.3.1. (Real-World) Activity – Verification (C-ECHO)

#### 4.2.1.3.1.1. Description and Sequencing of Activities

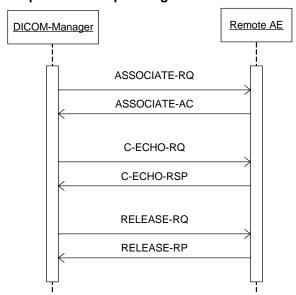


Figure 4: (Real World) Activity – DICOM Manager (C-ECHO SCU)

DICOM Manager initiates an association when the user points to one of the icons in the devices tool-bar, clicks the right mouse button and selects "Verify Connection" operation.

#### 4.2.1.3.1.2. Proposed Presentation Contexts

Each time an association is initiated, the association initiator proposes a number of presentation contexts to be used on that association.

In this subsection, the presentation contexts proposed by DICOM Manager for (Real-World) Activity – Verification (C-ECHO) are defined in Table 14

Table 14: Proposed Presentation Contexts for (Real-World) Activity – DICOM Manager – C-ECHO SCU

Presentation Context Table						
Abstract Syntax			ransfer Syntax		Extended	
Name	UID	Name List	UID List	Role	Negotiation	
Verification SOP Class	1.2.840.10008.1.1	ELE ILE	1.2.840.10008.1.2.1 1.2.840.10008.1.2	SCU	None	

#### 4.2.1.3.1.3. SOP Specific Conformance for SOP Classes

DICOM Manager provides standard conformance to the DICOM V3.0. All details regarding the specific conformance, including response behavior to all status codes, both from an application level and communication errors are provided in Table 15.

Table 15: DICOM C-ECHO Command Response Status Handling Behavior

Service Status	Code	Further Meaning	Behavior
Success	0000	Success	The SCU has successfully send C-ECHO
Other than Success	<>0000	Problems with sending the C-ECHO	The SCU failed to send the C-ECHO; user is notified

#### 4.2.1.3.2. (Real-World) Activity – Storage (C\_STORE)

#### 4.2.1.3.2.1. Description and Sequencing of Activities

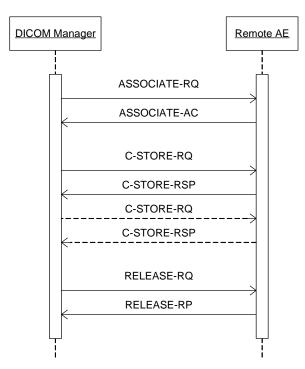


Figure 5: (Real World) Activity - DICOM Manager (C-STORE SCU)

The associated Real-World Activity is a request for retrieval of images from the disk/memory and storage of the images to a remote system using a C-STORE command.

#### 4.2.1.3.2.2. Proposed Presentation Contexts

Each time an association is initiated, the association initiator proposes a number of presentation contexts to be used on that association. In this subsection, the presentation contexts proposed by DICOM Manager for (Real-World) Activity – DICOM Manager (C-STORE SCU) are defined in Table 16. Explicit VR Transfer Syntaxes for a specific AE target may be restricted using the configuration utility.

Table 16: Proposed Presentation Contexts for (Real-World) Activity – DICOM Manager – C-STORE SCU

Presentation Context Table					
Abstract	Т	ransfer Syntax		Extended	
Name	UID	Name List	UID List	Role Negotiation	
Computed Radiography Image Storage	1.2.840.10008.5.1.4.1.1.1	ELE ILE	1.2.840.10008.1.2.1 1.2.840.10008.1.2	SCU	None
Digital X-Ray Image Storage – for Presentation	1.2.840.10008.5.1.4.1.1.1	ELE ILE	1.2.840.10008.1.2.1 1.2.840.10008.1.2	SCU	None

Presentation Context Table					
Abstract Syntax			Transfer Syntax		Extended
Name	UID	Name List	UID List	Role	Negotiation
Digital X-Ray Image Storage – for Processing	1.2.840.10008.5.1.4.1.1.1.1	ELE	1.2.840.10008.1.2.1 1.2.840.10008.1.2	SCU	None
CT Image Storage	1.2.840.10008.5.1.4.1.1.2	ELE	1.2.840.10008.1.2.1 1.2.840.10008.1.2	SCU	None
MR Image Storage	1.2.840.10008.5.1.4.1.1.4	ELE	1.2.840.10008.1.2.1 1.2.840.10008.1.2	SCU	None
Secondary Capture Image Storage	1.2.840.10008.5.1.4.1.1.7	ELE	1.2.840.10008.1.2.1 1.2.840.10008.1.2	SCU	None
Multi-frame Grayscale Byte Secondary Capture Image Storage	1.2.840.10008.5.1.4.1.1.7.2	ELE	1.2.840.10008.1.2.1 1.2.840.10008.1.2	SCU	None
Multi-frame True Color Secondary Capture Image Storage	1.2.840.10008.5.1.4.1.1.7.4	ELE ILE	1.2.840.10008.1.2.1 1.2.840.10008.1.2	SCU	None
General ECG Waveform Storage	1.2.840.10008.5.1.4.1.1.9.1.2	ELE ILE	1.2.840.10008.1.2.1 1.2.840.10008.1.2	SCU	None
Grayscale Softcopy Presentation State Storage	1.2.840.10008.5.1.4.1.1.11.1	ELE	1.2.840.10008.1.2.1 1.2.840.10008.1.2	SCU	None
X-Ray Angiographic Image Storage	1.2.840.10008.5.1.4.1.1.12.1	ELE	1.2.840.10008.1.2.1 1.2.840.10008.1.2	SCU	None
X-Ray Radiofluoroscopic Image Storage	1.2.840.10008.5.1.4.1.1.12.2	ELE	1.2.840.10008.1.2.1 1.2.840.10008.1.2	SCU	None
Nuclear Medicine Image Storage	1.2.840.10008.5.1.4.1.1.20	ELE ILE	1.2.840.10008.1.2.1 1.2.840.10008.1.2	SCU	None
Raw Data Storage	1.2.840.10008.5.1.4.1.1.66	ELE	1.2.840.10008.1.2.1 1.2.840.10008.1.2	SCU	None
Key Object Selection Document	1.2.840.10008.5.1.4.1.1.88.59	ELE	1.2.840.10008.1.2.1 1.2.840.10008.1.2	SCU	None
Encapsulated PDF	1.2.840.10008.5.1.4.1.1.104.1	ELE	1.2.840.10008.1.2.1 1.2.840.10008.1.2	SCU	None
Positron Emission Tomography Image Storage	1.2.840.10008.5.1.4.1.1.128	ELE	1.2.840.10008.1.2.1 1.2.840.10008.1.2	SCU	None
RT Image Storage	1.2.840.10008.5.1.4.1.1.481.1	ELE ILE	1.2.840.10008.1.2.1 1.2.840.10008.1.2	SCU	None
RT Structure Set Storage	1.2.840.10008.5.1.4.1.1.481.3	ELE ILE	1.2.840.10008.1.2.1 1.2.840.10008.1.2	SCU	None
RT Plan Storage	1.2.840.10008.5.1.4.1.1.481.5	ELE ILE	1.2.840.10008.1.2.1 1.2.840.10008.1.2	SCU	None

DICOM Manager prefers an explicit Transfer Syntax encoding. If offered a choice of Transfer Syntax's in a Presentation Context, it will apply the following priorities to the choice of Transfer Syntax:

- DICOM Explicit VR Little Endian.
- DICOM Implicit VR Little Endian.

#### 4.2.1.3.2.3. SOP Specific Conformance for SOP Classes

DICOM Manager provides standard conformance to the DICOM V3.0 Storage Service Class as an SCU for SOP Classes mentioned in the previous section.

Multiple C-STORE operations can be performed over a single association. Upon receiving a C-STORE confirmation containing a successful status, this implementation will perform the next C-STORE operation (if this operation is the result of the Series Level Move request). The association will be kept open if possible.

Any unsuccessful status (error or warning), returned in the C-STORE confirmation, results in termination of sending further C-Store requests (if any in the queue) and reporting of the error to the system log file.

There are two timeouts for the association. One timeout, "Association Timeout" is used to close an idle association. For C-Store the default is 120 sec but can be configured per remote node. The other timeout is "Service Timeout" which detects that no data is transmitted over the association and closes it. The default for C-Store is 5 minutes.

The system creates CT, PET, NM, Single and Multi-frame Secondary Capture Images and RT Structure Sets. In section 8.1.1 an overview of the created objects is defined.

All details regarding the specific conformance, including response behavior to all status codes, both from an application level and communication errors are provided in Table 17.

Table 17: DICOM C-STORE Command Response Status Handling Behavior

Service Status	Code	Further Meaning	Behavior
Success	0000	Success	Storage successful.
Failure	0122	Refused – SOP Class not supported	Message by transfer result – Unknown reason
	A700	Refused – Out of Resources	Message by transfer result – Out of Resources
	A900	Error - Data Set does not match SOP	Message by transfer result – Unknown reason
	C000	Error – Cannot understand	Message by transfer result – Store failed
Warning	B000	Coercion of Data Elements	Warning status is treated as success
	B006	Elements Discarded	Warning status is treated as success
		Data Set does not match	Warning status is treated as success

#### 4.2.1.3.3. (Real-World) Activity – Storage Commitment

#### 4.2.1.3.3.1. Description and Sequencing of Activities

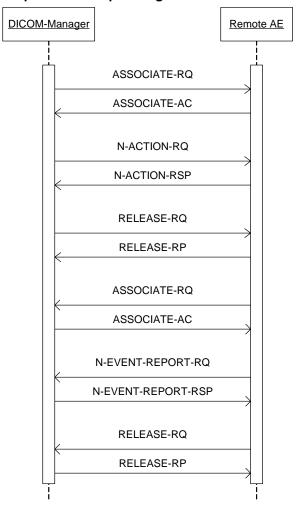


Figure 6: (Real World) Activity – DICOM Manager (Storage Commitment)

DICOM-Manager will attempt to initiate a new association when requested to commit the images that were stored on a remote device, which supports the storage Commitment Service.

The associated real world activity for the N-ACTION is a storage commitment request to the remote storage device.

The associated real world activity for the N-EVENT-REPORT operation is the completion of the storage commitment by the remote device. DICOM-Manager will issue a failure status if it is unable to properly handle the storage commitment report event.

#### 4.2.1.3.3.2. Proposed Presentation Contexts

Each time an association is initiated, the association initiator proposes a number of presentation contexts to be used on that association.

In this subsection, the presentation contexts proposed by DICOM Manager for (Real-World) Activity – Storage Commitment are defined in Table 18

Table 18: Proposed Presentation Contexts for (Real-World) Activity – DICOM Manager – Storage Commitment

Presentation Context Table						
Abstra	7	ransfer Syntax		Extended		
Name	UID	Name List	UID List	Role	Negotiation	
Storage Commitment Push Model SOP Class	1.2.840.10008.1.20.1	ELE ILE	1.2.840.10008.1.2.1 1.2.840.10008.1.2	SCU	None	

#### 4.2.1.3.3.3. SOP Specific Conformance for SOP Classes

DICOM-Manager provides standard conformance to the DICOM V3.0 Storage Commitment Service Class using Push Model as an SCU.

Multiple N-ACTION requests can be performed over a single association. Multiple N-EVENT-REPORT requests can be accepted over a single association.

After all N-ACTION requests that are waiting in the stack are issued, association will be closed with the timeout of 60 seconds.

A remote system reports about storage commitment completion using N-EVENT-REPORT command. The system can also accept the N-EVENT-REPORT commands over a separate association initiated by the remote system, using reverse role negotiation.

All details regarding the specific conformance, including response behavior to all status codes, both from an application level and communication errors are provided in Table 19 for N-ACTION and in Table 21 for N-EVENT-REPORT

Table 19: DICOM N-ACTION Command Response Status Handling Behavior

:	Service Status	Code	Further Meaning	Behavior
,	Success	0000	Success	The request for storage commitment is considered successfully stored
	her than ccess	<>0000	Problems with sending the N-ACTION	The association is aborted and the request for storage commitment is marked as failed

Table 20: Storage Commitment N-EVENT-REPORT Behavior

Event Type Name	Event Type	Behavior
Storage Commitment Request Successful	1	Successfully committed instances are marked as "transferred"
Storage Commitment Request Complete – Failures Exist	2	

Table 21: DICOM N-EVENT-REPORT Command Response Status Handling Behavior

Service Status	Code	Further Meaning	Behavior
Success	0000	Success	The storage commitment result has been successfully received.
Failure	0211	Unrecognized Operation	The transaction UID in the N-EVENT-REPORT request is not recognized
	0213	Resource Limitation	The Transaction UID in the N-EVENT-REPORT request has expired.
	0113	No Such Event Type	An invalid Event Type ID was supplied in the N-EVENT-REPORT.
	0110	Processing Failure	An internal error occurred during processing
	0115	Invalid Argument Value	One of more SOP Instance UIDs with the Referenced SOP Sequence (0008.1199) or Failed SOP Sequence (0008,1198) was not included in the Storage Commitment Request associated with this Transaction UID.

#### 4.2.1.3.4. (Real-World) Activity - DICOM-Manager C-FIND (SCU)

#### 4.2.1.3.4.1. Description and Sequencing of Activities

DICOM-Manager initiates an association when the user clicks on one of the icons in the devices tool-bar.

The DICOM-Manager searches (C-FIND) by Study Level following by Series level and, optionally (configurable), by Image Level. The association remains open until the user explicitly closes it by clicking again on the device icon - the Query will be closed with a C-Release

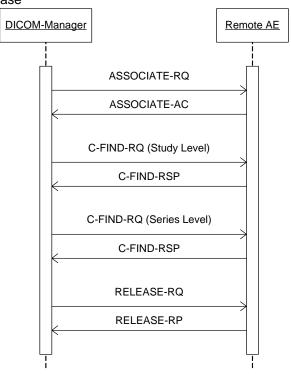


Figure 7: (Real World) Activity – DICOM-Manager C-FIND (SCU)

#### 4.2.1.3.4.2. Proposed Presentation Contexts

Each time an association is initiated, the association initiator proposes a number of presentation contexts to be used on that association. In this subsection, the presentation contexts proposed by Archive-Manager for (Real-World) Activity – DICOM-Manager C-FIND (SCU) are defined in Table 22

Table 22: Proposed Presentation Contexts for (Real-World) Activity – Archive-Manager C-FIND (SCU)

Presentation Context Table						
,	Abstract Syntax	Tra	nsfer Syntax	Role	Extended Negotiation	
Name	UID	Name List	UID List	Kole		
Study Root Query /Retrieve Information Model - FIND	1.2.840.10008.5.1.4.1.2.2.1	ELE ILE	1.2.840.10008.1.2.1 1.2.840.10008.1.2	SCU	None	

#### 4.2.1.3.4.3. SOP Specific Conformance for SOP Classes

The DICOM-Manager provides standard conformance to the DICOM V3.0. The DICOM-Manager supports the following Study and Series level attributes Sub-selection on the received list of patients after query will be done on the local memory.

**Table 23: Supported Study and Series Query Level Attributes** 

Query Level	Query Key			Value	Type of
Query Level	Name	Tag	VR	value	matching
Study	Specific Character Set	0008,0005	CS	None	None
	Study Date	0008,0020	DA	User Input	S, U, R
	Study Time	0008,0030	TM		None
	Accession Number	0008,0050	SH	User Input	S
	Query/Retrieve Level	0008,0052	CS	STUDY	S
	Modalities in Study	0008,0061	CS	User Input	S
	Referring Physician's Name *	0008,0090	PN	User Input	S, U, *
	Study Description	0008,1030	LO	User Input	S, U, *
	Patient's Name *	0010,0010	PN	User Input	S, U, *
	Patient ID	0010,0020	LO	User Input	S, U, *
	Patient's Birth Date	0010,0030	DA		None
	Patient's Birth Time	0010,0032	TM		None
	Patient's Sex	0010,0040	CS		None
	Study Instance UID	0020,000D	UI		None
	Study ID	0020,0010	SH		None
	Number of Study Related Series	0020,1206	IS		None
	Number of Study Related Images	0020,1208	IS		None
	Performed Procedure Step Description	0040,0254	LO		None
Series	Specific Character Set	0008,0005	CS		None
	Series Date	0008,0021	DA		None
	Series Time	0008,0031	TM		None
	Query/Retrieve Level	0008,0052	CS	SERIES	S
	Modality	0008,0060	CS		None
	Manufacturer	0008,0070	LO		None
	Series Description	0008,103E	LO		None
	Body Part Examined	0018,0015	CS		None
	Protocol Name	0018,1030	LO		None
	Study Instance UID	0020,000D	UI	Parent Study	None
	Series Instance UID	0020,000E	UI		None
	Series Number	0020,0011	IS		None
	Number of Series Related Instances	0020,1209	IS		None
	Performed Procedure Step Start Date	0040,0244	DA		None
	Performed Procedure Step Start Time	0040,0245	TM		None

Over I such	Query Key			Value	Type of
Query Level	Name	Tag	VR	value	matching
	Request Attributes Sequence	0040,0275	SQ		None
	>Requested Procedure ID	0040,1001	SH		None
	>Scheduled Procedure Step ID	0040,0009	SH		None
Image	Specific Character Set	0008,0005	CS		None
	Image Type	8000,8000	CS		None
	Instance Creation Date	0008,0012	DA		None
	Instance Creation Time	0008,0013	TM		None
	SOP Class UID	0008,0016	UI		None
	SOP Instance UID	0008,0018	UI		None
	Query/Retrieve Level	0008,0052	CS	IMAGE	S
	Contrast Bolus Agent	0018,0010	LO		None
	Slice Thickness	0018,0050	DS		None
	KVP	0018,0060	DS		None
	Series Instance UID	0020,000E	UI		None
	Instance Number	0020,0013	IS		None
	Patient Orientation	0020,0020	CS		None
	Image Orientation Patient	0020,0037	DS		None
	Slice Location	0020,1041	DS		None
	Sample per Pixel	0028,0002	US		None
	Photometric Interpretation	0028,0004	CS		None
	Rows	0028,0010	US		None
	Columns	0028,0011	US		None
	Pixel Spacing	0028,0030	DS		None

<sup>\*</sup> Note: The column Type of Matching of the table should be read as follows: The types of Matching supported by the C-FIND SCP. A "S" indicates the identifier attribute can specify Single Value Matching, a "R" will indicate Range Matching, a "\*" will denote wildcard matching, an "U" will indicate universal matching, and "L" will indicate that UID lists are supported for matching. "NONE" indicates that no matching is supported, but that values for this element in the database can be returned.

All details regarding the specific conformance, including response behavior to all status codes, both from an application level and communication errors are provided in Table 24

Table 24: DICOM C-FIND Command Response Status Handling Behavior

Service Status	Code	Further Meaning	Behavior
Success	0000	Success	Matching successful.
Failure	A700	Refused	Out of Resources
	A900	Failed	Unknown reason
	C000	Failed	Unknown reason

#### 4.2.1.3.5. (Real-World) Activity – DICOM-Manager C-MOVE (SCU)

#### 4.2.1.3.5.1. Description and Sequencing of Activities

DICOM-Manager initiates an association when an image processing application asks for image loading from a specified source device using a proprietary IPC protocol.

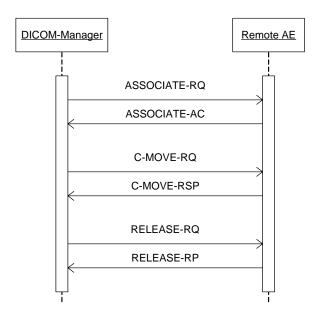


Figure 8: (Real World) Activity – DICOM-Manager C-MOVE (SCU)

#### 4.2.1.3.5.2. Proposed Presentation Contexts

Each time an association is initiated, the association initiator proposes a number of presentation contexts to be used on that association. In this subsection, the presentation contexts proposed by Memory-Manager for (Real-World) Activity – Memory-Manager C-MOVE (SCU) are defined in Table 25.

Table 25: Proposed Presentation Contexts for (Real-World) Activity – DICOM-Manager C-MOVE (SCU)

Presentation Context Table					
,	Abstract Syntax	Tra	ınsfer Syntax	Dala	Extended
Name	UID	Name List	UID List	Role	Negotiation
Study Root Query/Retrieve Information Model - MOVE	1.2.840.10008.5.1.4.1.2.2.2	ILE ELE	1.2.840.10008.1.2 1.2.840.10008.1.2.1	SCU	None

#### 4.2.1.3.5.3. SOP Specific Conformance for SOP Classes

DICOM-Manager provides standard conformance to the DICOM V3.0 Query/Retrieve Service Class as an SCU for the SOP Class Study Root Query/Retrieve Information Model – Move.

All details regarding the specific conformance, including response behavior to all status codes, both from an application level and communication errors are provided in Table 26.

Table 26: DICOM C-MOVE Command Response Status Handling Behavior

Service Status	Code	Further Meaning	Behavior
Success	0000	Success	Storage successful.
Failure	A701	Refused – Out of Resources	Message by transfer result – Refused Unknown reason
	A702	Refused – Out of Resources	Message by transfer result – Refused Store Failed
	A801	Refused – Move Destination Unknown	Message by transfer result – Refused Unknown target
	A900	Error – Identifier Does Not Match SOP Class	Message by transfer result – Failed Unknown reason
	C000	Error – Unable to Process	Message by transfer result – Failed Store Failed
Warning	B000	Sub-operations complete – One or more failures	When ever one of the store operations failed
Cancel	FE00	Cancel	Message by transfer result – Refused Connection closed on timeout.

#### 4.2.1.4. Association Acceptance Policy

Each AE specification shall contain a description of the association acceptance policies of the AE. This describes the conditions under which the AE will accept an association.

The AE association rejection policies are summarized in Table 27.

**Table 27: DICOM Association Rejection Policies** 

Result	Source	Reason/Diagnosis	Explanation
1 – rejected- permanent	jected-	2 – application- context-name-not- supported	When receiving association request and the application context name is not supported
		3 – calling-AE-title- not-recognized	When receiving association request and the calling AE title is not supported
		7 – called-AE-title- not-recognized	When receiving association request and the called AE title is not supported
	2 – DICOM UL service-provider (ACSE related function)	1 – no-reason-given	When receiving association request and all of the items in the presentation context item list are not supported by the system
		2 – protocol-version- not-supported	When receiving an association request and the protocol version received is not supported

The behavior of the AE on receiving an association abort is summarized in Table 28:

**Table 28: DICOM Association Abort Handling** 

Source	Reason/Diagnosis	Behavior
0 – DICOM UL service-user	0 - reason-not-specified	The connection is closed
2 – DICOM UL service-provider	0 - reason-not-specified	The connection is closed
	1 – unrecognized-PDU	The connection is closed
	2 – unexpected-PDU	The connection is closed
	4 – unrecognized-PDU parameter	The connection is closed
	5 – unexpected-PDU parameter	The connection is closed
	6 – invalid-PDU- parameter value	The connection is closed

The behavior of the AE for sending an association abort is summarized in Table 28:

**Table 29: DICOM Association Abort Policies** 

Source	Reason/Diagnosis	Behavior
0 – DICOM UL service-user	0 – reason-not-specified	When an association timeout (configurable per remote device) expired (timeout which determines how long to keep an idle association).  When receiving a PDU whose size is bigger then the agreed max PDU size

Source	Reason/Diagnosis	Behavior
2 – DICOM UL service-provider	1 – unrecognized-PDU	When ever the system receives unexpected or unrecognized PDU (according to the DICOM UPPER LAYER PROTOCOL STATE TRANSITION TABLE in chapter 8 of the DICOM standard).

#### 4.2.1.4.1. (Real-World) Activity – DICOM Manager (C-ECHO SCP)

#### 4.2.1.4.1.1. Description and Sequencing of Activities

A remote system requests verification from DICOM Manager using the C-ECHO command.

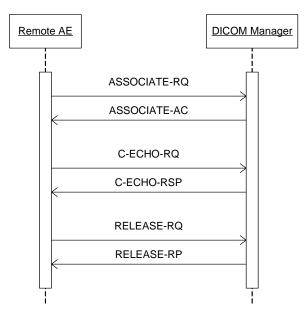


Figure 9: (Real World) Activity – DICOM Manager (C-ECHO SCP)

#### 4.2.1.4.1.2. Accepted Presentation Contexts

Any of the presentation contexts shown in Table 30 is acceptable to DICOM Manager (C-ECHO SCP).

Table 30: Acceptable Presentation Contexts for <(Real-World) Activity – DICOM Manager (C-ECHO SCP)

Presentation Context Table						
	Abstract Syntax	Transfer Syntax		Role	Extended	
Name	UID	Name List	UID List	Kole	Negotiation	
Verification SOP Class	1.2.840.10008.1.1	ILE ELE	1.2.840.10008.1.2 1.2.840.10008.1.2.1	SCU	None	

#### 4.2.1.4.1.3. SOP Specific Conformance for SOP Classes

DICOM Manager (C-ECHO SCP) provides standard conformance to the DICOM V3.0 verification SOP Class.

The behavior of an Application Entity SOP class is summarized as shown in Table 31. The standard as well as the manufacturer specific status codes and their corresponding behavior shall be specified.

Table 31: DICOM Manager (C-ECHO SCP) Status Response

Service Statu	s Code	Further Meaning	Description
Success	0000	Success	C-ECHO command was successful received
Other than Success	<>0000	Problems with receiving the C-ECHO	Problems with receiving the C-ECHO

# 4.2.1.4.2.1. Description and Sequencing of Activities Remote AE

4.2.1.4.2. (Real-World) Activity – DICOM Manager (C-STORE SCP)

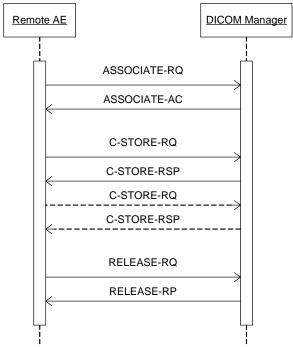


Figure 10: (Real World) Activity – DICOM Manager C-STORE (SCP)

The real world activity associated with the C-STORE operation is the storage of the image in the memory of the system upon which DICOM Manager is running in order to make it available for immediate processing by applications. DICOM Manager will issue a failure status if it is unable to store the image in the memory.

#### 4.2.1.4.2.2. Accepted Presentation Contexts

Any of the Presentation Contexts shown in Table 32 is acceptable to the DICOM Manager C-STORE as SCP.

Table 32: Acceptable Presentation Contexts for (Real-World) Activity - DICOM Manager (C-STORE SCP)

Presentation Context Table							
Abstract	Transfer Syntax		Role	Extended			
Name	UID	Name List	UID List	Kole	Negotiation		
Computed Radiography Image Storage	1.2.840.10008.5.1.4.1.1.1	ELE ILE	1.2.840.10008.1.2.1 1.2.840.10008.1.2	SCP	None		
Digital X-Ray Image Storage  – for Presentation	1.2.840.10008.5.1.4.1.1.1.1	ELE ILE	1.2.840.10008.1.2.1 1.2.840.10008.1.2	SCP	None		
Digital X-Ray Image Storage  – for Processing	1.2.840.10008.5.1.4.1.1.1.1	ELE ILE	1.2.840.10008.1.2.1 1.2.840.10008.1.2	SCP	None		
CT Image Storage	1.2.840.10008.5.1.4.1.1.2	ELE	1.2.840.10008.1.2.1 1.2.840.10008.1.2	SCP	None		

Presentation Context Table						
Abstract Sy	Transfer Syntax		Role	Extended		
Name	UID	Name List	UID List	Kole	Negotiation	
MR Image Storage	1.2.840.10008.5.1.4.1.1.4	ELE ILE	1.2.840.10008.1.2.1 1.2.840.10008.1.2	SCP	None	
Secondary Capture Image Storage	1.2.840.10008.5.1.4.1.1.7	ELE ILE	1.2.840.10008.1.2.1 1.2.840.10008.1.2	SCP	None	
Multi-frame Grayscale Byte Secondary Capture Image Storage	1.2.840.10008.5.1.4.1.1.7.2	ELE ILE	1.2.840.10008.1.2.1 1.2.840.10008.1.2	SCP	None	
Multi-frame True Color Secondary Capture Image Storage	1.2.840.10008.5.1.4.1.1.7.4	ELE ILE	1.2.840.10008.1.2.1 1.2.840.10008.1.2	SCP	None	
General ECG Waveform Storage	1.2.840.10008.5.1.4.1.1.9.1.2	ELE ILE	1.2.840.10008.1.2.1 1.2.840.10008.1.2	SCP	None	
Grayscale Softcopy Presentation State Storage	1.2.840.10008.5.1.4.1.1.11.1	ELE ILE	1.2.840.10008.1.2.1 1.2.840.10008.1.2	SCP	None	
X-Ray Angiographic Image Storage	1.2.840.10008.5.1.4.1.1.12.1	ELE ILE	1.2.840.10008.1.2.1 1.2.840.10008.1.2	SCP	None	
X-Ray Radiofluoroscopic Image Storage	1.2.840.10008.5.1.4.1.1.12.2	ELE ILE	1.2.840.10008.1.2.1 1.2.840.10008.1.2	SCP	None	
Nuclear Medicine Image Storage	1.2.840.10008.5.1.4.1.1.20	ELE ILE	1.2.840.10008.1.2.1 1.2.840.10008.1.2	SCP	None	
Raw Data Storage	1.2.840.10008.5.1.4.1.1.66	ELE ILE	1.2.840.10008.1.2.1 1.2.840.10008.1.2	SCP	None	
Encapsulated PDF	1.2.840.10008.5.1.4.1.1.104.1	ELE ILE	1.2.840.10008.1.2.1 1.2.840.10008.1.2	SCP	None	
Positron Emission Tomography Image Storage	1.2.840.10008.5.1.4.1.1.128	ELE ILE	1.2.840.10008.1.2.1 1.2.840.10008.1.2	SCP	None	
RT Image Storage	1.2.840.10008.5.1.4.1.1.481.1	ELE ILE	1.2.840.10008.1.2.1 1.2.840.10008.1.2	SCP	None	
RT Structure Set Storage	1.2.840.10008.5.1.4.1.1.481.3	ELE ILE	1.2.840.10008.1.2.1 1.2.840.10008.1.2	SCP	None	
RT Plan Storage	1.2.840.10008.5.1.4.1.1.481.5	ELE ILE	1.2.840.10008.1.2.1 1.2.840.10008.1.2	SCP	None	

#### 4.2.1.4.2.3. SOP Specific Conformance for SOP Classes

DICOM Manager provides standard conformance to the DICOM V3.0 Storage Service Class as a SCP.

DICOM Manager conforms to the SOPs of the Storage Service Class at Level 2 (Full). In case of a successful C-STORE, the stored image may be accessed by the processing applications

The user determines the duration of the storage.

If the DICOM Manager returns one of the following status codes, it means that the C-Store has been unsuccessful.

Table 33: Memory-Server C-STORE (SCP) Status Response

Service Status	Code	Further Meaning	Description
Success	0000	Successful	When ever the store operation succeeded
Failure	C000	Failed	When ever the store operation failed

#### 4.2.1.4.3. (Real-World) Activity – DICOM Manager (C-FIND SCP)

#### 4.2.1.4.3.1. Description and Sequencing of Activities

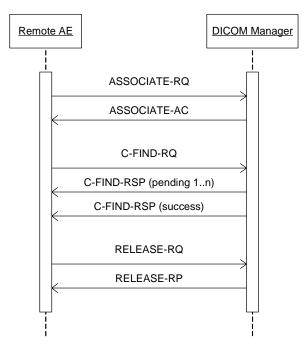


Figure 11: (Real World) Activity – Disk-Server (C-FIND SCP)

The Real World activity associated with the C-FIND command is an examination of the disk content. DICOM Manager will issue a failure status if it is unable to process the query request.

#### 4.2.1.4.3.2. Proposed Presentation Contexts

Any of the Presentation Contexts show in Table 34 is acceptable to the DICOM Manager (C-FIND SCP).

Table 34: Proposed Presentation Contexts for <(Real-World) Activity – DICOM Manager (C-FIND SCP)

Presentation Context Table							
Abstract Syntax		Transfer Syntax		Role	Extended		
Name	UID	Name List	UID List	Kole	Negotiation		
Study Root Query/Retrieve Information Model - FIND	1.2.840.10008.5.1.4.1.2.2.1	ILE ELE	1.2.840.10008.1.2 1.2.840.10008.1.2.1	SCP	None		

#### 4.2.1.4.3.3. SOP Specific Conformance for SOP Classes

DICOM Manager provides standard conformance to the DICOM V3.0 Query/Retrieve Service Class as an SCP for the following SOP Class: Study Root Query/Retrieve Information Model - FIND, UID=1.2.840.10008.5.1.4.1.2.2.1.

Disk-Server does not support Relational Search.

All Required (R) and Unique (U) Study, Series and Image level keys for the Study Root Query/Retrieve Information Model are supported.

Unsupported fields will not be returned in the C-FIND response.

C-FIND-CANCEL is supported. However, some C-FIND responses may be forwarded before the C-FIND-CANCEL takes effect.

All details regarding the specific conformance, including response behavior to all status codes, both from an application level and communication errors are provided in Table 35

Table 35: DICOM C-Find Command Response Status Handling Behavior

Service Status	Code	Further Meaning	Behavior
Success	0000	Matching complete	Matching successful
Failure	C000	General failure status	When ever the find operation failed

## 4.2.1.4.4. (Real-World) Activity – DICOM Manager (C-MOVE SCP)

#### 4.2.1.4.4.1. Description and Sequencing of Activities

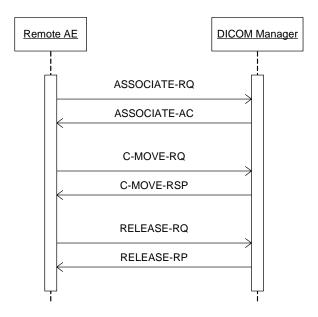


Figure 12: (Real World) Activity – DICOM Manager (C-MOVE SCP)

The Real World activity associated with the C-MOVE command is retrieval of images from the disk and storage of the images to a remote system using a C-STORE command.

DICOM Manager will issue a failure status if it is unable to process the transfer request

## 4.2.1.4.4.2. Proposed Presentation Contexts

Any of the Presentation Contexts show in Table 36 is acceptable to the DICOM Manager (C-MOVE SCP).

Table 36: Proposed Presentation Contexts for <(Real-World) Activity – DICOM Manager (C-MOVE SCP)

Presentation Context Table					
Abstract Syntax		Transfer Syntax		Role	Extended
Name	UID	Name List	UID List	Kole	Negotiation
Study Root Query/Retrieve Information Model - MOVE	1.2.840.10008.5.1.4.1.2.2.2	ILE ELE	1.2.840.10008.1.2 1.2.840.10008.1.2.1	SCP	None

## 4.2.1.4.4.3. SOP Specific Conformance for SOP Classes

DICOM Manager provides standard conformance to the DICOM V3.0 Query/Retrieve Service Class as an SCP for the following SOP Class: Study Root Query/Retrieve Information Model - MOVE, UID=1.2.840.10008.5.1.4.1.2.2.2. Prioritization of C-MOVE requests is not supported.

DICOM Manager does not support relational C-MOVE requests. All images requested in the C-MOVE will be sent over a single association (the association will not be established and torn down for each image).

All details regarding the specific conformance, including response behavior to all status codes, both from an application level and communication errors are provided in Table 37

Table 37: DICOM C-MOVE Command Response Status Handling Behavior

Service Status	Code	Further Meaning	Behavior
Success	0000	Matching complete	When ever the move operation succeeded.
Failure	A801	Refused – Move Destination Unknown	When ever the move destination is unknown to the system.
	C000	Error – Unable to Process	When ever the move operation failed.
Warning	B000	Sub-operations Complete – One or more Failures	When ever one of the store operations failed.
Pending	FF00	Pending	For every store response received.
Cancel	FE00	Cancel	When receiving a cancel move request.

## 4.2.2. Print-Manager Specifications

#### 4.2.2.1. SOP Classes

This Application Entity provides Standard Conformance to the following SOP Classes.

**Table 38: SOP Classes for Print-Manager** 

SOP Class Name	SOP Class UID	SCU	SCP
Basic Grayscale Print Management (Meta)	1.2.840.10008.5.1.1.9	Yes	No
>Basic Film Box SOP Class	1.2.840.10008.5.1.1.2	Yes	No
>Basic Film Session SOP Class	1.2.840.10008.5.1.1.1	Yes	No
>Basic Grayscale Image Box SOP Class	1.2.840.10008.5.1.1.4	Yes	No
>Printer SOP Class	1.2.840.10008.5.1.1.16	No	No
Basic Color Print Management (Meta)	1.2.840.10008.5.1.1.18	Yes	No
>Basic Film Box SOP Class	1.2.840.10008.5.1.1.2	Yes	No
>Basic Film Session SOP Class	1.2.840.10008.5.1.1.1	Yes	No
>Basic Color Image Box SOP Class	1.2.840.10008.5.1.1.4.1	Yes	No
>Printer SOP Class	1.2.840.10008.5.1.1.16	No	No

#### 4.2.2.2. Association Policies

#### 4.2.2.2.1. General

The maximum PDU Size that the Print-Manager will use is configurable, with a minimum of 2 Kbytes.

**Table 39: DICOM Application Context** 

Appli	cation Context Name	1.2.840.10008.3.1.1.1

#### 4.2.2.2.2. Number of Associations

Print-Manager can have only one open connection at a given time.

## Table 40: Number of Associations as an Association Initiator for Print-Manager

Maximum number of simultaneous associations	1

#### Table 41: Number of Associations as an Association Acceptor for Print-Manager

Maximum number of simultaneous associations	0
---	---

#### 4.2.2.3. Asynchronous Nature

Print-Manager will only allow a single outstanding operation on an association.

## Table 42: Asynchronous Nature as an Association Initiator for Print-Manager

Maximum number of outstanding asynchronous transactions	1
9 ,	

### 4.2.2.2.4. Implementation Identifying Information

The value supplied for Implementation Class UID and Version Name is documented here.

Table 43: DICOM Implementation Class and Version for Print-Manager

Implementation Class UID	1.3.46.670589.33.1.1
Implementation Version Name	BRCONN_3.0

## 4.2.2.3. Association Initiation Policy

#### 4.2.2.3.1. (Real-World) Activity - Print Manager>

## 4.2.2.3.1.1. Description and Sequencing of Activities

Print-Manager initiates an association when a print job is submitted to a DICOM printer (when the user click on the print button in the film view). The association is left open after the job is completed for a configurable time-out (so that if there are other jobs to the same printer, they will be done on the same association. Jobs to different printers are performed simultaneously.

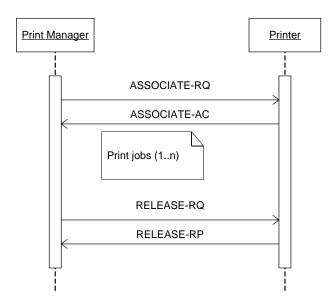


Figure 13: (Real World) Activity - Print-Manager Initiates

Normally, when the job is completed and there are no other jobs to the same printer, the print manager does close the association with an A-RELEASE request. If a TCP/IP connection timeout occurs, then the association is closed. In this case, a new association is set up when needed.

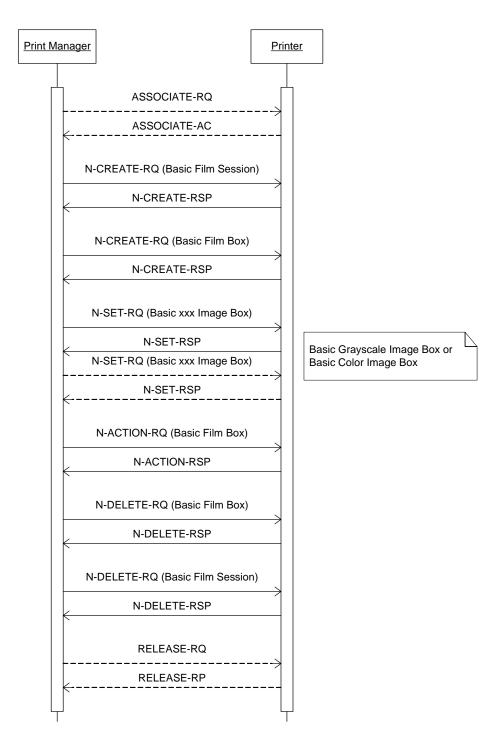


Figure 14: (Real World) Activity - Print-Manager

## 4.2.2.3.1.2. Proposed Presentation Contexts

Each time an association is initiated, the association initiator proposes a number of presentation contexts to be used on that association. In this subsection, the

presentation contexts proposed by Print-Manager for (Real-World) Activity – Print Image are defined in Table 44

Table 44: Proposed Presentation Contexts for (Real-World) Activity – Print Image

Presentation Context Table						
	Abstract Syntax	Tra	nsfer Syntax	Role	Extended	
Name	UID	Name List	UID List	Kole	Negotiation	
Basic Grayscale Print Management (Meta)	1.2.840.10008.5.1.1.9	ELE ILE	1.2.840.10008.1.2.1 1.2.840.10008.1.2	SCU	None	
Basic Color Print Management (Meta)	1.2.840.10008.5.1.1.18	ELE ILE	1.2.840.10008.1.2.1 1.2.840.10008.1.2	SCU	None	

Recommended abbreviations to be used for the module tables are:

ALWAYS the attribute is always present with a value

ANAP the Attribute is Not Always Present

Recommended abbreviations to be used for the source of the data values in the tables

AUTO the attribute value is generated automatically

CONFIG the attribute value source is a configurable parameter

#### 4.2.2.3.1.3. SOP Specific Conformance Basic Film Session SOP Class

The Printer process conforms to the Basic Film Session Sop Class. The following DIMSE service element is supported:

N-CREATE N-DELETE

The following table lists the supported attributes for the N-CREATE DIMSE.

**Table 45: Basic Film Session Presentation Module** 

Attribute Name	Tag	VR	Value	Presence of Value	Source
Number of Copies	2000,0010	IS	120	ALWAYS	CONFIG
Print Priority	2000,0020	CS	Printer configuration	ANAP	CONFIG
Medium Type	2000,0030	CS	Printer configuration	ALWAYS	CONFIG
Film Destination	2000.0040	CS	Printer configuration	ALWAYS	CONFIG

The behavior on successful and unsuccessful transfer is given in the table below.

Table 46: DICOM Command Response Status Handling Behavior for Basic Film Session N-CREATE

Service Status	Error Code	Further Meaning	Behavior
Success	0000	Film Session successfully created	The print job continues

Service Status	Error Code	Further Meaning	Behavior
*	B600	Memory Allocation not supported	The print job continues and the warning is logged

Table 47: DICOM Command Response Status Handling Behavior for Basic Film Session N-DELETE

Service Status	Error Code	Further Meaning	Behavior
Success	0000	Film Session successfully created	The SCP has completed the operation successfully
*		<> 0000	On any other status then success, the job remains in the queue manager, with status failed

## 4.2.2.3.1.4. SOP Specific Conformance Basic Film Box SOP Class

The Printer process conforms to the Basic Film Box Sop Class. The following DIMSE service elements are supported:

N-CREATE N-ACTION N-DELETE

The following table lists the supported attributes for the N-CREATE DIMSE

**Table 48: Basic Film Box Presentation Module** 

Attribute Name	Tag	VR	Value	Presence of Value	Source
Image Display Format	2010,0010	ST	Printer configuration	ALWAYS	CONFIG
Film Orientation	2010,0040	CS	PORTRAIT; LANDSCAPE	ALWAYS	CONFIG
Film Size ID	2010,0050	CS	Printer configuration	ALWAYS	CONFIG
Configuration Information	2010,0150	ST	Printer configuration	ANAP	CONFIG
Trim	2010,0140	CS	NO	ALWAYS	CONFIG

Table 49: Basic Film Box Relationship Module

Attribute Name	Tag	VR	Value	Presence of Value	Source
Referenced Film Session Sequence	2010,0500	SQ		ALWAYS	AUTO
>Referenced SOP Class UID	0008,1150	UI	UID of Parent Film Session	ALWAYS	AUTO
>Referenced SOP Instance UID	0008,1155	UI		ALWAYS	AUTO

The behavior on successful and unsuccessful transfer is given in the table below.

Table 50: DICOM Command Response Status Handling Behavior for Basic Film Box N-CREATE

Service Status	Error Code	Further Meaning	Behavior
Success	0000	Film Box successfully created	The SCP has completed the operation successfully.

Service Status	Error Code	Further Meaning	Behavior
Warning	B605	Requested Min Density or Max Density outside of Printer's operating Range	The print job continues and the warning is logged.
Failure	C616	There is an existing Film Box that has not been printed	The print job is marked as failed and the reason is logged.

N-ACTION DIMSE does not create any Data Set Attributes.

The behavior on successful and unsuccessful transfer is given in the table below.

Table 51: DICOM Command Response Status Handling Behavior for Basic Film Box N-ACTION

Service Status	Error Code	Further Meaning	Behavior
Success	0000	Film accepted for printing	The print job continues.
Warning	B603	Film Box SOP Instance Hierarchy does not contain Image Box SOP Instances	The print job continues and the warning is logged and reported to the user.
B604		Image Size is larger than Image Box Size – The Image has been de-magnified	The print job continues and the warning is logged and reported to the user.
		Image Size is larger than Image Box Size – The Image has been cropped to fit	The print job continues and the warning is logged and reported to the user.
	B60A	Image Size or combined Print Image Size is larger than Image Box Size – The Image or combined Print Image has been decimated to fit	The print job continues and the warning is logged and reported to the user.
Failure	C602	Unable to create Print Job SOP Instance – Print Queue is full	The print job is marked as failed and the reason is logged and reported to the user.
	C603	Image Size is larger than Image Box Size	The print job is marked as failed and the reason is logged and reported to the user.
	C613	Combined Print Image Size is larger than Image Box Size	The print job is marked as failed and the reason is logged and reported to the user.

N-DELETE DIMSE does not create any Data Set Attributes.

The behavior on successful and unsuccessful transfer is given in the table below.

Table 52: DICOM Command Response Status Handling Behavior for Basic Film Box N-DELETE

Service Status	Error Code	Further Meaning	Behavior
Success	0000	Film Session successfully created	The SCP has completed the operation successfully
*		<> 0000	On any other status then success, the job remains in the queue manager, with status failed

## 4.2.2.3.1.5. SOP Specific Conformance Basic Grayscale Image Box SOP Class

The Printer process conforms to the Basic Grayscale Image Box Sop Class. The following DIMSE service element is supported:

N-SET

The following table lists the supported attributes for the N-SET DIMSE

Table 53: Basic Grayscale Image Box SOP Class - N-SET-RQ - Pixel Presentation Module

Attribute Name	Tag	VR	Value	Presence of Value	Source
Image Position	2020,0010	US	1	ALWAYS	AUTO
Basic Grayscale Image Sequence	2020,0110	SQ		ALWAYS	AUTO
>Samples per Pixel	0028,0002	US	1/3	ALWAYS	AUTO
>Photometric Interpretation	0028,0004	CS	MONOCHROME2/ RGB	ALWAYS	AUTO
>Rows	0028,0010	US		ALWAYS	AUTO
>Columns	0028,0011	US		ALWAYS	AUTO
>Pixel Aspect Ratio	0028,0034	IS		ALWAYS	AUTO
>Bits Allocated	0028,0100	US	8, 16	ALWAYS	AUTO
>Bits Stored	0028,0101	US		ALWAYS	AUTO
>High Bit	0028,0102	US		ALWAYS	AUTO
>Pixel Representation	0028,0103	US	0	ALWAYS	AUTO
>Pixel Data	7FE0,0010	OB/ OW		ALWAYS	AUTO

The behavior on successful and unsuccessful transfer is given in the table below.

Table 54: DICOM Command Response Status Handling Behavior for Basic Grayscale Image Box N-SET

Service Status	Error Code	Further Meaning	Behavior
Success	0000	Image successfully stored in Image Box	The print job continues.
Warning	B604	Image Size is larger than Image Box Size – The Image has been de-magnified	The print job continues and the warning is logged and reported to the user.
	B605	Requested Min Density or Max Density outside of Printer's operating Range	The print job continues and the warning is logged and reported to the user.
	B609	Image Size is larger than Image Box Size – The Image has been cropped to fit	The print job continues and the warning is logged and reported to the user.
	B60A	Image Size or combined Print Image Size is larger than Image Box Size – The Image or combined Print Image has been decimated to fit	The print job continues and the warning is logged and reported to the user.
Error	C603	Image Size is larger than Image Box Size	The print job is marked as failed and the reason is logged and reported to the user
	C605	Insufficient Memory in Printer to store the Image	The print job is marked as failed and the reason is logged and reported to the user
	C613	Combined Print Image Size is larger than Image Box Size	The print job is marked as failed and the reason is logged and reported to the user

## 4.2.2.3.1.6. SOP Specific Conformance Basic Color Image Box SOP Class

The Printer process conforms to the Basic Grayscale Image Box Sop Class. The following DIMSE service element is supported:

## N-SET

The following table lists the supported attributes for the N-SET DIMSE

Table 55: Basic Color Image Box SOP Class - N-SET-RQ - Pixel Presentation Module

Attribute Name	Tag	VR	Value	Presence of Value	Source
Image Position	2020,0010	US	1	ALWAYS	AUTO
Polarity	2020,0020	CS	Printer configuration	ALWAYS	AUTO
Basic Color Image Sequence	2020,0111	SQ		ALWAYS	AUTO
>Samples per Pixel	0028,0002	US	3	ALWAYS	AUTO
>Photometric Interpretation	0028,0004	CS	RGB	ALWAYS	AUTO
>Planar Configuration	0028,0006	US	0,1	ALWAYS	AUTO
>Rows	0028,0010	US		ALWAYS	AUTO
>Columns	0028,0011	US		ALWAYS	AUTO
>Pixel Aspect Ratio	0028,0034	IS		ALWAYS	AUTO
>Bits Allocated	0028,0100	US	8	ALWAYS	AUTO
>Bits Stored	0028,0101	US	8	ALWAYS	AUTO
>High Bit	0028,0102	US	7	ALWAYS	AUTO
>Pixel Representation	0028,0103	US	0	ALWAYS	AUTO
>Pixel Data	7FE0,0010	OW		ALWAYS	AUTO

The behavior on successful and unsuccessful transfer is given in the Table 56

Table 56: DICOM Command Response Status Handling Behavior for Basic Color Image Box N-SET

Service Status	Furth er Meani ng	Error Code	Behavior
Success	0000	Image successfully stored in Image Box	The print job continues.
Warning	B604	Image Size is larger than Image Box Size – The Image has been de-magnified	The print job continues and the warning is logged and reported to the user.
	B605	Requested Min Density or Max Density outside of Printer's operating Range	The print job continues and the warning is logged and reported to the user.
	B609	Image Size is larger than Image Box Size – The Image has been cropped to fit	The print job continues and the warning is logged and reported to the user.
	B60A	Image Size or combined Print Image Size is larger than Image Box Size – The Image or combined Print Image has been decimated to fit	The print job continues and the warning is logged and reported to the user.
Error	C603	Image Size is larger than Image Box Size	The print job is marked as failed and the reason is logged and reported to the user.
	C605	Insufficient Memory in Printer to store the Image	The print job is marked as failed and the reason is logged and reported to the user.
	C613	Combined Print Image Size is larger than Image Box Size	The print job is marked as failed and the reason is logged and reported to the user.

## 4.2.2.4. Association Acceptance Policy

Print-Manager never accepts an association.

## 4.3. Network Interfaces

## 4.3.1. Physical Network Interface

The Workspace application provides DICOM V3.0 TCP/IP Network Communication Support as defined in Part 8 of [DICOM].

Extended Brilliance Workspace inherits its TCP/IP stack from Windows XP (i.e. the operating system platform).

Extended Brilliance Workspace supports a single network interface: Ethernet ISO.8802-3.

With standard supported physical medium include:

- IEEE 802.3 10BASE-TX
- IEEE 802.3 100BASE-TX (Fast Ethernet)
- IEEE 802.3 1000BASE-X (Fiber Optic Gigabit Ethernet).

## 4.3.2. Additional Protocols

Additional protocols such as used for network management are listed here.

## 4.4. Configuration

The Extended Brilliance Workspace system is configured by means of a configuration program. This program is accessible at start-up of the Extended Brilliance Workspace system. It is password protected and intended to be used by the administrator onsite or Philips Customer Support Engineers only.

## 4.4.1. AE Title/Presentation Address Mapping

This mapping (including IP and port numbers) is defined during the system Networking Procedure.

Configurable are the parameters:

- Calling AE Titles
- Called AE Titles
- Maximum PDU size
- Manufacturer
- Model
- Version
- Association timeout
- ARTIM timer
- Large Archive Force Filter when querying this device
- Archived Mark studies as Archived when copying them to this device
- Supported Move/Query levels
- Disable explicit transfer syntaxes to be proposed at the association negotiation
- Enable generation of DICOM overlays ("burn-in" instead)

#### 4.4.1.1. Local AE Titles

The local AE title mapping and configuration shall be specified. The default AE titles are based on the system host name defined by the service engineer as part of the system configuration. The following table shall be used:

**Table 57: AE Title Configuration Table** 

Application Entity	Default AE Title	Default TCP/IP Port
DICOM-Manager	<hostname> <hostname><localfolder></localfolder></hostname></hostname>	104
Print-Manager	<hostname></hostname>	

## 4.4.1.2. Remote AE Title/Presentation Address Mapping

Remote AE Title, IP-Address and Port-number are freely configurable.

## 4.4.2. Parameters

The specification of important operational parameters, their default value and range (if configurable) is specified here.

**Table 58: Configuration Parameters table** 

Parameter	Configurable	Default Value
General Parameters		
Release Timeout	Yes	30 seconds
Port-Number	Yes	104
Maximum PDU size the AE can receive	Yes	16352
Maximum PDU size the AE can send	Yes	16352
Transfer Syntax support, ILE, ELE There is a configuration option to turn off Explicit VR support	Yes	ILE, ELE
Storage / Retrieve Timeout	Yes	5 Minutes
Artim timeout	Yes	5 Minutes
Max association number	Yes	50

Printers are configurable by a selection of the default printer types. Every printer type has a fixed configuration, but can be extended with new ones. The default printer settings are defined in the printer configuration file.

## 5. MEDIA INTERCHANGE

## 5.1. Implementation Model

AE Provides Standard Conformance to the DICOM Media Storage Service and File Format (PS 3.10) and the Media Storage Application Profiles (PS 3.11)

## 5.1.1. Application Data Flow Diagram

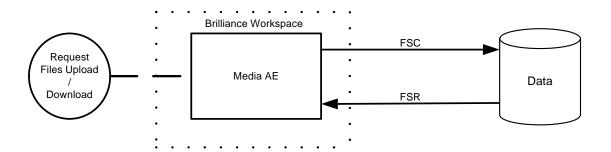


Figure 15: Media Interchange Application Data Flow Diagram

The Media AE will act as a FSR when reading the directory of the medium. The Media AE will act as a FSC when writing the selected images in a patient folder onto the CD-R medium.

#### 5.1.2. Functional Definitions of AE's

The Media AE includes the following service class.

#### Media Storage Service Class

The Media AE can perform the Media Storage service as SCU, with capabilities for RWA Display Directory (as FSR), RWA Write Images (as FSC), and RWA Read Images (as FSR). The Extended Brilliance Workspace can create and read CD-R and read CD.

## 5.1.3. Sequencing of Real World Activities

A Real World Activity of the Media AE is:

The user selects a set of object to write these to the CD. Then the CD will be created with the selected objects. Once the CD has been created, the user can read this CD on the Extended Brilliance Workspace or for transport to another device for reading.

Another Real World Activity of the Media AE is:

A CD from another system or previously created can be read by the Extended Brilliance Workspace. But the Extended Brilliance Workspace cannot append to this created CD.

## 5.1.4. File Meta Information for Implementation Class and Version

Table 59: DICOM Implementation Class and Version for Media AE

Implementation Class UID	1.2.46.670589.33.1.1
Implementation Version Name	BRCONN_3.0

## 5.2. AE Specifications

### 5.2.1. Media AE - Specification

The supported Application Profiles, their Roles and the Service Class options, all defined in DICOM terminology, are listed in the following table.

Table 60: AE Related Application Profiles, Real-World Activities, and Roles

Supported Application Profile	Real-World Activity	Roles	SC Option
CT/MR studies on CD-R	Write Images	FSC	Interchange
	Read Images	FSR	Interchange
STD-GEN-CD	Write Images	FSC	Interchange
	Read Images	FSR	Interchange

#### 5.2.1.1. File Meta Information for the Media AE

The Application Entity title is registered into the DICOM File Meta Information header and is supported by the CD-writer (CD write option) acting as a FSC.

#### 5.2.1.2. Real-World Activities

The SOP instances provided by the RWA are written to the CD-R media and a corresponding DICOMDIR is created.

## 5.2.1.2.1. Display Directory

When a database open action is initiated on the CD-R then the Media AE acts as an FSR using the interchange option to read the DICOMDIR of the CD or CD-R media.

This will result in an overview of the patients, studies, series and images on the Extended Brilliance Workspace screen.

#### 5.2.1.2.1.1. Media Storage Application Profile

As depicted in Table 60, the Media AE supports the RWA Display Directory for the Application Profile.

The mandatory DICOMDIR keys are required for the correct display of directory information. The display is structured according the DICOM Composite Information Model: Patient, Study, Series, and Image.

#### 5.2.1.2.2. Write Images

When an image transfer to CD-R is initiated then the Media AE acts as an FSC using the interchange option to export SOP Instances from the local database to a CD-R medium.

## 5.2.1.2.2.1. Media Storage Application Profile

As depicted in Table 60, the Media AE supports the RWA Write Images for the Application Profile.

The DICOMDIR file will be extended when new images are written. In case some attributes are not present in an image but are specified as mandatory in the DICOMDIR definition in DICOM Media, a generated value will be filled in.

#### Implementation remarks and restrictions

When writing the DICOMDIR records, key values are generated when no value of the corresponding attribute is supplied, according to the following tables.

Table 61: Generated Keys

Key	Tag	Generated Value
Study Keys	_	
Study Date	(0008,0020)	
Study Time	(0008,0030)	
Series Keys		
Series Number	(0020,0011)	1
Image Keys		
Instance Number	(0020,0013)	1

The data selected to write to the media must fit on the currently inserted media. If it does not fit, an error is generated and it is up to the operator to re-select a smaller amount of data to be written to the media. The system will not request additional media or write across multiple media.

## 5.2.1.3. DICOMDIR keys

Table 62: Supported attributes in the DICOMDIR

Dicom Tag	Description
0002,0000	Group 0002 Length
0002,0001	File Meta Information Version
0002,0002	UI Media Storage Sop Class UID
0002,0003	UI Media Storage Sop Instance UID
0002,0010	UI Transfer Syntax UID
0002,0012	UI Implementation Class UID
0002,0013	Implementation Version Name
0002,0016	Source Application Entity Title
	File Set and Directory Information
0004,1130	File Set ID
0004,1200	First Directory Record Offset
0004,1202	Last Directory Record Offset
0004,1212	File Set Consistency Flag
0004,1220	Directory Record Sequence
	Patient level
0004,1400	Offset Of The Next Dir Record
0004,1410	Record In Use Flag

Dicom Tag	Description	
0004,1420	Offset Of Ref Lower Level Dir Ent	
0004,1430	Directory Record Type	
0010,0010	Patient's Name	
0010,0020	Patient ID	
	Study level	
0004,1400	Offset Of The Next Dir Record	
0004,1410	Record In Use Flag	
0004,1420	Offset Of Ref Lower Level Dir Ent	
0004,1430	Directory Record Type	
0008,0005	Specific Character Set	
0008,0020	Study Date	
0008,0030	Study Time	
0008,0050	Accession Number	
0008,0054	Retrieve AE Title	
0008,0061	Modalities in Study	
0008,0090	Referring Physician's Name	
0010,0030	Patient's Birth Date	
0010,0040	Patient's Sex	
0040,A120	DateTime	
0008,1030	Study Description	
0020,000D	Study Instance UID	
0020,0010	Study ID	
0020,1206	Number Of Study Related Series	
0020,1208	Number Of Study Related Images	
,	Series level	
0004,1400	Offset Of The Next Dir Record	
0004,1410	Record In Use Flag	
0004,1420	Offset Of Ref Lower Level Dir Ent	
0004,1430	Directory Record Type	
0008,0060	Modality	
0008,0070	Manufacturer	
0020,000E	Series Instance UID	
0020,0011	Series Number	
0020,1209	Number of Series Related Instances	
,	Image level	
0004,1400	Offset Of The Next Dir Record	
0004,1410	Record In Use Flag	
0004,1420	Offset Of Ref Lower Level Dir Ent	
0004,1430	Directory Record Type	
0004,1500	Referenced File ID	
0004,1510	Referenced Sop Class UID In File	
0004,1511	Ref Sop Instance UID In File	
0004,1512	Referenced Transfer Syntax UID in FILE	
0008,0008	Image Type	
0018,0010	Contrast/Bolus Agent	
0008,0016	SOP Class UID	
0008,0018	SOP Instance UID	
0008,0023	Content Date	
0008,0033	Content Time	
0018,0050	Slice Thickness	
0018,0060	KVP	
0020,0013	Instance Number	
0020,0032	Image Position (Patient)	
0020,0037	Image Orientation (Patient)	
0020,0052	Frame of Reference UID	
,		

Dicom Tag	Description
0028,0002	Samples per Pixels
0028,0004	Photometric Interpretation
0028,0010	Rows
0028,0011	Columns
0028,0030	Pixel Spacing
0028,0100	Bits Allocated

## 5.2.1.3.1. Read Images

When an image transfer from CD or CD-R is initiated then the Media AE acts as an FSR using the interchange option to import SOP Instances from the CD or CD-R medium.

## 5.2.1.3.1.1. Media Storage Application Profile

As depicted in Table 60, the Media AE supports the RWA Read Images for the Application Profile.

The mandatory attributes of the DICOM images are required for the correct storage of the images in the Extended Brilliance Workspace internal image database. Optional attributes and Retired/Private attributes are stored too – if present; this is equivalent with the level 2 (Full) conformance for the Storage service class in the Network support;

## 5.3. Augmented and Private Application Profiles

This section is used for the description of augmented and private Application Profiles.

## 5.3.1. Augmented Application Profiles

None.

## 5.3.2. Private Application Profiles

None.

## 5.4. Media Configuration

Any configuration issues may be found in the Networking Section 4.4 Configuration.

# 6. SUPPORT OF CHARACTER SETS

Any support for character sets beyond the default character repertoire in Network and Media services shall be described here.

**Table 63, Supported DICOM Character Sets** 

Character Set Description	Defined Term	ESC Sequence	ISO Registration Number	Code Element	Character Set
Single-byte Character	Sets without Code I	Extensions			
Default repertoire	-	-	ISO-IR 6	G0	ISO 646
Latin alphabet No. 1	ISO_IR 100	-	ISO-IR 6	G0	ISO 646
		-	ISO-IR 100	G1	Supplementary set of ISO 8859

# 7. SECURITY

# 7.1. Security Profiles

None supported.

# 7.2. Association Level Security

None supported

# 7.3. Application Level Security

None supported

## 8. ANNEXES

## 8.1. IOD Contents

#### 8.1.1. Created SOP Instances

#### 8.1.1.1. General Rules

This section specifies the IODs created by the Extended Brilliance Workspace.

Abbreviations used for the IOD tables are,

COPY the module is copied from the source images the module is always present (created) CONDITIONAL the module exists under specified condition

The Extended Brilliance Workspace reflects the fact that the IOD created by the workstation are always based on some source images after the viewing/processing applied and the modified images are saved. Most of the attributes or even the whole modules (Patient, General Study, etc.) are just copied from the source images. The base of the copied attribute is the DICOM Standard.

The following table lists the modules that are always copied from the source images when the created SOP Class IOD is the same as the source SOP Class IOD,

Table 64, Modules Copied to the Derived IODs Table

Information Entity	Module Name	Reference	Presence of Module
Patient	Patient Module		COPY
	Clinical Trial Subject Module		COPY
Study	General Study Module		COPY
·	Patient Study Module		COPY
	Clinical Trial Study Module		COPY
Series	General Series Module		ALWAYS CREATED
	Clinical Trial Series Module		COPY
Frame of Reference	Frame of Reference Module		COPY
Equipment	General Equipment Module		COPY

## 8.1.1.2. SC Image IOD Modules

Table 65, SC Image IOD Modules Table

Information Entity	Module Name	Presence of Module
Patient	Patient Module	COPY
Study	General Study Module	COPY
	Patient Study Module	COPY
Series	General Series Module	ALWAYS
Equipment	General Equipment Module	COPY

Information Entity	Module Name	Presence of Module
	SC Equipment Module	ALWAYS
Image	General Image Module	ALWAYS
	Image Pixel Module	ALWAYS
	SC Image Module	ALWAYS
	Overlay Plane	CONDITIONAL - if present in the displayed image
	Modality LUT	CONDITIONAL – if Bits Stored > 8
	VOI LUT Module	CONDITIONAL – if Bits Stored > 8
	SOP Common Module	ALWAYS

## 8.1.1.3. Key Object Selection Document IOD Modules

**Table 66, Key Object Selection Document IOD Modules Table** 

Information Entity	Module Name	Reference	Presence of Module
Patient	Patient Module		COPY
Study	General Study Module		COPY
	Patient Study Module		COPY
Series	Key Object Document Series Module		ALWAYS
Equipment	General Equipment Module		COPY
Document	Key Object Document		ALWAYS
	SR Document Content		ALWAYS
	SOP Common Module		ALWAYS

## 8.1.1.4. Encapsulated PDF IOD Modules

**Table 67, Encapsulated PDF IOD Modules Table** 

Information Entity	Module Name	Reference	Presence of Module
Patient	Patient Module		COPY
	Specimen Identification		COPY
Study	General Study Module		COPY
	Patient Study Module		COPY
Series	Encapsulated Document Series		ALWAYS
Equipment	General Equipment Module		COPY
	SC Equipment Module		ALWAYS
Image	Encapsulated Document		ALWAYS
	SOP Common Module		ALWAYS

## 8.1.2. Usage of Attributes from Received IOD's

The following attributes must be present in the received IOD to be accepted,

#### For all IODs,

- SOP Class UID (0008,0016)
- Study Instance UID (0020,000D)
- Series Instance UID (0020,000E)

## For Image IODs,

- Pixel Data (7FE0,0010) size is not 0
- Rows (0028,0010)
- Columns (0028,0011)
- Bits Allocated (0028,0100)

## 8.1.3. Attribute Mapping

Not Applicable

## 8.1.4. Coerced/Modified fields

In the received IODs, the following attributes may be modified under certain conditions.

**Table 68, Modified Attributes** 

Attribute	Tag	When Modified
Patient name	0010,0010	if empty will be set to "Unknown"
Patient Id	0010,0020	if empty will be set to "Unknown"
Rows	0028,0010	fixed if rows* coloums doesnt match pixel data size
Sop Instance UID	0008,0018	generate new if missing

## 8.2. Data Dictionary of Private Attributes

Not Applicable.

# 8.3. Coded Terminology and Templates

Extended Brilliance Workspace used the following Content groups and Templates.

**Table 141, Content groups** 

Content groups Name	Content ID
Patient Orientation	CID 19
Patient Orientation Modifier	CID 20
Patient Gantry Relationship	CID 21
PET Radionuclide	CID 4020
PET Radiopharmaceuticals	
Route of Administration	CID 11
Nuclear Medicine Projections	CID 26
NM Procedural State Values	CID 3101

**Table 141, Used Templates** 

Template	Name Template ID
NM Acquisition Context	TID 3470

# 8.4. Grayscale Image Consistency

Not applicable.

# 8.5. Standard Extended/Specialized/Private SOPs

No Specialized or Private SOP Classes are supported.

## 8.6. Private Transfer Syntaxes

No Private Transfer Syntaxes are supported